Copyright © International Labour Organization and United Nations Country Team in Myanmar 2015

First published 2015

Publications of the International Labour Office enjoy copyright under Protocol 2 of the Universal Copyright Convention. Nevertheless, short excerpts from them may be reproduced without authorization, on condition that the source is indicated. For rights of reproduction or translation, application should be made to ILO Publications (Rights and Licensing), International Labour Office, CH-1211 Geneva 22, Switzerland, or by email: rights@ilo.org. The International Labour Office welcomes such applications.

Libraries, institutions and other users registered with a reproduction rights organization may make copies in accordance with the licences issued to them for this purpose. Visit www.ifrro.org to find the reproduction rights organization in your country.

Social protection assessment based national dialogue : Towards a nationally defined social protection floor in Myanmar / Lou Tessier ; International Labour Office ; ILO Liaison Office for Myanmar. - Yangon: ILO, 2015

ISBN: 9789221296034 (web pdf)

International Labour Office; ILO Liaison Office for Myanmar

social protection / social security / social security administration / social security policy / Myanmar

02.03.1

ILO Cataloguing in Publication Data

The designations employed in International Labour Office and United Nations Country Team in Myanmar publications, which are in conformity with United Nations practice, and the presentation of material therein do not imply the expression of any opinion whatsoever on the part of the International Labour Office or the United Nations Country Team in Myanmar concerning the legal status of any country, area or territory or of its authorities, or concerning the delimitation of its frontiers.

The responsibility for opinions expressed in studies and other contributions rests solely with their authors, and publication does not constitute an endorsement by the International Labour Office or the United Nations Country Team in Myanmar of the opinions expressed in them.

Reference to names of firms and commercial products and processes does not imply their endorsement by the International Labour Office or the United Nations Country Team in Myanmar and any failure to mention a particular firm, commercial product or process is not a sign of disapproval.

ILO publications and electronic products can be obtained through major booksellers or ILO local offices in many countries, or direct from ILO Publications, International Labour Office, CH-1211 Geneva 22, Switzerland or ILO Regional Office Asia Pacific, United Nations Building, 11th Floor, RajdamnernNok Avenue, Bangkok 10200, Thailand or email to BANGKOK@ilo.org. Catalogues or lists of new publications are available free of charge from the above address, or by email: pubvente@ilo.org.

Visit our website: www.ilo.org/publns.

Printed in Myanmar

Social protection assessment based national dialogue: Towards a nationally defined social protection floor in Myanmar

Description of existing social security and social protection schemes for each of the four social protection floor guarantees, identification of policy gaps and implementation issues, recommendations, rapid costing exercise to estimate the cost of completing the social protection floor

Lou Tessier (ILO) produced the report, with the support of Felice Bakker (ILO), on behalf of the social protection assessment-based national dialogue participating agencies, which included the sector working group on social protection under the Nay Pyi Taw accord, the social protection Technical Support Group and a number of civil society organizations (social partners and NGOs).

In addition to the author, Thein Than Htay (ILO) supported the assessment process and the finalization of the Myanmar version of this report.

Yangon, 24 September 2014

Acknowledgement by the Ministry of Social Welfare, Relief and Resettlement

Agga Maha Thiri Thudhamma Theingi Dr. Myat Myat Ohn Khin Union Minister

Ministry of Social Welfare, Relief and Resettlement

At the conference on **Social Protection: Call to Action**, in June 2012, President U Thein Sein called for the adoption of an inclusive national social protection system, based on the needs of each and every single group of people at different level of socio-economic conditions, including children, women, the vulnerable ones, the elderly, and people with disabilities. The President also guided to form the high-level national Social Protection Working Committee to coordinate social protection activities. The Union Minister for Ministry of Social Welfare, Relief and Resettlement has chaired the Social Protection Working Committee. In order to assist the committee, Technical Support Group on social protection was established and it is co-chaired by the Ministry of Social Welfare, Relief and Resettlement, and UNICEF.

In this framework, a number of activities that have supported the formulation of national strategic plan on social protection were conducted by the Technical Support Group in 2014, including social protection Assessment Based National Dialogue. I express my gratitude for the concerned Ministries, UN Agencies, INGOs, NGOs, representatives of employees and employers, civil society organizations and research groups which have actively participated in the process with all their might and main. The assessment report will be useful for the Government of Myanmar and the United Nations Country Team since it has provided a description of existing social protection schemes and programmes as well as identified policy recommendations for the achievement of a rights-based social protection floor in Myanmar. Some of the new policy options should be integrated into the Myanmar social protection landscape with a view to progressively build the inclusive social protection system.

The endeavours of every individual who has contributed in developing this Assessment Based National Dialogue Report are fully acknowledged and honoured.

hysty Dibl

Agga Maha Thiri Thudhamma Theingi Dr. Myat Myat Ohn Khin

Foreword

In January 2012, His Excellency President U Thein Sein stated at the National Social Protection Forum in Nay Pyi Taw that "we can collectively build a Myanmar society where equality and harmony flourish by reinforcing social protection amidst the rapid reforms." In January 2013, the Nay Pyi Taw Accord Conference established a Social Protection Sector Working Group (SPWG) to coordinate the efforts of the government, development partners, and non-governmental organizations in preparing a national social protection strategy.

Accordingly, the United Nations Country Team (UNCT) identified social protection as a priority within its 2012-2015 Strategic Framework. It was guided by the concept of Social Protection Floors (SPFs), which was adopted by the United Nations Chief Executive Board in 2009 and by the International Labour Conference at its 101st Session in June 2012. Social Protection Floors should comprise a set of social security guarantees that aim to ensure that all in need have access to essential health care and basic income security and other services defined at the national level (such as education, social welfare, nutrition, and other goods and services). The provisions of the Constitution of Myanmar on the rights to health and education for all, as well as the Social Security Law, 2012, are efforts in the spirit of the SPF.

In January 2014, the SPWG led by the Ministry of Social Welfare, Relief and Resettlement on the government side and UNICEF on the Development Partner' side, with active contributions from ILO, WHO, UNDP, WFP, UNAIDS, IOM and UNFPA as well as the World Bank, endorsed a plan of activities for completing Myanmar's first national social protection strategic plan, and established a Technical Support Group (TSG) to support the strategy preparation. Led by the ILO, the social protection Assessment Based National Dialogue (ABND) process outlined in this document was an important input to the development of the national social protection strategic plan and benefitted from inputs of the UN agencies members of the SPWG.

The ABND process drew on the SPF framework and included bilateral consultations, stakeholder workshops, and technical seminars. While the Government of Myanmar has worked to extend the coverage of some social protection programmes, a number of policy gaps and implementation issues were identified, and specific policy recommendations were formulated to make progress towards a SPF. The ABND process aimed to formulate recommendations with due consideration to international standards and good practices, as well as international conventions ratified by Myanmar.

The fiscal costs of new or scaled-up programmes and policy options were estimated during the ABND process using, in part, Government budget projections as produced by IMF. These projections can be easily revised as the Government finalizes the policies and programmes to be supported and the associated implementation arrangements. A TSG social protection policy workshop in October 2014 drew on the ABND findings to develop a shared vision and overall strategy for social protection, and the first draft of the Strategy was subsequently completed for Government review and further consultation as required towards endorsement.

We hope that the results of the ABND exercise, and particularly the policy recommendations presented in this report, will provide useful guidance in the extension of social protection and in the development of a national social protection strategy for all in Myanmar, and that some of these recommendations will be translated into action. We are confident that the participatory approach that was adopted throughout the exercise contributed to raise awareness among line ministries, civil society organizations, workers' and employers' representatives, and development partners on the

SPF concept, its relevance for Myanmar, and the importance of a coordinated and holistic approach to social protection development.

1

Renata Lok-Dessallien UN Resident/Humanitarian Coordinator in Myanmar

Bertrand Bainvel, UNICEF Representative Chair of Social Protection Working Group in Myanmar

Steve Marshall, Liaison Officer ILO Liaison Office for Myanmar

Note by the author

The author gratefully acknowledges support received from all those involved in the process of the assessment based national dialogue exercise in Myanmar. In particular, ministries and organizations members of the social protection Technical Support Group (TSG) created in August 2014 (Ministry of Social Welfare, Relief and Resettlement (MoSWRR), Ministry of Labour, Employment and Social Security (MoLES), Ministry of Health (MoH), Ministry of Education (MoE), Ministry of Finance (MoF), Ministry of Fisheries, Livestock and Rural Development (MoFLRD), Myanmar Women's Affairs Federation, Myanmar Maternal and Child Welfare Association (MMCWA), Children and Women Development Association, Myanmar Red Cross Society, Myanmar Development Research Institute (MDRI), UNICEF, ILO, WFP, WHO, UNDP, the World Bank, HelpAge International); as well as other relevant ministries and organizations involved in social policy development: ministries (Ministry of Home Affairs, General Administration Department and Ministry of National Planning and Economic Development (MoNPED), FERD, President's Office), workers' representatives (AFFM, FTUM, MTUF, UTA), employers' representatives (UMFCCI) and other development partners (particularly Action Aid, ADB, Care, FES Myanmar, IOM, JICA, LIFT/UNOPS, Oxfam, Save the Children, SPPRG, UNAIDS, UNFPA, World Vision). The author would like to thank the social protection TSG co-chaired by the MoSWRR and UNICEF for their active participation to this exercise and their inputs and comments to the draft report.

The author values the constant support throughout the process of Steve Marshall and Piyamal Pichaiwongse, ILO Liaison Officer and Deputy Liaison Officer respectively, as well as Isabel Ortiz and Valerie Schmitt, respectively Director and Chief of Policy, ILO Social Protection Department. This also extends to Dr Zaw Oo, Economic Advisor to the President's Office and Executive Director of MDRI.

More specifically, the author would like to thank individuals for their technical inputs, support and feedback: Dr Ko Ko Naing, Head of Office, and the team of the Department of Social Welfare, MoSWRR, U Yu Lwin Aung, Former Director General, Social Security Board, MoLES, Dr San San Aye, Former Director, Department of Health Planning, MoH, U Win Aung, Former Director General, Pension Department, MoFR, U Ko Lay Win, Director, Department of Educational planning and training, MoE, U Zarni Minn, Deputy Director, Department of Rural Development, MoFLRD. The author would like to thank all the persons who co-facilitated the exercise: Kyaw Linn Htin (MoSWRR), Mi Win Thidar (MDRI), Andrea Smurra (International Growth Centre), Felice Bakker, Thein Than Htay, Ni Hlei Cuai, Khin Hnin May and Thet Hnin Aye (ILO), Puja Dutta, Mariana Infante and Khin Aye Yee (World Bank), Inge Stokkel and Swe Swe Win (WFP), Krittayawan Tina Boonto and Aye Aye Nwe (UNAIDS), Sangay Wangmo (WHO), Cristina Roccella and Nandar Aung (UNICEF), Konstantin Barwaldt and Kaung Myat Soe (FES Myanmar), Mathew Tasker (Save the Children) as well as Capucinne Loo, Dharmapriya Wesumperuma, Tin Mar Lwin and Aye Myat Phyu (HelpAge International). Special thanks to Michael Cichon, President of the International Council of Social Welfare, for his technical inputs on the present report and RAP costing tool.

The author, however, is solely responsible for the content and any opinions expressed in this paper.

This exercise benefitted from the financial support of the Governments of Japan, Korea and Luxemburg as well as the FES Myanmar.

Myanmar, 24 September 2014

Table of Contents

ACK	NOWLEDGEMENT BY THE MINISTRY OF SOCIAL WELFARE, RELIEF AND RESETTLEMENT	II				
FOR	FOREWORD IV					
ΝΟΤ	E BY THE AUTHOR	VI				
TABI	LE OF CONTENTS	VII				
LIST	OF TABLES	VIII				
LIST	OF FIGURES	IX				
EXEC	CUTIVE SUMMARY	X				
MET	HODOLOGICAL NOTE	XIV				
ABB	REVIATIONS	XV				
1.	INTRODUCTION	1				
2.	CONTEXT	2				
A.	THE NATIONAL CONTEXT	2				
в.						
3.	ASSESSMENT BASED NATIONAL DIALOGUE IN MYANMAR: OBJECTIVES, METHODOLOGY, PROCE	SS14				
A.	Objectives	14				
в.	GENERIC METHODOLOGY AND PROCESS	14				
c.	PROCESS FOLLOWED IN MYANMAR	16				
4.	STEP 1: DEVELOPMENT OF THE ASSESSMENT MATRIX (EXISTING PROVISIONS, POLICY GAPS,					
IMPI	LEMENTATION ISSUES, RECOMMENDATIONS)					
Α.						
В.						
С.						
D.	Elderly					
5.	STEP 2: COSTING METHODOLOGY, DESCRIPTION OF THE POLICY OPTIONS ("SCENARIOS") TO CO SPF, AND COST PROJECTIONS					
THE						
Α.						
в.						
С.						
D.						
Ε.						
F.						
G.						
6.	ESTIMATED FISCAL EFFECTS AND TENTATIVE FISCAL SPACE CONSIDERATIONS					
7.	THE WAY AHEAD	108				
BIBL	BIBLIOGRAPHY					
APPI	APPENDIX - SOCIAL PROTECTION FLOOR (SPF) ASSESSMENT MATRIX SUMMARY					

List of tables

Table 1. Typology and list of recommendations of the ABND Exercise	. xiii
Table 2. List of schemes for government employees	
Table 3. List of schemes for workers in public and private formal enterprises	4
Table 4. List of schemes for the informal economy population	6
Table 5. List of schemes for children	
Table 6. Recap of the legal framework	
Table 7. Recap of relevant global instruments	
Table 8. Scope of the assessment based national dialogue	
Table 9. Steps of the assessment based national dialogue in Myanmar	
Table 10. The assessment on the ILO's knowledge-sharing platform on the extension of so	
security – www.social-protection.org	
Table 11. Infrastructure under the Ministry of Health in 2011-12	
Table 12. Recap of the coverage for health	
Table 13. Indicators on health in 2012	
Table 14. Recommendations on health	
Table 15. Infrastructure under the Ministry of Education in 2011-12.	
Table 16. Infrastructure under the Ministry of Social Welfare, Relief and Resettlement in 2009-10.	
Table 17. Coverage for children in 2013-14.	
Table 18. Recommendations on children	
Table 19. Infrastructure under the Ministry of Social Welfare, Relief and Resettlement in 2009-10.	48
Table 20. Recap of the coverage for the working age group in 2013-14	
Table 21. Recommendations on the working age group	
Table 22. Recap of the coverage for the elderly in 2013-14	
Table 23. Recommendations on the elderly	
Table 24: Poverty headcount rate disaggregated by age group	
Table 25. Results of the costing – health system strengthening (health scenario 1)	
Table 26. Results of the costing – social health protection mechanism (health scenarios 3-5)	
Table 27. Results of the costing – health programmes for special vulnerable groups (health scena	
6-8)	
Table 28. Results of the costing - early childhood (child scenarios 1 and 2)	
Table 29. Results of the costing - support to families with children (child scenarios 3-7)	
Table 30. Results of the costing - disability benefit for children (child scenario 8)	
Table 31. Results of the costing - public employment programmes (working age scenarios 1-6)	
Table 32. Results of the costing - maternity benefit (working age scenarios 7 and 8)	
Table 33. Results of the costing - disability allowance (working age scenarios 9 and 11)	
Table 34. Results of the costing – old-age social pension (old-age scenarios 1-6)	
Table 35. Results of the costing - benefits for disabled and dependent elderly (old-age scenarios)	-
Table 36. Proposed low, medium, and high packages	
Table 37. Presence of ministries or social protection institutions	
Table 37. Presence of ministries of social protection institutions	
year period financed through government budget	
Table 39.The structure and variance of Government revenue low income countries	
Table 35. The structure and variance of Government revenue low income countries	TUD

List of figures

Figure 1. RAP Model Structure
Figure 2. The process of the assessment based national dialogue in Myanmar
Figure 3. Structure of the assessment matrix
Figure 4. Special vulnerable groups
Figure 5. Cost projections of the health scenarios implemented over a 10-year period (percentage of
GDP)
Figure 6. Cost projections of the health scenarios implemented over a 10-year period (percentage of
government expenditures)
Figure 7. Cost projections of the child scenarios implemented over a 10-year period (percentage of GDP)
Figure 8. Cost projections of the child scenarios implemented over a 10-year period (percentage of
government expenditures)
Figure 9. Cost projections of the active age scenarios implemented over a 10-year period
(percentage of GDP)
Figure 10. Cost projections of the active age scenarios implemented over a 10-year period
(percentage of government expenditures)
Figure 11. Cost projections of the old-age scenarios implemented over a 10-year period (percentage
of GDP)
Figure 12. Cost projections of the old-age scenarios implemented over a 10-year period (percentage
of government expenditures)
Figure 13. Cost estimates for the low, medium, and high packages implemented over a 10-year
period (percentage of GDP)93
Figure 14. Poverty rates according to the number of children in the household
Figure 15. Simulated impact of selected benefits on poverty rates
Figure 16. Towards higher levels of social protection96
Figure 17. Towards a staircase approach97
Figure 18. Delivery of social protection benefits through a single entry point
Figure 19. Social protection and sustainable peace building100
Figure 20. Fiscal balance under status quo, low, medium, and high packages implemented over a 10-
year period financed through government budget (percentage of GDP)
Figure 21. Fiscal balance under low package implemented over a 10-year period financed through
government budget (percentage of GDP)102
Figure 22. Fiscal balance under medium package implemented over a 10-year period financed
through government budget (percentage of GDP)103
Figure 23. Fiscal balance under high package implemented over a 10-year period financed through
government budget (percentage of GDP)103
Figure 24. Structure of government revenues, million kyats, 2011-2016 (projected)
Figure 25. Government revenues as a percentage of GDP in the ASEAN, including tax revenues, 2012
Figure 26. Social ministries and pension spending, 2012-2013107

Executive summary

The social protection floor is composed of entitlements to transfers and services that enable and empower all members of a society to access a nationally defined set of goods and services at all times.

The social protection floor aims at a situation where: 1) all residents have access to affordable essential health care, including maternity care; 2) all children receive basic income security providing access to nutrition, education, care, and any other necessary goods and services; 3) all persons in active age who are unable to earn sufficient income, in particular in cases of sickness, unemployment, maternity, and disability, receive basic income security; and 4) all residents in old age receive basic income security either through pensions or in-kind transfers.

The social protection floor framework is used to describe existing social protection programmes, identify policy gaps and implementation issues, and draw recommendations for the further design and implementation of social protection provisions in order to guarantee at least the social protection floor to the entire population.

The costs of the proposed social protection provisions are then estimated and projected over a tenyear period using the ILO's Rapid Assessment Protocol (RAP). This costing exercise can serve as a basis for discussions on the fiscal space and government budget reallocations, and in turn help prioritize between possible social protection policy options.

From October 2013 to September 2014, the ILO, as a member of the Technical Support Group (TSG) on social protection (co-chaired by the United Nations Children's Fund (UNICEF) and the Ministry of Social Welfare, Relief and Resettlement (MoSWRR)), engaged line ministries, the United Nations (UN) country team, social partners, civil society organizations, research institutions, and other relevant stakeholders to assess the social protection situation in Myanmar, identify policy gaps and implementation issues, and draw appropriate policy recommendations for the achievement of a comprehensive social protection floor in Myanmar.

This policy dialogue, called the assessment based national dialogue (ABND) exercise, consisted of the following steps:

STEP 1 – Development of the assessment matrix

The assessment matrix lists and describes the existing social protection schemes along the life cycle, identifies policy gaps and implementation issues, and provides policy recommendations to further design and implement social protection provisions with a view to close the social protection floor gaps.

STEP 2 – Costing using the ILO costing tool called the Rapid Assessment Protocol (RAP)

The recommendations for specific social protection provisions that need to be introduced or further expanded formulated in STEP 1 were translated into "costable" scenarios. The costs of these provisions were calculated and projected over the 2014-24 period in terms of percentage of gross domestic product (GDP) and government expenditures. The projected costs were then added to government budget projections in order to provide preliminary indications of the affordability of the proposed social protection provisions.

STEP 3 – Finalization and endorsement

This step entailed sharing the results of the costing exercise and discussing the next steps (e.g. identification of possible measures to increase the fiscal space for social protection) with all

stakeholders in the framework of workshops and meetings, notably with the newly created Social Protection Technical Support Group. The final report was shared with the Government of the Union of Myanmar.

The assessment based national dialogue exercise provides three types of recommendations:

TYPE 1 – Additional or extended SPF provisions to build a social protection floor in Myanmar and guarantee income security across the life cycle:

- Once supply-side readiness is achieved through the progressive increase of government spending on health, ensure that out-of-pocket (OOP) expenditures on health are kept at a minimum and the population not covered by the Social Security Medical Care Scheme enjoys financial protection in case of sickness.
- Extend the Social Security Medical Care Scheme (extend coverage to beneficiaries' families and extended coverage for government employees).
- Put in place a nutrition-sensitive social protection scheme to prevent malnutrition in the first 1,000 days of the new-born.
- Provide social protection mechanisms to support families with children and reduce school dropouts, including through the reinforcement of existing mechanisms (i.e. school stipends).
- Put in place a social protection scheme for children with disabilities.
- Develop social protection mechanisms against seasonal under-employment for the rural informal population. Create linkages with vocational training opportunities.
- Extend maternity protection to all pregnant women.
- Create a social protection scheme for adults with permanent disabilities who cannot earn a sufficient income.
- Create a social pension for people who do not currently enjoy a pension.
- Address the special needs of elderly dependent persons, including the need for long-term care.

The cost of these additional benefits was estimated to range between 2.24 and 7.2 per cent of GDP by 2024.

TYPE 2 – Structural reforms of the social security system that will require in-depth feasibility studies:

- Strengthen the Health System in order to ensure supply-side readiness.
- Ensure coordination among interventions directed at children (i.e. child protection, nutrition, fight against child labour, reintegration of child soldiers, among others).
- Apply the same social protection schemes to the whole formal sector (government employees and formal private sector workers).
- Move towards a unified and enforced labour legislation.
- Include social protection in the legislative framework for overseas migrants.
- Create a coordination mechanism and portability of benefits across the different pension schemes.
- Establish a sustainable coordination and monitoring mechanism at central, state, and regional levels.

• Improve the delivery of social protection schemes through the establishment of a single entry point for the identification, registration, and benefit delivery to beneficiaries, especially in hard-to-reach areas with limited administrative presence.

TYPE 3 – Improved operations of existing schemes:

- Develop a detailed package for the Social Security Medical Care Scheme and extend access to more health-care facilities.
- Ensure that free primary education is enforced.
- Enforce all social security schemes mentioned under the Social Security Law, 2012.
- Extend provisions for access to vocational training.
- Review the level of workmen's compensation in cases of work injury.
- Revise the new voluntary social security scheme to ensure financial access to informal economy workers.
- Raise awareness on workers' rights to social security.
- Ensure current pension schemes are indexed on inflation and wages.

We hope that the policy recommendations entailed in this document will be further explored by the Government of Myanmar and will lead to policy reforms.



	TYPE 1 – Additional or extended SPF provisions	TYPE 2 – Structural reforms	TYPE 3 – Improved operations
Health	Reduce OOP through financial protection	Strengthen the Health System	Develop a detailed package for the Social Security Medical Care Scheme
	Scale-up the HIV/AIDS treatment and counselling programme		Care scheme
Children	Introduce a maternity and new- born nutrition-sensitive social protection scheme	Ensure coordination among interventions directed at children	Ensure that free primary education is enforced
	Ensure that families with children are provided with support, including through the reinforcement of existing mechanisms (i.e. school stipends)		
	Pay special attention to children with disabilities		
Working Age	Develop social protection mechanisms against seasonal under-employment	Apply the same social protection schemes to the whole formal sector	Enforce all social security schemes mentioned under the Social Security Law, 2012
	Extend maternity protection Create a social protection scheme for adults with permanent disabilities	Move towards a unified and enforced labour	Extend provisions for access to vocational training
		legislation. Include social protection in the legislative framework for overseas migrants	Review the benefit levels of workmen's compensation in case of work injury
			Revise the new voluntary social security scheme to ensure financial access to informal economy workers
			Raise awareness on workers' rights to social security
Elderly	Create a social pension	Create a coordination	Ensure current pension schemes
	Address the special needs of elderly dependent persons	mechanism and portability of benefits across the different pension schemes	are indexed on inflation and wages
Cross- cutting	Establish a sustainable coordinati regional levels.	on and monitoring mecha	anism at the central, state, and
	Improve the delivery of social prot point for the identification, registra	ition, and benefit delivery t	

to-reach areas with limited administrative presence.

Table 1. Typology and list of recommendations of the ABND Exercise

Methodological note

The assessment based national dialogue's main function is to trigger a national dialogue on social protection with all key stakeholders in the country-the Government, social partners, civil society organizations, academia, and the UN country team. Its primary objective is to identify priority areas for government intervention in the field of social protection and support informed decision-making towards the future development of the national social protection floor.

The assessment, which is the first step of the exercise, includes an inventory of existing schemes and identifies some design gaps and implementation issues for each scheme. The analysis, however, is cursory and cannot replace a comprehensive study of the management and the governance of these schemes.

The assessment led to three types of recommendations. For the first type—additional SPF provisions to complete the social protection floor in Myanmar—we were able to calculate and project the costs of the proposed additional provisions. For the second and the third types—structural reforms and improved operations—additional in-depth feasibility studies are needed to provide solid recommendations to the Government. These studies are meant to be part of subsequent policy and technical support activities by the ILO and other UN agencies.

The costing part, which is the second step of the exercise, uses the Rapid Assessment Protocol (RAP). The RAP follows a logical analytical sequence and allows for: 1) flexibility in the design of benefits, 2) adaptable projections depending on the data available, and 3) estimates of future costs of cash transfer elements. However, the results of the costing exercise remain simplistic and do not replace in-depth feasibility and actuarial studies.

In the case of Myanmar, the ABND exercise was also used as a key input for the formulation of a national social protection strategy.

Abbreviations

ABND	Assessment based national dialogue
ACT	Artemisinin based combination therapy
ADB	Asian Development Bank
AFFM	Agriculture and Farmer Federation of Myanmar
AIDS	Acquired immunodeficiency syndrome
ANC	Antenatal care
ART	Anti-retroviral treatment
ARV	Anti-retroviral drug
ASEAN	Association of Southeast Asian Nations
CBO	Community-based organization
CEDAW	Convention on the Elimination of Discrimination Against Women
CRC	Convention on the Rights of the Child
CSO	Civil society organization
DPT	Diphtheria-pertussis-tetanus
ECCD	Early Childhood Care and Development
FAO	Food and Agriculture Organization of the United Nations
FERD	Foreign Economic Relations Department
FTUM	Federation of Trade Unions Myanmar
GAVI	Global Alliance for Vaccines and Immunizations
G20	Group of Twenty
GDF	Global Drug Fund
GDP	Gross domestic product
HIb	Haemophilus influenzae type B
HIV	Human immunodeficiency virus
HSS	Health system strengthening
IDA	Iron deficiency anaemia
IDD	lodine deficiency disorders
IHLCS-II	Integrated Household Living Conditions Survey
ILO	International Labour Organization
IMF	International Monetary Fund
INGO	International non-governmental organization
IOM	International Organization for Migration

JICA	Japan International Cooperation Agency
LIFT/UNOPS	Livelihoods and Food Security Trust Fund/ United Nations Office for Project Services
MDRI	Myanmar Development Research Institute
MMCWA	Myanmar Maternal and Child Welfare Association
MoE	Ministry of Education
MoFLRD	Ministry of Fisheries, Livestock and Rural Development
MoF	Ministry of Finance
МоН	Ministry of Health
MoLES	Ministry of Labour, Employment and Social Security
MoNPED	Ministry of National Planning and Economic Development
MoSWRR	Ministry of Social Welfare, Relief and Resettlement
MTUF	Myanmar Trade Union Federation
NGO	Non-governmental organization
OHCHR	Office of the High Commissioner for Human Rights
OOP	out-of-pocket
OPSHG	Older People's Self-Help Group
PEM	Protein energy malnutrition
PMTCT	Prevention of mother-to-child transmission
RAP	Rapid Assessment Protocol
RDT	Rapid Diagnostic Tests
SPF	Social protection floor
SPIAC-B	Social Protection Inter-agency Cooperation Board
SSB	Social Security Board
SSE	State-owned Economic Enterprise
ТВ	Tuberculosis
TB-HIV	Tuberculosis-HIV
TT	Tetanus toxoid
TVET	Technical Vocational Educational Training
UDHR	Universal Declaration of Human Rights
UHC	Universal Health Coverage
UMFCCI	Union of Myanmar Federation of Chambers of Commerce and Industry
UN	United Nations
UNAIDS	Joint United Nations Programme on HIV/AIDS
UNDAF	United Nations Development Assistance Framework

- UNDESA United Nations Department of Economic and Social Affairs
- UNDP United Nations Development Programme
- UNFPA United Nations Population Fund
- UNICEF United Nations Children's Fund
- VAD Vitamin A deficiency
- WFP World Food Programme
- WHO World Health Organization

1. Introduction

Since the adoption of the new Constitution of the Government of the Union of Myanmar in 2008 and the opening of its economy, Myanmar has experienced rapid economic growth (now reaching over 7 per cent annually (IMF, 2014)). In this context, the development of social protection mechanisms— called for by both the Government and an increasing number of civil society and workers' representatives—can play a central role in improving the lives of Myanmar's people towards greater social cohesion and sustainable peace building.

In his Presidential address at the National Social Protection Conference held in June 2012, President U Thein Sein called for an inclusive and comprehensive social protection system, providing access to health care and income security for all, which are the main objectives of the social protection floor. He also called for the establishment of a national high-level institution mandated to guide and coordinate a broad range of national social protection initiatives in conformity with national development priorities. The newly created National Social Protection Working Committee will bear that function. In January 2013, the Government of Myanmar presented its Framework for Economic and Social Reforms 2012-2015 at the Development Forum, embedding the extension of social protection into the reform process:

Myanmar needs a social protection system that is based on the needs of multiple economic groups, including women, children, vulnerable groups, the aged, and people with disabilities. To this end a high-level National Committee for the Coordination of Social Protection, led by the Ministry of Social Welfare, Relief and Resettlement and the Ministry of Labour, will be established. This committee will work towards rights-based, inclusive, and systemic policy development, with due attention given to alleviating poverty and addressing inequities, social exclusion, and emergencies.

The social protection floor framework promoted by the United Nations (UN) and the Group of Twenty (G20) Finance Ministers and Central Bank Governors is a relevant tool to describe social security, social protection, and poverty alleviation programmes in Myanmar, and to identify the necessary measures to establish a comprehensive, rights-based, and systemic social protection floor in Myanmar.

The recommended measures relate to the expansion of benefits and the provision of adequate protection against poverty for all, especially vulnerable groups, with a view to develop the social protection system as a whole in a coherent and coordinated manner.

Special attention was also given to those social protection measures that, beyond their protective and redistributive roles, will also provide practical answers to the challenges of building inclusive growth to avoid increased inequalities and the move towards an ageing society. In this context, synergies with other strategies (employment creation, skills development, and so on) may need to be explored.

2. Context

a. The national context

An increased priority to social protection

Myanmar is one of the biggest South-East Asian countries; however, it is also one of the poorest countries with an estimated GDP per capita of US\$ 868 in 2012-13 and a poverty rate of 26 per cent (Ministry of National Planning and Economic Development, 2011). Since launching its transformational reform process in 2011, the Government of Myanmar has brought about political, social, and economic changes in the country. As a result of these reform processes, Myanmar's economy grew at a rate of 7.5 per cent in the 2013-14 fiscal year (Asian Development Bank, 2014). The economy is only expected to grow in the coming years as a result of the expansion in gas and gem exports, as well as its increasing foreign investment (The World Bank, 2014).

Social protection in Myanmar is largely limited to the social security scheme for formal private sector workers (under the Social Security Act, 1954), the civil servant pension scheme (Civil Service Law, 2013), and a series of small-scale assistance programmes, including school stipends and school grants under the Ministry of Education and programmes targeted at specific vulnerable groups (i.e. people living with disabilities, youth, women, among others) under the Ministry of Social Welfare, Relief and Resettlement. Overall, social protection coverage is estimated to be limited in terms of both legal coverage and effective coverage.

Social protection in Myanmar has the potential to contribute to a number of national priorities and social needs across the life cycle, in particular (but not exclusively):

- Poverty and vulnerability reduction Poverty in Myanmar affected over 25 per cent of the population in 2010 and a significant number of households were affected by specific vulnerabilities (in particular underemployment, floating, lack of access to basic services, catastrophic health expenditures, among others)1.
- Disaster risk management and response Myanmar is a country prone to natural disasters.2 Social protection can help sustain the country's development efforts and withstand the impact of disasters through:
 - lowering the level of disaster risk through building disaster- and climate-proof infrastructure through public employment programmes;

¹ For more details, refer to:

- Ministry of National Planning and Economic Development with the support from Sida, UNICEF, and UNDP: Integrated Household Living Conditions Survey in Myanmar (2009-2010): Poverty Profile (Yangon, UNDP, 2011).
- The World Bank: *Myanmar Social Protection Assessment* (Social Protection and Labor Global Practice, East Asia and the Pacific Region, forthcoming).

² Coastal regions are exposed to cyclones and storm surges and major parts of the country are at risk from earthquakes and fires. Recurring flooding is common across the country and some parts of the country are exposed to landslides and drought (Ministry of Social Welfare, Relief and Resettlement, 2012).

- increasing people's resilience against disasters by providing long-term, regular, and predictable access to social protection programmes and access to inclusive insurance schemes; and
- accelerating disaster response by scaling up social transfer programmes with contingency funding.
- Formalization of employment As Myanmar experiences economic growth, it will need to progressively broaden its tax base and ensure that decent jobs are created, encompassing appropriate social security coverage.

The priority given to social protection by both the Framework for Economic and Social Development (FESD), 2012, and the presidential address of 2012 provides an opportunity for the effective extension of social protection in the country. Since then, the Government of Myanmar took concrete steps towards sector coordination on social protection through the nomination of a Social Protection Technical Support Group and a Social Protection Working Committee. These entities are in charge of formulating a national social protection strategy. Since the Government of Myanmar is about to formulate such a strategy, the review of existing programmes and the identification and formulation of key recommendations to close the coverage gaps provided by the ABND, with active participation of the Social Protection Technical Support Group, offer concrete options to build a comprehensive social protection system in the country.

Overview of existing schemes

The social protection system is principally composed of one contributory social protection programme and a number of scattered non-contributory programmes aimed at providing social assistance.

Most social protection programmes are funded by the general government budget or co-funded by donors. The social security scheme is a contributory scheme where contributions are paid by employers and workers in the formal economy.

This section briefly describes existing schemes for each target group—government employees (civil servants, military, and political personnel), private sector workers (private and public enterprises), informal economy population, and children—and identifies each scheme's corresponding legal framework (where applicable).

a) Government employees

There are 997,000 government employees composed of civil servants, political personnel, and military personnel.

Target group	Types of benefits	Responsible body	
Civil servants	Invalidity and work injury pension, survivor's pension, compensation pension, and old-age pension	• • • •	
Political personnel	Invalidity and work injury pension, survivor's pension, compensation pension, and old-age pension	Each responsible ministry	

Table 2. List of schemes for government employees

Military	personnel	and	Medical	care,	disabilit	y and	Ministry of Defence
their fami	lies		survivor's	pensior	n, and	old-age	
			pension				

Civil Servant, Military Personnel, and Political Personnel Pension Scheme

The pension is rooted in the Constitution of the Union of Myanmar, 2008, article 26b, Civil Service Law (chapter 12, section 7) and Rules, 2013, and Political Pension Law (amending the Political Pension Law, 09/94, 07/00 and 02/01) and Rules. Government employees are protected in case of invalidity and work injury, death, termination of employment, old age, and a survivor's pension. The first three benefits cover the active-age period and the last two benefits cover the old-age period.

The old-age pension is received when a worker reaches 55 years of age and 30 years of service for civil servants and reaches 60 years of age and four years of service for political personnel. In the case of death due to an employment-related injury or death after ten years of service, the government pension can be transferred to the beneficiary's children or relatives at three-quarters of the pension level. Benefits are financed by the general government budget and the target replacement rate is 50 per cent of the last monthly salary.

The civil servant pension scheme is under reform. The new system should progressively establish a contributory pension scheme fund for civil servants. A new formula is under consideration to reform the defined benefit system and the target replacement rate should gradually reach 60 per cent of the last monthly salary.

Medical care for military personnel and their families

Free medical care is provided in all Ministry of Defence medical facilities for all military personnel and their families.

Disability and survivor's benefits for military personnel and their families

Disabled soldiers and families of deceased soldiers will receive cash transfers. The rules corresponding to the Families of Disabled or Deceased Soldier Supporting Act, 2012, are currently under review by the Parliament.

b) Workers in public and private formal enterprises

Target group	Types of benefits	Responsible body	
-	Medical care, sickness, maternity, paternity, work injury, and funeral grant		

Table 3. List of schemes for workers in public and private formal enterprises

Social security schemes

The Social Security Board (SSB) was created in 1956 after the adoption of the Social Security Act, 1954. The SSB is in charge of the design and management of the social security schemes. The SSB has 77 township offices covering 110 townships (i.e. one-third of the existing townships). It is present in all states and regions with the exception of Chin State. In 2012, the Government of the Union of Myanmar adopted the new Social Security Law, 2012, which extends the social security system in the following ways:

- covers additional branches of social security (family benefit, old-age pensions, disability and survivor's pensions, unemployment insurance, and housing benefits);
- increases benefit levels of existing cash benefits under the Social Security Act, 1954, (sickness, maternity, funeral and work injury);
- opens the possibility for contracting with medical facilities outside of the Social Security Board-owned facilities under the new medical care scheme; and
- possible progressive extension of mandatory registration to smaller enterprises (current threshold is five workers) and voluntary registration for sectors not covered by mandatory registration (informal workers and rural workers).

Compulsory registration to the Social Security Board applies to:

- companies with five workers or more, excluding the following: government personnel, international organization employees, seasonal workers in farming and fishing, non-profit organization employees, and domestic workers; and
- all company workers, including unpaid apprentices, permanent employees, and temporary staff, with the exclusion of dependent family members of the employer.

Voluntary registration applies to:

- companies with fewer than five workers;
- students; and
- independent workers and farmers.³

Six types of benefits are currently operating: medical care, funeral grant, sickness cash benefit, maternity cash benefit, paternity cash benefit, and work injury. For the first five benefits, the employer and worker pay equal contributions (two per cent of the worker's wages if less than 60 years of age and 2.5 per cent if greater than 60 years of age) into the "Health and Social Care Fund". For the work injury benefit, the employer contributes one per cent of the worker's wage into the "Employment Injury Fund".

In accordance with the new Social Security Law, 2012, there are six planned provisions: family benefit, disability benefit, superannuation benefit (old-age pension), survivor's benefit, unemployment insurance, and a housing fund. For the first, contributions are included in the "Health and Social Care Fund". For the following three benefits, the employer and employee pay equal contributions (three per cent) into a "disability benefit, superannuation benefit, and survivor's benefit fund" and equal contributions of one per cent of the worker's wage for unemployment insurance into the "unemployment benefit fund". The creation of a housing fund should facilitate access to housing at a subsidized rate and with subsidized loans.

c) Informal economy population

There is currently little reliable data available to estimate the size of the informal economy. By default, this report considers all the population not covered by schemes for the formal sector (government employees and formal private sector workers and their families) as the informal economy.

³ Voluntary registration is not open yet.

Only a few consolidated data for the following programmes are currently available.⁴ The available data suggests that about 1.3 per cent of the informal economy population receives some form of benefits.

Table 4. List	of schemes	for the	informal	economy	population
TUNIC HILIDU	or senences		ai	cconony	population

Target group	Types of benefits	Responsible body	
All Myanmar citizens	Free medicine, free emergency operations, free institutional delivery, maternal care, malaria control, tuberculosis treatment, and HIV/AIDS treatment in medical facilities run by Ministry of Health	Ministry of Health	
People with disabilities (children and adults)	Free training	Ministry of Social Welfare, Relief and Resettlement	
People living with leprosy	Free meals	Ministry of Social Welfare, Relief and Resettlement	
Workers in companies not covered by SSB	Compensation in case of work injury	Ministry of Labour, Employment and Social Security	
The elderly	Voluntary homes, Older People's Self-Help Groups, and Village Development Committees	-	

The Ministry of Health runs free programmes for all Myanmar citizens, mixing both supply-side and demand-side interventions. The programmes include Free Medicine Programme, Free Emergency Operation, Free Institutional Delivery, National Malaria Control Programme, National Tuberculosis Programme, among others.

The Ministry of Social Welfare, Relief and Resettlement provides many assistance mechanisms directed at special vulnerable groups, in particular to individuals with disabilities and the elderly. The programmes include Free Training Institutions for People with Disabilities (for adults and children), Welfare for People Living with Leprosy, Training centres for vulnerable youth and women, Voluntary Homes for the Elderly, Older People's Self-Help Groups, and Village Development Committees.⁵

The Social security schemes operated by the Social Security Board under the Ministry of Labour, Employment and Social Security, will introduce a voluntary contributory scheme for informal

⁴ This includes 67,000 registered HIV/AIDS patients, medical treatment from the Hospital Equity Fund for 2,072 beneficiaries, maternal care to 1,346 women, malaria treatment for 251,273 individuals (Ministry of Health, 2013), TB drug treatment for 143,164 individuals (Ministry of Health, 2013); training for 141 adults with disabilities (Ministry of Labour, Employment and Social Security, 2013); and free meals for 76 people living with leprosy.

⁵ The Older People's Self-Help Groups and Village Development Committees receive financial and technical support from Help Age International.

workers whereby both employer and worker contributions would need to be paid by the informal worker.

According to the Workmen's Compensation Act, 1923, Rules, 1924, and amendments to the Workmen's Compensation Act, 2005, workers in companies not covered by SSB receive financial compensation in case of occupational disease or work injury resulting in disability or death of the worker. The compensation is paid entirely by the employer and is paid in lump sum for permanent disability or death and monthly instalments for temporary disability.

The Rural Development Strategic Framework, 2014, was recently adopted and mentions a number of instruments to extend social protection programmes to the rural economy, including infrastructure and public employment programmes.

d) <u>Children</u>

There are currently 12,734,000 children (aged 0-14 years) in Myanmar.⁶ A total of 10,917 children attend early childhood development centres and day care centres, 1,420 orphans receive institutional care, 547 children with disabilities receive training, 5.2 million children receive support for compulsory primary education, and 11,022 children receive stipends. Approximately 41 per cent of children in Myanmar receive some sort of benefit.

Table 5. List of schemes for children

Target group	Types of benefits	Responsible body	
All primary school students	1,000 kyats per year per primary school student, as well as textbooks and exercise books	Ministry of Education	
Primary, middle, and high school students, with priority given to orphans or students from single- headed households	School stipends of 5,000 kyats per month for primary school students, 6,000 kyats per month for middle school students, and 8,000 kyats per month for high school students ⁷	Ministry of Education	
Low-income families with children, where a household member is working in a company with five or more workers affiliated with social security	Education allowance for primary school children	Social Security Board, Ministry of Labour, Employment and Social Security	
Free preschool and day care centres	Free day care	Ministry of Social Welfare, Relief and Resettlement	

⁶ Based on United Nations Department of Economic and Social Affairs (UNDESA) population projections, 2014.

⁷ Benefits are provided ten months per year.

All children	Nutritional immunizations	support	and	Ministry o	of He	alth	
Orphans	Institutional car	е		Ministry Relief and			Welfare, nt

The Basic Education Law is currently being drafted and is in its second stage of comments.⁸ Overall, programmes for children are scattered and not yet embedded within law. Even though primary basic education is free, there are many induced costs and opportunity costs to attending school. There are currently three programmes, two of which are operated by the Ministry of Education and one by the Ministry of Labour, Employment and Social Security, which provide incentives to families to keep children in school by reducing the opportunity costs of attendance and promoting retention.

The Ministry of Social Welfare, Relief and Resettlement provides free preschool and day care centres for children in Myanmar. The Early Childhood Care and Development (ECCD) Law was enacted on 6 February 2014 and the rules are currently being developed.

The Ministry of Health provides immunizations and nutritional support to pregnant mothers and newborns. The nutrients provided include iron tablets, vitamin B1 tablets, vitamin A capsules, among others. The immunizations provided include tuberculosis, diphtheria-pertussis-tetanus, tetanus toxoid, hepatitis B, among others. Both programmes are not yet embedded within law and receive financial support from external donors.

Table 6. Recap of the legal framework

Civil Servant, Military, and Political Personnel Pension Schemes - Constitution of the Union of Myanmar, 2008, article 26b; Civil Service Law (chapter 12, section 7) and Rules, 2013; and Political Pension Law (amending the Political Pension Law, 09/94, 07/00 and 02/01) and Rules		
Medical care for military • The programme is not yet embedded within law. personnel and their families		
Families of disabled andFamilies of Disabled or Deceased Soldiers Supporting Act, 2012.		
Workers of public and private formal enterprises		
 Social Security Scheme Social Security Act, 1954; Social Security Law and Rules, 2012 		
Employee Skill Development • Employment and Skill Development Law, 2013 Fund		
Informal economy workers		

⁸ September 2014.

Free Training Institutions for • People with Disabilities	"Developing Rights of Persons with Disabilities" Law is currently being drafted		
Welfare for People Living with • Leprosy	The programme is not yet embedded within law.		
Older People's Self-Help Groups; • Voluntary Homes for the Elderly; Village Development Committees.	The programmes are not yet embedded within law, but the Law for Older People is currently being drafted and may give ground to these three programmes		
Social Security Schemes •	Social Security Law and Rules, 2012		
Free Medicine Programme for • HIV/AIDS patients	Strategic Plan and Operational Plan on HIV and AIDS 2011- 2016 (NSP II)		
National Tuberculosis • Programme	The programme is not yet embedded within law.		
Rural economy •	Rural Development Strategic Framework, 2014		
Children			
Basic Education (support to • compulsory education and National School Stipends Programme)	The programmes are not yet embedded within law, but the Basic Education Law is currently being developed.		
Free preschool and day care • centres	The programme is not yet embedded within law. The rules to accompany the Early Childhood Care and Development (ECCD) Law are currently being developed and may give ground to this programme.		
Free national nutritional • programmes	The National Plan for Action for Food and Nutrition is currently being formulated.		
Expanded programme on • immunization	The programme is not yet embedded within law.		

b. The global and regional contexts

In April 2009, the High Level Committee on Programmes of the UN Chief Executives Board adopted the social protection floor as one of its joint initiatives to face the financial and economic crisis and accelerate recovery, with the ILO and the World Health Organization (WHO) as lead agencies. This initiative supports countries in planning and implementing sustainable social protection schemes and essential social services. As this objective transcends the mandate of any single body or agency, the initiative built a global coalition of UN agencies (Food and Agriculture Organization of the United Nations (FAO), Office of the High Commissioner for Human Rights (OHCHR), Joint United Nations Programme on HIV/AIDS (UNAIDS), United Nations Department of Economic and Social Affairs (UNDESA), United Nations Development Programme (UNDP), United Nations Educational, Scientific and Cultural Organization (UNESCO), United Nations Population Fund (UNFPA), UN-HABITAT, UN

Refugee Agency (UNHCR), UNICEF, United Nations Office on Drugs and Crime (UNODC), UN Regional Commissions, United Nations Relief and Works Agency for Palestine Refugees in the Near East (UNRWA), World Food Programme (WFP), and World Meteorological Organization (WMO)), the International Monetary Fund (IMF) and the World Bank, as well as development partners and NGOs.

At its 101st session (2012), the International Labour Conference, composed of tripartite representatives of 185 member States including Myanmar, adopted the Recommendation concerning national floors of social protection (Social Protection Floors Recommendation, 2012 (No. 202)) which reaffirms the role of social security as a human right and a social and economic necessity (International Labour Organization, 2012). The Recommendation provides guidance to member States in building social protection floors within progressively comprehensive social security systems and was adopted almost unanimously (453 votes in favour and one abstention) after fruitful and constructive debate among constituents. Recognizing the crucial role of social protection in social and economic development, and notably in combatting poverty, vulnerability, social exclusion, and realizing decent work for all, the Conference also adopted the Resolution concerning efforts to make social protection floors a national reality worldwide, which invites governments, employers, and workers to jointly give full effect to Recommendation No. 202 as soon as national circumstances permit (International Labour Organization, 2012b).

In order to encourage momentum after the 101st session of the International Labour Conference, Helen Clark, Chair of the United Nations Development Group, and Guy Ryder, Director-General of the ILO, urged the UN to help countries adopt social protection floors. They advocated for One-UN Social Protection Floor Operations and called upon UN Country Teams to consider specific steps to expanding social protection floors through several channels, including One-UN national social protection Teams working with various partners, building and/or strengthening social protection programmes based on national dialogue, giving policy advice on social protection needs and gaps including financing strategies, integrating social protection floors in national strategies and United Nations Development Assistance Frameworks (UNDAFs), and building up data and national statistical capacities.

The Social Protection Inter-agency Cooperation Board (SPIAC-B) is an inter-agency coordination mechanism to enhance global coordination and advocacy on social protection issues and coordinate international cooperation. The 5th Meeting held in Geneva in May 2014 included working sessions on One-UN SPF country operations and social protection inter-agency assessment tools.

Social protection floors are nationally defined sets of rights and transfers that enable and empower all members of a society to access a minimum of goods and services at all times. They can be composed of:

- essential services, which refers to geographical and financial access to services such as water and sanitation, adequate nutrition, health, education, and housing; and
- essential transfers, which refers to cash and in-kind transfers to the poor and the vulnerable to provide minimum income and health security.

By calling for both demand- and supply-side measures (transfers and services), the SPF takes a holistic approach to social protection. The SPF calls for access to a minimum set of goods and services for all age groups, but with particular attention to marginalized and vulnerable groups (such as ethnic minorities and people with disabilities). Once a social protection floor has been established, countries may then choose to progressively extend to their populations higher levels of social protection (e.g. by shifting from free primary education to free secondary and pre-primary education, or by increasing levels of benefits through a mix of non-contributory and contributory schemes.)

Social protection floors should comprise at least the following basic social security guarantees:

(a) access to a nationally defined set of goods and services, constituting essential health care, including maternity care, that meets the criteria of availability, accessibility, acceptability and quality;

(b) basic income security for children, at least at a nationally defined minimum level, providing access to nutrition, education, care and any other necessary goods and services;

(c) basic income security, at least at a nationally defined minimum level, for persons in active age who are unable to earn sufficient income, in particular in cases of sickness, unemployment, maternity and disability; and

(d) basic income security, at least at a nationally defined minimum level, for older persons. (ILO Recommendation, 2012 (No. 202))

Defining the components of the floor as guarantees creates the flexibility that makes the concept of a social protection floor compatible with all possible national social protection systems. The four guarantees set minimum performance or outcome standards with respect to the access, the scope, and the level of income security and health care in national social protection systems rather than prescribing a specific architecture of national social protection systems. While not all countries will be able to immediately put in place all components for the whole population, the SPF provides a framework to plan a progressive implementation that ensures a holistic vision of the social protection system and that exploits synergies and complementarities between different components.

The SPF also serves as a tool for gender empowerment. Globally, women are disproportionately represented amongst the poor and the vulnerable. They face many legal and social constraints that limit their access to the labour market, productive assets, and decent work with equal remuneration with male counterparts. Women tend to be confined to more casual, insecure, and hazardous forms of work and self-employment, particularly in the informal economy, with no or only limited access to social protection. The SPF, which aims at extending basic social protection to those who are currently excluded, has great potential to redress existing gender imbalances. In societies where women are expected to take on caring roles, social transfers are also found to be particularly important supports. An ILO working paper explored some of the linkages between gender inequality and social protection and found that when properly designed, SPFs have the potential to close coverage gaps affecting women, help them overcome the barriers to participation in the labour market in decent employment, and contribute to their empowerment (Tessier, et al., 2013).

While Asia and the Pacific have made considerable economic progress in the last two decades and have lifted millions out of poverty, not all have benefitted from these gains. Millions of people are still poor, deprived of basic rights, and vulnerable to increased risks due to global economic crises and climate change. This threatens to reverse hard-won human development gains of the past decade. Given this context, it is not surprising that social protection, which refers to a range of policy instruments for ensuring that the rights of all people to income security and access to a minimum level of social services are realized, is high on the policy agenda in the region.

The SPF is also a priority on the G20 agenda. In a preparatory meeting to the G20 Heads of State Summit, G20 Labour and Employment Ministers recommended in September 2011 to "strengthen social protection by establishing social protection floors adapted to each country".

At their 67th Session in May 2011, member States of the UN Economic and Social Commission for Asia and the Pacific passed a resolution on "Strengthening social protection systems in Asia and the Pacific". In September 2013, ASEAN member States adopted the Declaration on Strengthening Social

Protection. The Declaration is closely aligned with the guiding principles prescribed by the Social Security (Minimum Standards) Convention, 1952 (No. 102) and the Social Protection Floors Recommendation, 2012 (No. 202). The Declaration states that "the poor, at risk, persons with disabilities, older people, out-of-school youth, children, migrant workers, and other vulnerable groups, are entitled to have equitable access to social protection that is a basic human right and based on a rights-based/needs-based, life-cycle approach and covering essential services as needed". A regional action plan to put in place the declaration is currently being drafted and will include specific actions to be taken by ASEAN member States, including Myanmar.

The ASEAN Economic Community will become a reality in 2015, creating a single market and increased economic opportunities. This will have implications for the labour force and its mobility. In this context, the social protection systems of ASEAN countries will have a fundamental role to play in ensuring the fruits are shared and the community is resilient.



Table 7. Recap of relevant global instruments

Relevant instruments	Status for Myanmar	Regular reporting
Convention on the Elimination of Discrimination Against Women (CEDAW)	Ratified in 1997	Yes ⁹
Convention on the Rights of the Child (CRC)	Ratified in 1991	Yes ¹⁰
Convention on the Rights of Persons with Disabilities	Ratified in 2011	Yes ¹¹
Universal Declaration of Human Rights (UDHR), articles 22, 23, and 25	Myanmar is a member of the United Nations General Assembly	No
Social Protection Floors Recommendation, 2012 (No. 202)	Myanmar is a member of the International Labour Conference and voted for the adoption of the Recommendation in June 2012	Yes ¹²
Global Health and Foreign Policy resolution on the Universal Health Coverage (UHC), 2012 ASEAN Declaration on Strengthening Social Protection, 2013	Myanmar is a member of the United Nations General Assembly	No
Cha-am Hua Hin Declaration on the Roadmap for the ASEAN Community (2009- 2015)	Myanmar is a member of the ASEAN	No ¹³

⁹ Each state party to the Convention must submit to the Committee an initial comprehensive report on measures taken to implement the convention. The initial report must be submitted within one year after the Convention comes into force, followed by subsequent reports at least over four years or when is requested by the Committee.

¹⁰ Each state party to the Convention must submit to the Committee an initial comprehensive report on measures taken to implement the Convention. The initial report must be submitted within two years after the ratification of the Convention, followed by subsequent reports every five years thereafter or upon request from the Committee.

¹¹ Each state party to the Convention must submit to the Committee an initial comprehensive report on measures taken to implement the Convention. This initial report must be submitted within two years after the Convention comes into force, followed by subsequent reports at least every four years or whenever it is requested by the Committee.

¹² Each member State needs to report periodically on the efforts made to implement principles contained in ILO Recommendations.

¹³ The ASEAN is currently formulating an action plan to implement the Declaration which may lead to a reporting mechanism.

3. Assessment based national dialogue in Myanmar: Objectives, methodology, process

a. Objectives

The assessment based national dialogue exercise's main objectives are:

- to contribute to the national dialogue on social protection with all key stakeholders in the country, including the Government of Myanmar, social partners, civil society organizations, academia, and the UN country team, while raising awareness on the social protection floor concept and increasing capacities in policy formulation and planning;
- 2. to contribute to the Myanmar National Social Protection Strategy;
- 3. to identify priority areas for the Government's intervention in the field of social protection and the necessary measures for the establishment of a more comprehensive, rights-based, and systemic social protection floor;
- 4. to support informed decision-making towards the future development of a nationally defined social protection floor while ensuring that the proposed new schemes and benefits do not threaten the financial sustainability of the social protection system as a whole; and
- 5. to identify opportunities for partnership on social protection between the Government of Myanmar and development partners.

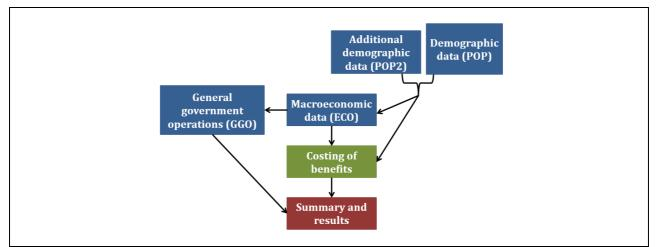
b. Generic methodology and process

The assessment describes existing social security schemes and social protection programmes, and identifies policy gaps and implementation issues for each of the four basic guarantees of the SPF mentioned above. This assessment helps to draw recommendations for the further design and implementation of social protection provisions to reach at least the social protection floor for all the population. The subsequent costing exercise estimates the cost of introducing these additional social protection provisions. The assessment based national dialogue (ABND) exercise consists of the following steps:

<u>STEP 1 – Development of the assessment matrix</u> - An assessment matrix containing an inventory of existing social security, social protection, and poverty alleviation programmes for each of the four SPF guarantees is developed. The matrix helps to identify policy gaps, implementation issues, and a number of recommendations for the design and implementation of further social protection provisions with the aim of guaranteeing at a minimum the SPF to all the population.

<u>STEP 2 – RAP Protocol</u> - The costs of the proposed social protection provisions are then estimated and projected over a ten-year period using the ILO's Rapid Assessment Protocol (RAP). This costing exercise can serve as a basis for discussions on available fiscal space, government budget reallocations, and the prioritization of different social protection policy options.

Figure 1. RAP Model Structure



<u>STEP 3 – Finalization</u> – The recommendations are shared with government representatives, workers and employers, and civil society organizations with a view to validate the assumptions and recommendations, as well as to prepare for the next steps, which may include feasibility studies for the design of new schemes, expansion of existing schemes, and establishment of coordination mechanisms.

Table 8. Scope of the assessment based national dialogue

The assessment tells us:			
What is the situation?	Descriptions of existing schemes, laws, and regulations for each SPF guarantee.		
How far are we from the full realization of the SPF?	A comparison of existing schemes with the SPF framework. Does the entire population have access to health care and income security? Are the benefits adequate?		
What should we do to complete the SPF?	Recommendations for new or the extension of existing social protection provisions.		
How much will it cost?	Cost calculations of the additional SPF provisions using the RAP protocol, cost estimates relative to GDP and government revenues and expenditures, and the incorporation of estimated costs into government budget projections, providing preliminary indications of the affordability of proposed social protection provisions.		
The assessment can be	followed by:		
How to finance the new SPF provisions?	Recommendations on how to finance the new provisions through reallocation of government expenditures, increases in the fiscal space, or other means.		
What will be the return on investment?	Analyse impact of the SPF provisions on the reduction of poverty and inequalities, employability and productivity, and economic growth. Also, study the comprehensive rate of return to investing in the SPF.		
How to advocate for the recommendations?	Develop social marketing and communication strategies to advocate for the recommendations among the general public, civil society organizations, workers and employers, and the Parliament and the Government (e.g. line ministries, Prime Minister's office, among others).		

c. Process followed in Myanmar

An inventory of social protection programmes in Myanmar was conducted by the World Bank from October 2013 to February 2014.¹⁴ It highlighted that the Government's social protection programmes are small and scattered and a number of social assistance programmes are run by NGOs on a temporary basis as part of emergency relief programmes. This inventory laid the foundation for the assessment matrix.

It was agreed that an assessment based national dialogue (ABND) would be conducted involving a wide range of stakeholders to assess the social protection situation, identify areas for government intervention to complete a national floor of social protection, and estimate the cost of the interventions. This process, aiming at informing the discussion on a national social protection strategy for Myanmar, was combined with: i) a Social Protection Assessment (SPA) conducted by the World Bank and WFP, which provided inputs to the various national dialogue workshops, and ii) a direct support to the strategy drafting process provided by UNICEF.

The table below summarizes the activities conducted under each of the three steps of the social protection assessment-based national dialogue process. The process started in October 2013 with the inventory of social protection programmes in Myanmar led by the World Bank.

STEP 1 – Develo	EP 1 – Development of the assessment matrix			
Desk review	sk review Based on a desk review and the social protection inventory led by the World Bank the ILO conducted a series of bilateral consultations from November 2013 January 2014 with the Social Security Board, Ministry of Labour, Employment a Social Security, UNICEF, WHO, WFP, ADB, and the World Bank.			
Bilateral consultations	Between March and June 2014, meetings were organized to take stock of existing social protection schemes and related laws and regulations for each of the four guarantees of the social protection floor. They were organized with:			
	 Ministry of Social Welfare, Relief and Resettlement: Department of Social Welfare; 			
	Ministry of Labour, Employment and Social Security: Social Security Board;			
	 Ministry of Health: Department of Health Planning; Occupational and Environmental Health Unit, Nutrition Center; and Department of Health; 			
	Ministry of Finance: Pensions Department; and			
	• Ministry of Education: Department of Educational Planning and Training.			
National dialogue No. 1	The preliminary assessment matrix was presented and reviewed at the first national dialogue on social protection on 23-25 March 2014. The dialogue was attended by representatives from line ministries (Ministry of Social Welfare, Relief and			

Table 9. Steps of the assessment based national dialogue in Myanmar

 ¹⁴ The World Bank: *Myanmar Social Protection Assessment*. Social Protection and Labor Global Practice. East Asia and the Pacific Region (forthcoming).
 ¹⁵ Ibid.

Resettlement (MoSWRR), Ministry of Labour, Employment and Social Security (MoLES), Ministry of Health (MoH), Ministry of Education (MoE), Ministry of Finance (MoF), Ministry of Fisheries, Livestock and Rural Development (MoFLRD), Ministry of Home Affairs, General Administration Department, Ministry of National Planning and Economic Development (MoNPED), and the Foreign Economic Relations Department (FERD)), social partners, civil society organizations, NGOs, INGOs, and relevant UN Country Team members. On the basis of a draft social protection assessment matrix integrating the social protection inventory developed by the World Bank, the dialogue provided a clear consensus on the picture of the social protection provisions in Myanmar and identified coverage gaps and implementation issues as well as recommendations to fill those gaps. Several concrete policy recommendations emerged from this meeting to further design and implement social protection provisions with a view to close the social protection floor gaps.

Finalization of Based on the inputs from the national dialogue, the assessment matrix and the legal framework analysis were further elaborated in order to finalize the social protection assessment matrix.

STEP 2 – Costing using the RAP protocol

National dialogue
 No.
 During the second national dialogue on social protection on 18-20 June 2014, the recommendations formulated in March were translated into concrete policy options with "costable" scenarios, i.e. specific social protection provisions that need to be introduced or further expanded to fill the coverage gaps.

This national dialogue workshop was also an opportunity for knowledge-sharing on existing programmes run by the Ministry of Finance, the Ministry of Health, the Ministry of Education, and the Ministry of Fisheries, Livestock and Rural Development. Each ministry representative presented their current programmes, their expected evolution, challenges met, and lessons learned. The first day allowed the participants to gain clarity on sector priorities and develop concrete policy scenarios accordingly.

Lastly, this national dialogue hosted a first discussion on lessons learned from the current delivery mechanisms and benefit design of cash transfers and public employment programmes in Myanmar. This discussion was based on the first results of the Social Protection Assessment led by the World Bank in collaboration with WFP.¹⁶

Costing The costing exercise was facilitated by the ILO and received inputs from other UN agencies, development partners, line ministries, and INGOs. The cost calculations and projections were completed for 2014-24 for the proposed provisions using the ILO costing tool called the Rapid Assessment Protocol (RAP).

FacilitatorA facilitator training was held on 25 August 2014 to introduce the national dialoguetrainingfacilitators (from various agencies) to the RAP model. This was done to enable a
smooth and effective third national dialogue in September, where participants, in
groups according to SPF guarantees, prioritized policy options.

STEP 3 – Finalization and endorsement

National dialogue No. 3	The policy options elaborated in June were presented and reviewed at the third national dialogue on social protection on 3-5 September 2014. The participants benefited from a training on the RAP model and three packages of social protection benefits along the life-cycle were formulated according to national priorities (low, medium, and high packages). The World Bank presented country experiences on poverty reduction linked to the introduction of social protection schemes. The fiscal space was projected for each of the formulated packages of social protection benefits, which led to a discussion on available fiscal space, government budget reallocation, and the prioritization of different social protection options. This discussion was complemented by the social budget analysis provided by UNICEE.
	discussion was complemented by the social budget analysis provided by UNICEF Myanmar.
Writing of the	The costing tool was further elaborated and the assessment report was produced in

- Writing of the
reportThe costing tool was further elaborated and the assessment report was produced in
September 2014. Before its launch, the report received inputs from the Social
Protection Technical Support Group as well as the UN country team (UNCT).
- Advocacy After the launch of the report, advocacy work should be continued to seek for the endorsement of some of the recommendations and their inclusion in the national social protection strategy.

Table 10. The assessment on the ILO's knowledge-sharing platform on the extension of social security – www.social-protection.org

- Myanmar: Social Protection Assessment-Based National Dialogue. Available at: myanmar.social-protection.org
- National Dialogue on the Social Protection Assessment Matrix for Myanmar, March 24-26 2014. Available at: http://www.socialprotection.org/gimi/gess/ShowWiki.action?wiki.wikiId=2410.
- 2nd National Dialogue on Social Protection, Policy Options and Scenarios, June 18-20 2014. Available at: http://www.socialprotection.org/gimi/gess/ShowWiki.action?wiki.wikiId=2434.
- 3rd National Dialogue on Social Protection, Evaluating the cost of social protection policy options. Available at: September 3-5 2014, http://www.social-protection.org/gimi/gess/ShowWiki.action?wiki.wikiId=2503.
- Myanmar country page. Available at: http://www.socialprotection.org/gimi/gess/ShowCountryProfile.do?cid=547.

The assessment process in Myanmar was based on:

• literature review of studies, reports, laws and regulations, and statistical reports;

- bilateral consultations, technical workshops, and a wide range of national consultations to share the results at each step, gather inputs, and seek feedback, as well as enhance a national dialogue among the Government, social partners, and civil society organizations; and
- enhancement of policy dialogue among the UN system, line ministries, and civil society organizations.

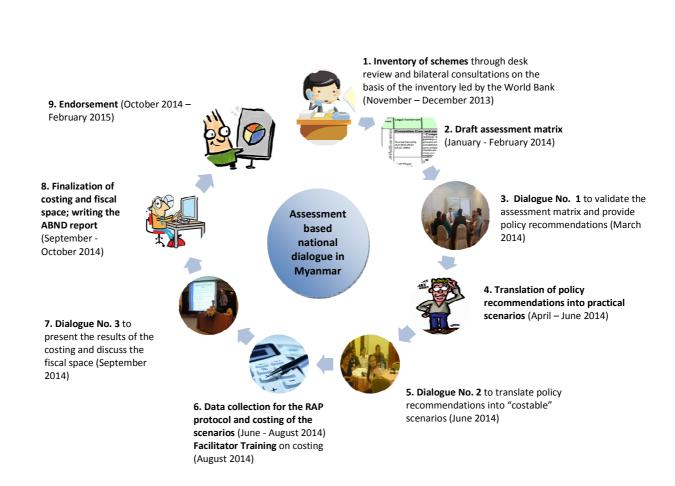


Figure 2. The process of the assessment based national dialogue in Myanmar

4. Step 1: Development of the assessment matrix (existing provisions, policy gaps, implementation issues, recommendations)

The assessment matrix is a tool to analyse to what extent existing and planned social protection provisions match the benchmarks set by the four guarantees of the social protection floor framework and to support the identification of policy priorities to complete such a floor. For each of the SPF guarantees, the matrix lists existing and planned social protection provisions, their legal and effective coverage, policy gaps, and implementation issues. It then identifies opportunities for improvement through recommendations.

Figure 3. Structure of the assessment matrix

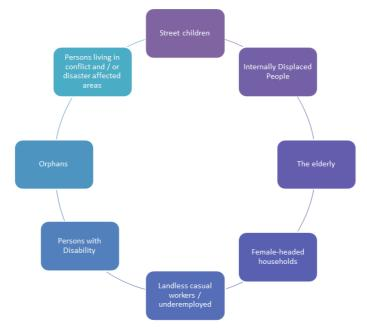
	Objectives	Existing provisions	Planned provisions	Policy gaps	Implement- ation issues	Recomm- endations
Health -]	LIden	۲ tifying	LIdentify	/ing policy	Priority
Children	Four SPF	in the	situation country	impler	os and nentation addressing	policy options, decided
Working age	guarantee	es			h would te the SPF	through national dialogue
Elderly -						

The final assessment matrix is accessible at social-protection.org:

http://www.social-protection.org/gimi/gess/ShowRessource.action?ressource.ressourceId=46717.

During the first national dialogue workshop, participants identified special vulnerable groups to be kept in mind when filling in the social protection assessment matrix and developing policy options for the extension of coverage.

Figure 4. Special vulnerable groups



Source: National Dialogue Workshop on the social protection assessment matrix, 24-26 March, 2014.

a. Health care

"all residents have access to a nationally defined set of essential health care services including maternity care that meets the criteria of availability, accessibility, acceptability and quality"



Existing provisions

Myanmar is at the beginning of a process that will structure health financing mechanisms in a coherent way. At the moment, two main financing mechanisms exist. One is the Social Security Medical Care Scheme, which only covers the formal private sector, a small proportion of the population. The second is the Ministry of Health, which runs a number of free health-care programmes not yet embedded within law.

Social Security Medical Care Scheme

Legal framework Target group	The scheme was established by the Social Security Act, 1954, and is embedded in the Social Security Law, 2012. The scheme covers organized private sector workers and some groups of civil servants, such as employees from the Ministry of Labour, Employment and Social Security, Ministry of Industry, Ministry of Rail Transportation, public enterprises, among others.
Benefit package	Under the law, the content of the benefit package is not detailed. In practice, the scheme provides a comprehensive benefit package. Worker benefits include outpatient care, in-patient care, medicine, laboratory tests, delivery, and transportation in case of referral outside urban areas, for a maximum period of 26 weeks.
Eligibility	Workers registered with the SSB and regularly pay contributions.
Selection of	Patients can only receive care and treatment in SSB facilities, comprising of three
providers	hospitals and approximately 95 clinics nationwide. Treatment can be received in other public facilities run by the Ministry of Health, but only upon referral.
Payment	If the worker attends another public facility upon referral by SSB, they will have to
mechanism	pay upfront for the services and receive reimbursement retrospectively.
Responsible authority	The SSB, Ministry of Labour, Employment and Social Security.
Financing	The scheme is funded on a bipartite basis (employers and workers) and contributions are paid to the "Health and Social Care Fund". If the worker is less than 60 years old at registration, workers and employers both contribute two per cent of the worker's wage. If the worker is 60 years old or older at registration, workers and employers both contribute 2.5 per cent of the worker's wage.
Expenditure	The total cost for the medical care benefit was 1251.71 million kyats (US\$ 1,290,422) in 2011. ¹⁷
Population covered	In January 2014, the scheme covered 710,000 workers. This accounts for approximately 1 per cent of the total population (Central Statistical Organization, 2012). ¹⁸

Free Care for the Military

 $^{^{17}}$ Currency conversions in this paper have been made at a rate of 970 kyat = 1 US\$, September 2014 conversion.

¹⁸ Based on UN DESA population projections, 2014.

Legal Framework	Information is not yet available.
Target group Benefit package	The programme covers all military personnel and their families. All medical services.
Selection of providers	Free care is provided by military hospitals nationwide.
Responsible authority	The Ministry of Defence.
Financing Expenditure Population covered	The scheme is financed by the general government budget. Consolidated data is not yet available. Consolidated data is not yet available.

Programmes run by the Ministry of Health

A policy framework for universal health coverage (UHC) and its various components are under development in the Ministry of Health. Coordination mechanisms across programmes and ministries are currently being strengthened and focus is on the supply side.

1. Free Medicine Programme

Legal Framework	The programme is not yet embedded within law.
Target group	The programme covers all patients at Ministry of Health facilities, with a focus on maternal and child health.
Benefit package	The benefit package consists of free medicine from the official essential drug list.
Selection of providers	Free medicine is provided by public health facilities (hospitals and health centres) managed by the Ministry of Health nationwide.
Responsible authority	The Ministry of Health.
Financing	The scheme is financed by the general government budget.
Expenditure	The total cost for the free medicine benefit was US\$ 144 million for fiscal year 2013, representing 31 per cent of the Ministry of Health's budget.
Population covered	Consolidated data is not yet available.

2. <u>Free Institutional Delivery</u>

Legal Framework	The programme is not yet embedded within law.
Target group	The programme provides free institutional delivery to women with five or fewer children.
Benefit package Selection of providers	The benefit package covers free delivery care—both simple and complicated deliveries—and necessary medicines. Women can attend public health facilities (hospitals and health centres) run by the Ministry of Health nationwide.

Payment mechanism Responsible authority	The service is free for the designated target group. However, patients need to pay out-of-pocket (OOP) if they use trade name drugs (third generation drugs). Ministry of Health.
Financing Expenditure	The scheme is financed by the general government budget. The total cost for the Maternal and Child Health budget, including both Free
	Institutional Delivery and Free Care to Children Under Five, was roughly US\$ 36 million for fiscal year 2013.
Population covered	Consolidated data is not yet available.

3. Free Care to Children under Five

Legal Framework	The programme is not yet embedded within law.
Target group Benefit package	The scheme covers all children under the age of five. The benefit package provides both in-patient and out-patient care.
Selection of providers	Public health facilities (hospitals and health centres) run by the Ministry of Health nationwide.
Payment mechanism Responsible authority	The service is free for the designated target group. However, patients need to pay OOP if they use trade name drugs (third generation drugs). Ministry of Health.
Financing Expenditure	The scheme is financed by the general government budget. The total cost for the Maternal and Child Health budget, including both Free Institutional Delivery and Free Care to Children Under Five, was roughly US\$ 36 million for fiscal year 2013.
Population	Consolidated data is not yet available.
covered	
4.	Free Emergency Operation
Legal Framework	The programme is not yet embedded within law.
Target group	The programme covers all patients requiring emergency care.
Benefit	Free emergency in-patient procedures.
package Selection of providers	Public health facilities run by the Ministry of Health nationwide.
Responsible authority	Ministry of Health.
Financing	The scheme is financed by the general government budget.
Expenditure	Consolidated data is not yet available.
Population covered	Consolidated data is not yet available.

5. Hospital Equity Fund

5.	<u>noopital 24aty rana</u>
Legal Framework	The programme is not yet embedded within law.
Target group Benefit package	The fund targets the poor, with a focus on pregnant women and newborns. The benefit package is relatively comprehensive. It covers 1) free medical treatment for the following interventions: emergency procedures (such as caesarean sections and other lifesaving procedures), management of complicated deliveries, lifesaving emergencies, and management of acute childhood illnesses; 2) reimbursement of the actual cost of roundtrip transport; and 3) daily allowance of 3,500 kyats for the patient and their attendants.
Selection of providers	Note: This programme is meant to be combined with Free Institutional Delivery and Free Care to Children Under Five in order to provide a rather comprehensive package of maternal and child health services. Public health facilities run by the Ministry of Health. The pilot started in 2013 and covered 20 townships in the first nine months. It has subsequently been expanded to 60 townships as of May 2014. The target is to reach 120 townships by the end of 2014.
Responsible	Ministry of Health.
authority	
Financing	The scheme is co-financed by the general government budget as well as the Global Alliance for Vaccines and Immunizations (GAVI) and Myanmar Maternal and Child Welfare Association (MMCWA).
Expenditure	The total cost was US\$ 149,843 for the first nine months of the scheme.
Population covered	A total of 2,072 beneficiaries in the first nine months, representing 0.004 per cent of the total population. ¹⁹
6.	(Hospital) Trust Fund
Legal Framework	The programme is not yet embedded within law.
Target group	The fund covers the poor who are unable to receive medical treatment otherwise.
Benefit package	The benefit package provides free in-patient procedures.
Selection of providers	Public health facilities run by the Ministry of Health nationwide.
Responsible authority	Ministry of Health.
Financing	When a new health facility is established, the government contributes 10,000 kyats per bed into a one-time fund and a hospital committee is created. The fund is placed in an account and the acquired interest is used to pay for

¹⁹ Based on UNDESA population projections, 2014.

	procedures for the poor and for facility maintenance. The hospital management committees have to maintain this fund through community donations or alternative donors.
Expenditure	Hospital trust funds are monitored at the hospital level and a report is regularly communicated to the Ministry of Health. At the moment, consolidated data is not available.
Population covered	Consolidated data is not yet available.
7.	Maternal and Child Health Voucher Pilot Scheme

Legal Framework	The programme is not yet embedded within law.
Target group	The fund covers poor pregnant women and newborns, especially those residing in hard-to-reach areas.
Benefit package	The scheme provides for maternity, prenatal, and postnatal care. This includes, four antenatal care (ANC) visits, delivery, postpartum care, transportation, food, and lodging.
Selection of providers	Public health facilities run by the Ministry of Health in one township.
Responsible authority	Ministry of Health.
Financing	The scheme is co-financed by the general government budget and by GAVI Alliance and benefits from technical assistance from the World Health Organization (WHO).
Expenditure	The total cost was estimated to be US\$ 100,000 for the first six months of the pilot (Teerawatthanon, et al., 2014).
Population covered	In the 2013 calendar year, the pilot scheme covered 1,346 women. This accounts for 0.015 per cent of the female population aged 15-45 years. ²⁰

8. <u>Free medicine programme for HIV/AIDS patients</u>

Policy framework	Myanmar National Strategic Plan and Operational Plan on HIV and AIDS 2011-2016 (NSP II). ²¹
Target group	The programme covers individuals living with HIV/AIDS eligible for antiretroviral (ARV) treatment.
Benefit package	The benefit package consists of medicine and health checks. The medicine includes ARVs, treatment for opportunistic infections, and prophylaxis for pregnant women. The health checks occur regularly upon medicine pick-up. Discussions with peer support groups and nutrition programmes run by

²⁰ Based on UN DESA population projections, 2014.

²¹ For more details regarding the legal framework on HIV, please refer to the "National HIV Legal Review Report", UNDP, UNAIDS, Pyoe Pin Programme, September 2014.

community-based organizations (CBO) and NGOs are also in place.

providers Payment mechanism	Public health facilities (hospitals and health centres) run by the Ministry of Health nationwide. The service is free for the designated target group.
Responsible	Ministry of Health.
authority Financing Expenditure	The scheme is financed by the Global Fund to fight AIDS, Tuberculosis and Malaria, and linked with NGO and CBO interventions. Total expenditure on HIV-related activities in 2013 was US\$ 45.6 million and actual expenditure on HIV care and treatment in 2013 was US\$ 22.2 million (Global AIDS Response Progress Report Myanmar National AIDS Programme,
Population covered	Reporting period: January 2012 – December 2013). In the 2013-14 fiscal year, there were 67,000 registered patients, which included patients receiving treatment in both public facilities under Ministry of Health and NGO-run facilities. This accounts for 54 per cent of individuals eligible for ARV treatment (UNAIDS, 2014).
9.	<u>Free National Nutritional Programmes: Protein Energy Malnutrition (PEM), Iodine</u> <u>deficiency disorders (IDD), Vitamin A deficiency (VAD), Iron deficiency anaemia (IDA),</u> <u>and Vitamin B1 deficiency.</u>
Policy framework	National Plan of Action for Food and Nutrition. ²²
Target group	The programme covers children under the age of five and pregnant and lactating women.
Benefit package	The benefit package provides essential vitamins for mothers and infants. This includes iron tablets, Vitamin B1 tablets during prenatal and postnatal periods, Vitamin A capsules, deworming treatment, and micronutrient sprinkles (Ministry of Health, 2013).
Selection of providers	The vitamins can be retrieved at public health facilities (hospitals and health centres) run by the Ministry of Health, school health services, and community health centres nationwide. The micronutrient sprinkles are only available in some townships at present.
Responsible	The National Nutrition Centre within the Ministry of Health.
authority Financing Expenditure	The scheme is financed by the general government budget. The total budget of the National Nutrition Centre was approximately US\$ 5 million for fiscal year 2013-14. This also includes reinforcement of internal capacities and awareness raising.
Population covered	Consolidated data is not yet available.

²² Draft version, April 2014.

10. Expanded Programme on Immunization
--

Legal Framework	The programme is not yet embedded within law.
Target group	The programme covers newborns and pregnant women (one vaccine for pregnant women).
Benefit package	The benefit package provides immunizations to newborns. This includes 1) tuberculosis (TB), 2) diphtheria-pertussis-tetanus (DPT), 3) tetanus toxoid (TT), 4) hepatitis B, 5) measles (2 doses), 6) polio, 7) haemophilus influenzae type B (Hib) vaccine combined with DPT, and 8) Hib. Pregnant women are immunized against tetanus.
Selection of providers	Public health facilities (hospitals) run by the Ministry of Health nationwide. Some immunizations (e.g. Hepatitis B) are given in doses and can only be administered in large hospitals with paediatric wards.
Responsible authority	Ministry of Health.
Financing	The programme is funded by the general government budget as well as receiving technical and financial support from GAVI Alliance, WHO, UNICEF, UN Foundation, and civil society organizations (CSO).
Expenditure Population covered	Consolidated data is not yet available. A total of 13,503,215 immunizations occurred for TB, hepatitis, measles, tetanus, and polio in fiscal year 2013. A total of 62 per cent of newborns received the five immunizations listed. ²³
11.	National Malaria Programme
Legal Framework	The programme is not yet embedded within law.
Target group Benefit package Selection of providers Responsible	The programme covers individuals diagnosed with malaria. The benefit package provides individuals diagnosed with malaria with anti- malarial treatment according to an Artemisinin based combination therapy (ACT). Public health facilities (hospitals and health centres) run by the Ministry of Health nationwide. Ministry of Health.

Financing The programme is financed partially by the general government budget and is partially donor funded.

Expenditure Consolidated data is not yet available.

authority

Population
coveredIn the 2013 calendar year, 251,273 patients were treated, representing 52 per
cent of the number of confirmed malaria cases and 0.47 per cent of the total
population (Ministry of Health, 2013).

A total of 749,358 individuals were tested for malaria via Rapid Diagnostic Tests

²³ Based on UN DESA population projections, 2014. No data is provided to differentiate between tetanus immunizations given to pregnant women or newborns.

(RDT) and 124,198 were tested via microscopy (may be some overlap) during the 2013 calendar year, representing 1.64 per cent of the total population.

12. National Tuberculosis Programme

Legal Framework	The programme is not yet embedded within law.
Target group	The programme covers individuals with tuberculosis (TB).
Benefit package	The benefit package provides individuals with TB the required drug treatment.
Selection of providers	Public health facilities run by the Ministry of Health. In 2012, the National Tuberculosis Programme had 14 region and state TB centres, with 101 TB teams at the district and township levels (Ministry of Health, 2013).
Responsible authority	Ministry of Health.
Financing	The programme is financed by Global Drug Facility (GDF), Global Fund, and international donors.
Expenditure	Consolidated data is not yet available.
Population covered	During the 2012 calendar year, 143,164 TB (all forms) patients received care, representing 77 per cent of people living with tuberculosis and 0.27 per cent of the total population (Ministry of Health, 2013).

Table 11. Infrastructure under the Ministry of Health in 2011-12

Total number of Ministry of Health hospitals	921
Number of primary and secondary health centres	87
Number of maternal and child health centres	348
Number of rural health centres	1,565
Total number of health workers	92,481. This includes 28,077 doctors and 20,044 midwives.
	14.9 health workers per 10,000 people (Ministry of Health, 2014).
Number of beds in the population	6.6 hospital beds per 10,000 in 2009-10 (Ministry of Labour, Employment and Social Security, 2013).

Source: Ministry of Health, 2013

Table 12. Recap of the coverage for health

Coverage

Social Security Medical Care Scheme	1 per cent of the total population is covered by the SSB scheme. $^{\rm 24}$
Maternal and Child Health Voucher Pilot Scheme	0.015 per cent of the female population aged 15-45 years is covered. ²⁵
Free Medicine Programme for HIV/AIDS	54 per cent of the target group is covered.
Free National Nutritional Programmes	A consolidated number on beneficiaries is not yet available.
Expanded Programme on Immunizations	62 per cent of newborns received all immunizations.
National Malaria Control Programme	0.47 per cent of the total population was treated for malaria and 1.64 per cent of the total population was tested for malaria.
National Tuberculosis Programme	77 per cent of people living with tuberculosis were assisted in 2012, representing 0.27 per cent of the total population (Ministry of Health, 2013).

Consolidated data on total number of beneficiaries is not yet available for the following programmes:

- Free Care to Children Under Five
- Free Institutional Delivery
- Free Emergency Operation
- (Hospital) Trust Fund
- Hospital Equity Fund

Table 13. Indicators on health in 2012

Indicator	Per cent
Total expenditure on health (as % of GDP), 2012	1.8
General government expenditure on health (as % of total government expenditure), 2013	3.14 (1.05 in 2012)
General government expenditure on health (as % of total expenditure on health), 2012	23.9
Out-of-pocket expenditure (as % of total expenditure on heath), 2012	71.3
Out-of-pocket expenditure (as % of private expenditure on health), 2012	93.72
Out-of-pocket expenditure on health per person, 2009-10	Approximately 30,000 kyats (IHLCS 2009- 10, Ministry of National Planning and Economic Development).
Source: World Health Organization, consulted in August 2014	

²⁴ Based on UN DESA population projections, 2014.

²⁵ Based on UN DESA population projections, 2014.

Policy gaps and implementation issues

Policy gaps

Legal framework	The Constitution of the Union of Myanmar, 2008 (articles 22, 28, and 367), and Public Health Law, 1972, established the right to health for the people of Myanmar. The Social Security Law, 2012, established the Social Security Medical Care Scheme which covers public and private company workers in formal employment.
	This general framework is not yet accompanied by a more detailed legal corpus articulating specific entitlements to a package of health-care services (i.e. which population is entitled to which package of service offered by which health-care provider and with what level of co-payment, if any).
	Programmes under the Ministry of Health are scattered, but the overall focus is on maternal and child health.
Target groups	The Social Security Medical Care Scheme covers only formal sector workers working in companies with five or more workers and does not cover dependents.
	The military and their families benefit from free medical care in all Ministry of Defence facilities. For the rest of the population, there is no consolidated package yet.
Service provision	For many programmes, the service or benefit can only be received in public health- care facilities managed by the Ministry of Health nationwide.
	Currently for the Social Security Medical Care Scheme, service is only available in Social Security Board facilities or secondary care public facilities run by the Ministry of Health upon referral.
	Agreements with other health-care providers (either public or private) do not yet exist.
Financing mechanism	Sustainability of funding for programmes is sometimes dependent on external sources, such as the interest rate for the (Hospital) Trust Fund or on donor funding for the Hospital Equity Fund, which means that the benefit may not be sustainable.

Implementation issues

InequityofThere is inequity of quality of service providers across sectors (public/private) and
geographical locations.

The unequal distribution of health-care facilities among rural and urban areas and across regions affects people's access to care. Essential health-care services are not available in some hard-to-reach areas.

InformationThere is limited awareness on the various schemes, though currently there is a lack
of statistical evidence on the exact scope of potential beneficiaries' lack of
awareness.

Affordability In some schemes the beneficiaries need to advance the funds. This may lead to

	situations where one may choose not to get treatment since they are unable to afford it upfront.
Monitoring and evaluation	For many programmes, the number of actual beneficiaries is not yet monitored.
Enforcement	For the Social Security Medical Care Scheme, not all formal companies register their workers and the ones that register them tend to under-register.
Targeting	It is challenging to identify beneficiaries in cases where the programmes are only accessible to the poor.

Conclusions and recommendations

>>The main conclusion is that the social protection floor for health care has not yet been achieved.

The main objective stated by the Government of Myanmar is to reach universal health coverage by 2030; however, much needs to be done in order for this to be achieved.

The recommendations that emerged from the national dialogue process are summarized in the table below. Items marked with an asterisk (*) indicate a recommendation to provide new social protection provisions or increase the coverage of existing provisions. The costs of these additional provisions or extended coverage are calculated using the ILO costing tool (RAP protocol). The items marked with a delta (Δ) indicate a recommendation that requires further in-depth feasibility studies.

Table 14. Recommendations on health

Recommendations are numbered in the order of priority formulated by the national dialogue and then classified by type.

No. Recommendations

TYPE 1 – Additional or extended SPF provisions

* H3: Ensure that people are protected against health expenditure outlays (especially catastrophic ones). The following steps could be developed: define the package and population that will be covered in line with international standards; determine who will provide the services taking into account the issue of inequity of access (jointly by all ministries which run health care facilities) and how the quality of the services will be assured; define a purchaser - provider framework; and provide a financing plan and decide on the level of financial protection.

Define how the overall UHC will integrate / be based on the current listed schemes on health, based on impact evaluations and financial feasibility for those programmes. Special attention should be paid to eliminate overlap, ensure geographical equity, and combine some elements in a comprehensive manner (for example, the various schemes related to maternal and child health).

 Δ H7: Extend social health protection to civil servants, which have been identified as an easy population to register and finance quickly.

TYPE 2 – Structural reforms

 Δ H1: Ensure supply side readiness through the improvement of medical facilities - health

system strengthening (HSS) in line with the Strategic Directions on Universal Health Coverage (UHC) (Ministry of Health, 2014):

- reinforce human resources for health and rethink their allocation (between primary and secondary care);
- improve the procurement system to ensure availability of drugs and medical supplies and ensure equitable distribution;
- coordinate public facilities through enhanced sectoral policy and planning (Ministry of Health facilities, Social Security Board facilities, and other ministries' facilities) with a view towards making available a comprehensive and equitable range of services;
- define an essential health package and size service provision accordingly;
- enhance coordination across ministries and with civil society organizations; and
- reinforce the supervision of private facilities, which will be necessary if the government of Myanmar wishes to include them in a single pool of providers.
- Δ H2: Develop a health financing strategy, including coordination mechanisms on both supply and demand sides and financial protection mechanisms for the progressive coverage of the whole population of Myanmar.
- Δ H5: Ensure Ministry of Finance, Ministry of Labour, Employment and Social Security, and Ministry of Health convene and develop a system that will ensure financial protection for all and be fiscally sustainable, including lessons learnt from other countries.

TYPE 3 – Improved operations

- Δ H4: Detail the design of the SSB Medical Care Scheme with consideration given to international standards (especially ILO Convention no. 102), including the same elements noted in recommendation H3 and the possibility to include families in the coverage.
- Δ H6: Use the same essential drugs list among the Ministry of Health, Social Security Board, and all other providers (at least public ones), based on a cost analysis.
- H8: Apply more broadly the existing policy framework for sexual and reproductive health (under the strategic plan on HIV/AIDS) and address some gender-specific issues (sex education programmes at school, legalisation and registration of sex workers, connection with legislation on rape, among others).²⁶
- Δ H9: Ensure the enforcement of the Myanmar National Strategic Plan for HIV and AIDS 2011-16 (NPS II) in connection with other necessary anti-discrimination policies and

- expansion of comprehensive prevention through community outreach and peer education for HIVpositive or vulnerable women;
- integrated programmes to promote male involvement;
- techniques to avert gender-based violence;
- separate and targeted services for men who have sex with men and transgender people;
- gender-sensitive sex education; and
- training on gender-sensitive approaches for community and health workers.

²⁶ This recommendation on gender-specific issues can be linked with a number of recommendations made in the UNAIDS (2014) publication, *Gender assessment of the national HIV response in Myanmar*. More specifically:

ensure the availability of effective and affordable access to ARV drugs and regular health checks.²⁷

 Δ H10: Raise awareness on existing programmes and entitlements so that intended beneficiaries can actually claim and benefit from the programmes.

b. Children

"all children enjoy basic income security, ensuring access to nutrition, education, care and any other necessary goods and services"



Existing provisions

Myanmar has several programmes directed at children.

Support to compulsory primary education

Legal The programme is not yet embedded within law. The Basic Education Law is currently being drafted.²⁸

²⁷ This recommendation echoes identified implementation gaps and recommendations 1, 2, and 5 made by the Myanmar Positive Group (Myanmar National PLHIV Network) in their Statement issued at the 8th National PLHIV Forum in September 2014.

Target group Benefits and delivery	Primary school pupils. Parents are provided with 1,000 kyats per school year for every child enrolled in primary school. In addition, primary school students are provided with free textbooks and six exercise books.
Responsible authority	Ministry of Education.
Financing	The scheme is financed by the general government budget.
Expenditure	The total cost was 14,945 million kyats (US\$ 15,407,216) for the 2013-14 fiscal year. Specifically, 3,571.5 million kyats (US\$ 3,681,981) went to textbooks, 5,596.7 million kyats (US\$ 5,769,835) was spent on exercise books, and 5,596.7 million kyats (US\$ 5,769,835) was used for the cash benefit. Note: This programme is part of a broader initiative to reduce the cost of schooling for families. In particular, it is implemented in conjunction with the new school grant programme by which schools are allocated a grant for maintenance and school supplies, and thus do not need to ask for community or parental contributions.
Population covered	In the 2013-14 school year, 5.2 million primary school children received the benefit. This accounts for all primary school students (Ministry of Education, 2014). In 2010, the enrolment rate for primary school was 87.7% (IHLCS, 2010).

National School Stipends Programme

Legal framework Target group and eligibility criteria	The programme is not yet embedded within law. The Basic Education Law is currently being drafted. The programme covers poor primary, middle, and high school students, with priority given to orphans and students from single-headed households.
Benefits	A conditional monthly cash transfer of 5,000 kyats for primary school students,
benents	6,000 kyats for middle school students, and 8,000 kyats for high school students. It is conditional on regular attendance, good behaviour, and students must pass all tests.
Delivery	The scheme is administered on a monthly basis (10 months per year) and is delivered by the school.
Responsible authority	Ministry of Education.
Financing	The programme is financed by the general government budget.
Expenditure	The total cost was 651.3million kyats (US\$ 671,443) for the 2013-14 fiscal year.

²⁸ As of September 2014, the Law is in its second stage of comments. Among others things, the Law aims to expand compulsory education to cover all levels of basic education, enhance quality of education through teacher education and improving socio-economic conditions of teachers, establish non-formal education Community Learning Centers, improve transition from non-formal to formal education, and promote equal opportunities for every child without discrimination regardless of race and socio-economic background.

Population coverage In 2013-14, the programme covered 11,022 students. This accounts for approximately 0.13 per cent of the primary, middle, and high school students and 0.11 per cent of all school-aged children (Ministry of Education, 2014).²⁹ In August 2014, a pilot programme started in eight townships and should benefit 36,910 students: 8,487 primary school students, 22,459 middle school students and 5,964 high school students. The number of beneficiaries will be progressively extended to over 184,000 students in four years of project duration. The programme will have a budget of 2,810.87 million Kyats / 2,897,804 USD for 2014-2015 fiscal year, with yearly increases over the next 3 years. This project will cover 40 townships up to 2017-2018 fiscal year.

Free preschools

Legal framework	Early Childhood Care and Development (ECCD) Law was enacted on 6 February 2014. The rules to accompany the law are currently being developed. In addition, the Myanmar Policy for Early Childhood Care and Development was launched on 8 July 2014 (Nu, 2014).
Service	Free day care, including meal, is provided to children in 34 early childhood development centres and 41 day care centres.
Responsible authority	Ministry of Social Welfare, Relief and Resettlement.
Financing	The scheme is financed by the general government budget.
Expenditure	The total cost was 79 million kyats (US\$ 100,000) for 2012-13.
Population covered	10,917 beneficiaries in 2013.

Institutions for orphans

Legal framework	This programme is not yet embedded within law.
Service	Institutional care is provided in six institutions for orphans aged 0-5 years. Additional residential care is provided by faith-based and voluntary organizations.
Responsible authority	Ministry of Social Welfare, Relief and Resettlement.
Financing Expenditure Population covered	The scheme is financed by the general government budget. The total cost was 265,292,045 kyats (US\$ 273,496) for the 2013-14 fiscal year. Consolidated data is not yet available.

Free training institutions for people with disabilities

Legal This programme is not yet embedded within law. A Developing Rights of Persons

²⁹ Based on UN DESA population projections, 2014.

framework Target group Benefits	with Disabilities Law is currently being drafted (Yi Ya, 2014). The programme covers children with physical, visual, or hearing disabilities. Training services are provided to the children in four centres and one disabled care centre.
Responsible authority	Ministry of Social Welfare, Relief and Resettlement.
Financing Expenditure	The scheme is financed by the general government budget. The total cost was nine million kyats (US\$ 9,278) for the 2012-13 fiscal year. This covered the costs for five training centres (one for adults and four for children).
Population covered	Consolidated data is not yet available.

Social Security Family Benefit Scheme

Legal framework	The Social Security Law and Rules, 2012. The contribution threshold is defined in the Rules, article 58.
Target group	The scheme covers employees at companies with five or more workers. All company workers are covered, including unpaid apprentices, permanent employees, and temporary staff. This scheme excludes government personnel, international organization employees, seasonal workers in farming and fishing, non-profit organization employees, and domestic workers.
Benefits	An educational monthly means-tested allowance, by which the worker receives ten per cent of the average wage per child in primary school.
Eligibility	The worker must be registered for at least 48 months and have paid regular contributions for at least 36 months prior to submitting a claim. In addition, the worker must earn less than the threshold stipulated by the SSB over the year prior to the claim and the child must attend a primary school recognized by the Government.
Responsible authority	The Social Security Board (SSB) under the Ministry of Labour, Employment and Social Security.
Financing	The contribution is paid to the "Health and Social Care Fund". If the worker is less than 60 years old at registration, the employer and worker each contribute two per cent of the worker's salary. If the worker is 60 years old or older at registration, the employer and worker each contribute 2.5 per cent of the worker's salary.
Expenditure	The total cost of the social security scheme was 1,921,398,000 kyats (US\$ 1,980,822) in fiscal year 2012-13.
Population covered	In January 2014, the social security scheme covered 710,000 workers. This accounts for two per cent of the active age population. ³⁰

³⁰ Based on UN DESA population projections, 2014.

Table 15. Infrastructure under the Ministry of Education in 2011-12

Total number of schools	40,992 total schools: 35,520 Primary Schools, 3,121 Middle Schools, and 2,351 High Schools (approximately 240 students per school).
Total number of teachers	273,516 (representing one teacher for every 29.98 students).
Source: Ministry of Education, 2013	
Table 16. Infrastructure under the Ministry of Socia	l Welfare, Relief and Resettlement in 2009-10
Training School for Boys	Seven schools with 1.049 boys.

Training School for Boys	Seven schools with 1,049 boys.
Training School for Girls	Two schools with 366 girls.
	0.015% of primary and middle school-aged children attend training schools. ³¹

Source: Ministry of Labour, Employment and Social Security, 2013

Table 17. Coverage for children in 2013-14

Scheme	Coverage
Support to compulsory primary education	5.2 million children or 100% of primary school aged children. ³²
National School Stipends Programme	11,022 children or 0.11% of all school aged children.
Free preschool and day care centres	10,917 children or 0.25% of children aged 0- 4 years. ³³
Institutions for orphans	1,420 orphans or 0.011% of children aged 0-14 years.
	No data available on the total number of orphans in Myanmar.
Free Training Institutions for People with Disabilities	No data available on the total number of beneficiaries.
Social Security Family Benefit Scheme	No data available specifically on Family Benefit recipients.

 ³¹ Based on UN DESA population projections, 2014.
 ³² Based on UN DESA population projections, 2014.

³³ Based on UN DESA population projections, 2014.

Policy gaps and implementation issues

Policy gaps

LegalMany of the social protection policies and programmes related to children are ad
hoc rather than entitlements embedded within law.

The main legal framework for policy interventions relating to children, the Child Law, 1993, does not refer to the right to social protection.

There is no comprehensive policy framework for the protection of people living with disabilities in Myanmar yet (under formulation) and limited social protection provisions to respond in a comprehensive way to their needs.

The Social Security Law, 2012, is the only legal document formally establishing a child benefit. It covers the families of formal workers in public and private companies of five or more workers.

Target groupsMost programmes run by the Ministry of Social Welfare, Relief and Resettlement
target vulnerable groups. Still, supply-side shortages of some key infrastructure
(preschools, services for persons with disabilities, among others) remain.

Programmes run by the Ministry of Education cover children who are in school. School drop-out rates and the incidence of child labour are significant in Myanmar, which suggests that the level of benefits or awareness of the benefits may be low. It also means that a number of children who are out of school do not benefit from existing social protection provisions.

The child benefit under the Social Security Law, 2012, covers only the family of public and private company formal workers (in companies of five workers or more).

Benefit levels Benefit levels of the main programmes are quite low in comparison to household expenses.

Implementation issues

- Effective Most interventions, with the exception of the 1,000 kyats scheme for all primary school students, have limited effective coverage at the moment. There are a number of vulnerable children whose needs are not addressed at the moment, including particularly vulnerable groups such as orphans, children living in poor households, street children, former child soldiers, among others.
- InformationAwareness of existing programmes by intended beneficiaries is low (many
programmes are recent).
- **Coordination** Coordination among government ministries, as well as between the Government, development partners, and non-governmental organizations, could be stronger.
- **Delivery** As yet, there are no integrated social services allowing for effective awareness raising, identification, needs assessments, and referral of families.
- Education A number of programmes were recently launched by the Ministry of Education

outcomes (1,000 kyats transfer to all primary school students, school stipends, school grants) and the Social Security Board (child allowance for workers with children in primary school). The impact of those programmes on education outcomes should be closely monitored and support for improvements should be based on evidence.

Conclusions and recommendations

>> The main recommendation is to implement a non-contributory cash benefit for families with children, with particular attention to poor and vulnerable families. In addition, a cash transfer must be implemented for children with disabilities.

The recommendations which emerged from the national dialogue process are summarized in the table below. Items marked with an asterisk (*) indicate a recommendation to provide new social protection provisions or increase the coverage of existing provisions. The cost of these additional provisions or extended coverage is calculated using the ILO costing tool (RAP protocol). The items marked with a delta (Δ) indicate a recommendation that requires further in-depth feasibility studies.

Table 18. Recommendations on children

Recommendations are numbered in the order of priority formulated by the national dialogue and then classified by type.

No. Recommendation

TYPE 1 – Additional or extended SPF provisions

- * C1: Put in place a non-contributory cash benefit or extend existing mechanisms (i.e. school stipend) directed to families with children, with special attention to poor and/or vulnerable families (such as female-headed households, families with many children, among others).
- * C3: Establish an unconditional grant/cash transfer for all families of children with disabilities and ensure their free access to related health and rehabilitation services.
- * C9: Put in place a nutrition-sensitive social protection programme (stand alone or combined with other programmes) to prevent malnutrition in the first 1,000 days of the newborn.

TYPE 2 – Structural reforms

- Δ C4: Enforce free primary education while addressing education-related costs and opportunity costs.
- △ C5: Ensure access to appropriate social protection in the framework of the reduction of child labour (in line with the Government of Myanmar's ratification of the ILO C182 in December 2013) and the rehabilitation of child soldiers.
- Δ C6: Reinforce the linkages between child protection and social protection measures directed at children/families with children.

TYPE 3 – Improved operations

- * C2: Ensure the deployment of an integrated social services system composed of trained social workers acting in centres at the township level, allowing for effective awareness raising, identification, needs assessment, and referral of families.
- Δ C7: Identify transitional measures from residential to alternative care.

 Δ C8: Enforce the National Action Plan for Food and Nutrition and ensure its integration and coordination with the Early Childhood Care and Development (ECCD) policy framework and other social protection programmes directed at families.

c. Working age population

"all those in active age groups who are unable to earn sufficient income, in particular in cases of sickness, unemployment, underemployment, maternity, and disability, enjoy basic income security"



Existing provisions

Coverage for the active age is limited. A social security scheme covers employees in public and private formal companies—a small section of the population. In addition, some benefits are in place for civil servants, military, and political personnel.

Social security schemes

Existing provisions

LegalSocial Security Act, 1954, and the Social Security Law and Rules, 2012. The
contribution threshold is defined in the Rules, article 58.

Target group	The scheme covers workers at companies with five or more workers. All company workers are covered, including unpaid apprentices, permanent employees, and temporary staff. This scheme excludes government personnel, international organization employees, seasonal workers in farming and fishing, non-profit organization employees, and domestic workers.
Responsible	The Social Security Board (SSB) under the Ministry of Labour, Employment and
authority Financing	Social Security. The contribution is paid to the "Health and Social Care Fund". If the worker is less than 60 years old at the time of registration, the employer and worker each contribute two per cent of the worker's salary. If the worker is 60 years old or older at the time of registration, the employer and worker each contribute 2.5 per cent of the worker's salary.
Expenditure	The total cost of the social security scheme was 1,921.4 million kyats (US\$ 1,980,822) in fiscal year 2012-13, of which 140.5 million kyats (US\$ 144,818) was spent on work injury, 159.8 million kyats (US\$ 162,663) was spent on sickness, 145.8 million kyats (US\$ 150,270) was spent on maternity, and 57.6 million kyats (US\$ 59,381) was spent for funeral grants.
Population covered	In January 2014, the social security scheme covered 710,000 workers. This accounts for two per cent of the active age population. ³⁴
a.	
Benefits	The sickness benefit includes a partial income replacement (60 per cent of the average salary from the last four months) paid in weekly instalments for a maximum of 26 weeks.
Eligibility	The worker must be registered and must have paid regular contributions for at least six months prior to submitting a claim.
b.	Maternity benefit
Benefit	The benefit includes a partial income replacement (70 per cent of the average salary from the last six months) paid in weekly instalments for a maximum period of 14 weeks.
	In addition, there is a bonus of 50 per cent, 75 per cent, or 100 per cent of the average wage at the time of delivery depending on the number of newborns (one, two, or three, respectively).
Eligibility	The worker must be registered for at least 12 months and have regularly paid contributions for a consecutive six month period prior to submitting a claim.
с.	Paternity benefit
Benefit	The benefit includes a partial income replacement (70 per cent of the average salary from the last six months) paid in weekly instalments for a maximum period of 15 days.
	In addition, there is a bonus of 50 per cent, 75 per cent, or 100 per cent of the average wage at the time of delivery depending on the number of newborns (one, two, or three, respectively).
Eligibility	The worker must be registered for at least 12 months and have regularly paid

³⁴ Based on UN DESA population projections, 2014.

contributions for a consecutive six month period prior to submitting a claim.

d. Funeral grant

- **Benefit** The benefit is a lump sum and is calculated as follows: average wages or income in the past four months x (number of contributed months/18) + one.
- **Eligibility** The worker must be registered and have paid contributions for not less than four months prior to submitting the claim.

e. Family benefit

LegalThe Social Security Law and Rules, 2012. The contribution threshold is defined inframeworkthe Rules, article 58.

Benefits This benefit comprises two components. One is an educational means-tested allowance, by which the worker receives ten per cent of the average wage per child in primary school. The benefit is paid monthly.

The other component is a cash benefit received in the case of a natural disaster. The worker receives a partial income replacement (40 per cent of the average wage over the past 12 months).

Eligibility For both components, the worker must be registered for at least 48 months and have paid regular contributions for at least 36 months prior to submitting a claim.

Additionally, to receive the educational allowance the worker must earn less than the threshold stipulated by the SSB over the year prior to the claim and the child must attend a primary school recognized by the government.

f. Work injury

Benefits

In the case of a temporary disability, the benefit provides partial income replacement (70 per cent of the average wage over the past four months) paid in weekly instalments for the period of cessation of work for a maximum of 12 months.

In the case of a permanent disability, the benefit amount depends on the loss of working capacity, with a partial income replacement (a maximum of 70 per cent of the average wage over the past four months) paid in weekly instalments or a lump sum. The benefit is granted for a length of time depending on the percentage of working capacity loss.

In the case of death, the family is entitled to a survivor's benefit, which is paid in weekly instalments or a lump sum. The benefit amount is between 30 and 80 times the average monthly wage of the deceased worker over the last four months of work. The benefit is proportional to the contribution period (from less than 60 months to over 240 months).

- **Eligibility** The worker must be registered and have paid contributions for not less than four months prior to submitting a claim. The worker must be subject to a work injury/occupational disease recognized by the SSB medical board.
- **Financing** The contribution to the "Employment Injury Fund" is one per cent of salary paid by the employer.

Social security schemes - Planned provisions

Legal Social Security Law and Rules, 2012. framework

Target group The scheme covers employees at companies with five or more workers. All company workers are covered, including unpaid apprentices, permanent employees, and temporary staff. This scheme excludes government personnel, international organization employees, seasonal workers in farming and fishing, non-profit organization employees, and domestic workers.

Benefits The benefit can be received in instalments or a lump sum:

15 months of the average wage received over the total period of contribution if contributions were paid for 180 months.

40 per cent of the amount collected (employer plus worker) if contributions were paid for at least 12 months and less than 180 months.

Right to retrieve a lump sum in the amount of workers' contributions collected by the Social Security Board if contributions were paid for less than 12 months.

In addition, the employer has the right to claim back 25 per cent of collected contributions plus interest when the worker is granted the disability benefit.

Responsible The Social Security Board (SSB) under the Ministry of Labour, Employment and Social Security.

Financing The contribution is paid to the "disability benefit, superannuation benefit and survivor's benefit fund". If the worker is less than 60 years old at the time of registration, the employer and worker each contribute two per cent of the worker's salary. If the worker is 60 years old or older at the time of registration, the employer and worker each contribute 2.5 per cent of the worker's salary.

a. Disability benefit

Eligibility The worker must have contributed for at least 12 months and be registered to the SSB. The worker must be subjected to a permanent inability to work, certified by the SSB medical board, and due to any cause with the exception of work injury.

b. Superannuation benefit (old-age benefit)

Eligibility The worker must have contributed for at least 12 months and be registered to the SSB. The worker must have reached the pensionable age of 60 years.

c. Survivor's benefit

Eligibility The worker must have contributed for at least 12 months and be registered to the Social Security Board. The worker must have designated a beneficiary for the survivor's benefit.

d. Unemployment insurance

Benefits The benefit is a partial income replacement (50 per cent of the average wage over the past year) paid in instalments or a lump sum for up to a six month period. One additional month of benefit is awarded for each additional year of contribution (over 36 months).

The benefit is deductible from severance packages paid by employers.

The employer has the right to claim back 25 per cent of collected contributions plus interest when the worker is granted the unemployment benefit.

- **Eligibility** The worker must have contributed for at least 36 months and be registered to the SSB and at the Township Labour Exchange Office. The worker must be unemployed, excluding cases of voluntary dismissal or dismissal due to professional mistakes.
- **Financing** The contribution is paid to the "unemployment benefit fund". The worker and employer both contribute one per cent.
 - e. Housing fund

The new Social Security Law provides for the creation of a housing fund in which workers would be able to save and then acquire rights to buy housing at a subsidized rate and with a subsidized loan.

Programmes for government employees

Civil Servant Pension Scheme, Military Pension Scheme, and Political Personnel Pension Scheme

- LegalThe pension scheme is embedded in the Constitution of the Union of Myanmar,framework2008, article 26b; Civil Service Law (chapter 12, section 7) and Rules, 2013;
Political Pension Law and Rules; and the Law amending the Political Pension Law,
09/94, 07/00, and 02/01.
- **Target group** The scheme covers civil servants, military personnel, political personnel, public enterprise employees, as well as their dependents/heirs.
- Benefits The benefit is comprised of three components: 1) an invalidity and work injury pension for cases of permanent invalidity due to any cause or temporary invalidity caused by a work injury; 2) a survivor's pension in which the spouse is entitled to a pension in the case of a worker's death; and 3) a compensation pension covering job termination due to position suppression. For all components, the target replacement rate is 50 per cent of the last monthly salary.

The average benefit level in 2013-14 is 26,149 kyats (US\$ 26.95) for invalidity and working injury pension and the average benefit level is 15,612 kyats (US\$ 16.10) for the compensation pension (Ministry of Finance, 2014).³⁵

Responsible Pension Department, Ministry of Finance.

authority

- **Financing** The scheme is financed by the general government budget, but the civil servant pension scheme is under reform. The new system will progressively establish a contributory pension fund for civil servants. A new formula is under consideration for the defined benefit system. Gradually the income replacement will rise to 60 per cent of the last monthly salary.
- **Expenditure** The total cost for the scheme was 36,602 million kyats for the 2013-14 fiscal year. Specifically, 30,914 million kyats was used for the invalidity and work injury pension and 5,688 million kyats was used for the compensation pension (Ministry of Finance, 2014).

³⁵ The number of survivor's pension recipients are not included in this count. The available data did not differentiate between survivor's recipients in active age and in old age. Instead, we assume that the majority of survivor's recipients are in old age.

Population	In 2013-14, the scheme covered 160,795 beneficiaries, including civil servants,
covered	military personnel and public enterprise employees. ³⁶ This accounts for 0.45 per
	cent of the active age population (aged 15-59 years). ³⁷

Disabled and deceased soldier's benefits

Legal framework Target group	The benefit is embedded in the Families of Disabled or Deceased Soldiers Supporting Act, 2012. The rules are currently being formulated. The benefit covers soldiers with disabilities and families of deceased soldiers.
Benefits Responsible authority	The rules are currently being developed. Ministry of Defence.
Financing Expenditure Population covered	The scheme is financed by the general government budget. Consolidated data is not yet available. Consolidated data is not yet available.

Other programmes for the working age group

Workmen's compensation

Legal framework	This compensation scheme was established by The Workmen's Compensation Act, 1923, and Rules, 1924. Amendments to the Act are under the Workmen's Compensation Act, 2005.
Target group	Wage workers, with the exception of those in the agricultural sector, are protected.
Compensation	Cash compensation in the case of occupational disease or work injury resulting in the disability or death of the worker. In the case of permanent disability or death, the benefit is a lump sum equal to 36 to 40 times the worker's salary. For permanent disability, the benefit is between 200,000 to 600,000 kyats (US\$ 206 to 618). In the case of death, the lump-sum benefit is between 150,000 to 450,000 kyats (US\$ 154 to 463). In the case of temporary disability, the first month's benefit is a partial income replacement (50 per cent of the last monthly salary) payable on the 16th day from the date of disablement. In the following months, the benefit is a smaller partial income replacement (33 per cent for adults) and remains the same for minors (50 per cent).
Responsible authority	Workmen's compensation is an employer's liability with oversight from the Ministry of Labour, Employment and Social Security.

Financing Workmen's compensation is an employer's liability.

³⁶ Only invalidity and work injury pension and the compensation pension. This excludes the survivor's pension and old age pension.

³⁷ Based on UNDESA population projections, 2014.

Expenditure	Approximately 41.5 million kyats (US\$ 42,785) for the 2013-14 fiscal year.
Population	In 2013-14, 50 cases were settled (17 cases of death and 33 cases of injury). This
covered	accounts for 0.0001 per cent of the active age population. ³⁸

Free training institutions for people with disabilities

Legal framework	The programme is not yet embedded within law.
Target group	The service is provided for individuals with hearing impairments.
Benefits	Training services are provided for people with hearing disabilities in one centre in Yangon.
Responsible authority	Ministry of Social Welfare, Relief and Resettlement.
Financing	The scheme is financed by the general government budget.
Expenditure	The total cost was roughly 9 million kyats for 2012-13. This covers five training centres (one for adults and four for children).
Population covered	In fiscal year 2009-10, the scheme covered 141 adults. This accounts for 0.02 per cent of the disabled working age population (aged 15-59 years). ³⁹

Welfare for people living with leprosy

Legal framework	The programme is not yet embedded within law.
Target group	People living with leprosy.
Benefits	Provision of free meals.
Responsible authority	Ministry of Social Welfare, Relief and Resettlement.
Financing	The scheme is financed by the general government budget.
Expenditure	The total cost was 8,322,000 kyats (US\$ 8,579) in the 2013-14 fiscal year.
Population covered	In fiscal year 2013-14, 76 individuals were covered by the scheme, representing 0.002 per cent of the active age population (aged 15-59 years). ⁴⁰

Employee skill development fund

Legal framework	The fund was established by the Employment and Skill Development Law, 2013.
Target group	The fund will cover jobseekers, workers, and apprentices employed (or just terminated) by a company contributing to the skill development fund.

³⁸ Based on UN DESA population projections, 2014.

³⁹ Based on UN DESA population projections, 2014, and a disability prevalence of 2.32 per cent in the population (Bawi, 2012).

⁴⁰ No data is available on the total number of people living with leprosy in Myanmar.

Benefit	Individuals can attend free job seeking agencies through Labour exchange offices. An employee skill development fund will be created to fund the access to training at shared cost.
Supervising authority	Ministry of Labour, Employment and Social security.
Financing	New law; consolidated data is not yet available.
Expenditure	New law; consolidated data is not yet available.
Population covered	New law; consolidated data is not yet available.

 Table 19. Infrastructure under the Ministry of Social Welfare, Relief and Resettlement in 2009-10

Women Development Centre	Two centres with 176 women.
Vocational Training Schools for Women	Four schools with 247 women.
Centre for Women Care	Two centres with 92 women.
Rehabilitation Centre for Ex-drug Addicts	12 centres with 278 trainees.
School of Home Science	Seven schools with 3,991 trainees.
Social Welfare Training School	One school with 1,037 trainees.
Source: Ministry of Labour, Employment and Social Security, 2013	

Table 20. Recap of the coverage for the working age group in 2013-14

Scheme	Benefits	Coverage
Social Security Schemes	Sickness benefit; maternity benefit; paternity benefit; work injury; and family benefit	Two per cent of the active age population (Ministry of Labour, Employment and Social Security, 2013).
Civil Servant Pension Scheme, Military Pension Scheme, Political Pension Scheme	Invalidity/work injury pension; survivor's pension; and compensation pension	997,000 or 2.65 per cent of the active age population. ⁴¹
Disabled and Deceased Soldiers Benefit		No data available yet as the notes to complement the law are currently under review by Parliament.

⁴¹ Based on UN DESA population projections, 2014.

Policy gaps and implementation issues

Policy gaps

Legal Currently, the legal framework for social protection for the active age group is framework limited. The Social Security Law, 2012, covers formal public and private company workers in cases of sickness, maternity, death, and work injury. The Civil Service Law, 2013, Political Pension Law and Amendments, 1994, 2000, and 2001, and the Families of Disabled or Deceased Soldiers Supporting Act, 2012, cover government employees in case of termination, work injury, death, and old age.

> In regards to the legal protection provided to informal economy workers, it is mainly limited to the Workmen's Compensation Act in case of disability or death of the worker due to a work injury or occupational disease.

> There are few non-contributory social protection programmes. Existing programmes are not embedded within law.

There is a need to review the coherence across labour laws and their coordination with the social protection system. It should be linked with specific programmes to guarantee the legal protection of special vulnerable groups against discrimination at work (including people living with HIV/AIDS, people living with a disability, pregnant women, among others).

A number of risks which affect the active age population in the informal economy are not addressed by the legal corpus, including maternity protection, income security for people living with disabilities, and protection against unemployment and under-employment.

Target groups The main existing schemes are limited to formal employees (government employees and formal private sector workers).

For the social security schemes, the new law allows people employed in the informal economy to participate on a voluntary basis. As of yet there is no set policy framework for people moving back and forth between formal and informal sectors or public and private sectors (issue of portability).

Portability of benefits is not yet mentioned in the law relating to overseas employment (i.e. documented international migrant workers).

Benefit level In most schemes, there is no clear provision for regular updates of the benefit level (in relation to the evolution of wages, inflation, and other economic factors) which jeopardizes the income security of beneficiaries in the long run. Additionally, there is no guaranteed minimum benefit level. The benefits can be very low since they are expressed as a percentage of the wage while no minimum wage is currently enforced.

For the social security schemes, the fact that workers and employers can retrieve their contributions as a lump sum at any time under the new Law means that income security in cases of old age, disability, or unemployment are not guaranteed. **Financial** For the social security schemes, guidelines for financial management provided by the Law do not guarantee the sustainability of the system (regular actuarial valuation, investment policies, among other issues).

Implementation Issues

Effective Effective coverage of programmes is quite low in terms of percentage of the coverage working age population (see recap table). In regards to the schemes directed at formal sector workers, some benefits are Benefit delivery and directly managed by the central administration in Nay Pyi Taw and there can be a information long delay to receive benefits. Concerning the informal economy, there is no registration system for workers in the informal sector and no system to keep track of internal migration. In order to access often scattered assistance programmes, intended beneficiaries need to be aware of their existence and the process to access the various programmes can be cumbersome. For the Workmen's Compensation Act, there is little awareness among workers on their entitlement to compensation. In addition, enforcement can be difficult and cumbersome for the workers. Monitoring As yet, there is no nationally consolidated monitoring of social protection coverage. Information is not shared through a sustainable coordination mechanism on social protection. Each ministry collects its own data which, if shared and further analysed, could be a basis for evidence-based programming. Enforcement For the social security schemes, not all formal companies register their workers. Companies that do register tend to under-register their employees. Some of the social security schemes, including old age, disability, survivor's, unemployment, and housing, are not yet implemented. Skills Public providers of training are limited and private providers are not yet development organized and channelled through a coherent public policy framework. Concerning access to skills development for special vulnerable groups such as people living with disabilities, there are not enough training centres to respond to the target population's needs.

Conclusions and recommendations

The recommendations that emerged from the national dialogue process are summarized in the table below. Items marked with an asterisk (*) indicate a recommendation to provide new social protection provisions or increase of coverage of existing provisions. The cost of these additional provisions or coverage is calculated using the ILO costing tool (RAP protocol). The items marked with a delta (Δ) indicate a recommendation that requires further in-depth feasibility studies.

Table 21. Recommendations on the working age group

Recommendations are numbered in the order of priority formulated by the national dialogue and then classified by type.

No. Main recommendations

TYPE 1 – Additional or extended SPF provisions

- * A1: Address the needs of rural economy workers (underemployment, seasonal unemployment, lack of access to credit, subsidies, among other issues) who are excluded from other schemes. Make sure that this is coordinated with free access to basic social services (especially health and education).
- * A3: Extend maternity protection (legislation on maternity leave, enforcement of the law) and address the needs of informal sector workers on maternity (i.e. maternity allowance for all).
- * A4: Extend social protection to all disabled persons in the active age group and not only to the people covered under the Social Security Law, 2012. Think about a universal allowance for people living with disabilities and include corresponding entitlements in the national policy framework on disability that is being drafted.
- Δ A6. Develop unemployment protection and extend employment placement services to make them accessible to all jobseekers (both in the formal and informal economy).

TYPE 2 – Structural reforms

- Δ A2. Formulate a coherent policy framework in regards to professional and vocational training (scattered programmes). Extend the provision of vocational training; link vocational training with grants/endowments to ensure access; and extend free vocational training for all disabled persons.
- Δ A5: Formulate a policy framework for existing public employment programmes run by development partners and NGOs and envisage a national public works programme as a tool against underemployment, especially in rural and isolated areas.
- Δ A8: Apply the same social security scheme to civil servants and formal private sector workers.
- Δ A11: Review the labour laws and ensure a coherent legal framework (some laws are outdated and others overlap). Enforce legislation on minimum wage and non-discrimination (in particular, persons with disabilities, persons living with HIV/AIDS, internal migrant workers, among others).⁴² The labour laws need to be reviewed and amended for more coherence. There is a need to align legislation and the definition of "employer" in order to have a clear understanding of who is covered by which law. This could be developed through a consultative process.
- Δ A13: Include social protection issues in the policy framework on overseas migrants (such as the Law Relating to Overseas Employment, 1999), addressing in particular portability of

⁴² For more details in regards the legal framework on HIV, please refer to the "National HIV Legal Review Report", UNDP, UNAIDS, Pyoe Pin Programme, September 2014. This recommendation echoes the identified policy gaps and recommendation no. 4 made by Myanmar Positive Group (Myanmar National PLHIV Network) in their statement issued at the 8th National PLHIV Forum in September 2014.

benefits and repatriation.

TYPE 3 – Improved operations

- Δ A7: Review the level of compensation for work injury under the Workmen's Compensation Act because it is too low; enforce the new Social Security Law work injury scheme in all concerned companies.
- Δ A9: Raise awareness on workers' rights to social security schemes.
- Δ A10: Raise awareness on the existence of the voluntary social security scheme for informal workers. Make this scheme effective by putting in place an easy registration mechanism and discussing further the financing for workers who cannot pay both worker and employer contributions themselves.
- Δ A12: Articulate all the policies at the state and regional levels in line with the decentralization process.

d. Elderly

"all residents in old age enjoy basic income security"



Existing provisions

The schemes for the elderly in Myanmar include various small-scale schemes and one pension scheme for government officials.

Civil Servant Pension Scheme, Military Pension Scheme, and Political Pension Scheme

Legal framework	The pension scheme is embedded in the Constitution of the Union of Myanmar, 2008, article 26b; Civil Service Law (chapter 12, section7) and Rules, 2013; Political Pension Law and Rules; and the Law amending the Political Pension Law, 09/94, 07/00, and 02/01.
Target group	The pension scheme covers retired civil servants, military personnel, political personnel, public enterprises, and their spouses in case of death.
Benefits	The target replacement rate for government employees is 50 per cent of their last monthly salary. In case of death, the spouse is entitled to the survivor's pension, which is three-quarters of the old-age pension. The average monthly benefit for old age is 46,438 kyats (US\$ 48) and 21,045 kyats (US\$ 22) for the survivor's pension (Ministry of Finance, 2014).
Eligibility	Civil servants can receive the pension upon reaching 55 years of age and 30 years of service. Political personnel can receive the pension upon reaching 60 years of age and four years of service. In case of death, the spouse is entitled to the survivor's pension.
Responsible authority	Pension Department, Ministry of Finance.
Financing	The pension is non-contributory and is financed out of the general government budget.
Expenditure	The total cost for the pension scheme was 215,318 million kyats (US\$ 221,977,319) in fiscal year 2013-14.
Population covered	In 2013-14, the total of recipients was 643,414 ⁴³ , of which 249,121 were civil servants, 197,230 were military pensioners, 46,218 were political pensioners, and 150,845 were public enterprise pensioners (Ministry of Finance, 2014). This accounts for approximately 9.5 per cent of the population 55 years old and over (Ministry of Finance, 2014).

Voluntary homes for the elderly

Legal framework	This programme is not yet embedded within law.
Target group Benefits	The benefit covers dependent elderly in need of care. The elderly are provided with 71 voluntary homes.
Responsible authority	Ministry of Social Welfare, Relief and Resettlement.
Financing	The scheme is financed by the general government budget.

⁴³ This includes survivor's pension and old age pension.

Expenditure	The total cost was 134,790,000 kyats (US\$ 138,530) in the 2013-14 fiscal year.
Population	In the 2013-14 fiscal year, the scheme covered 2,282 elderly persons. This
covered	accounts for 0.05 per cent of the population 60 years old and over. ⁴⁴

Older People's Self-Help Groups

Legal framework	This programme is not yet embedded within law.
Target group Benefits	The groups cover elderly in Ayeyarwaddy, Mon, Kayin, Yangon, and Mandalay. The benefit comprises a package of in-kind and cash transfers and services, including long-term care provided by volunteers. The objective is to improve livelihoods among older people and their families.
	Each village has one Older People's Self-Help Group (OPSHG) committee, with five sub-committees (health, disaster risk reduction, livelihood, income- generation, and fundraising), consisting of elderly people (aged 60 years and above), who determine where to spend the funds.
Responsible authority	Ministry of Social Welfare, Relief and Resettlement, with technical and financial support from HelpAge International.
Financing Expenditure	The scheme is co-funded by the general government budget and HelpAge. Consolidated data is not yet available.
Population covered	In 2013-14, the scheme covered 5,123 elderly persons at 93 OPSHGs. This accounts for approximately 0.10 per cent of the population 60 years old and over. ⁴⁵

Legal framework	This programme is not yet embedded within law.
Target group Benefits	All individuals in the village, with particular interest in the vulnerable. It is a non-contributory community transfer, both cash and in-kind. It is a wider community approach, which focuses on income-generation, livelihood activities, vocational training, among other things.
Responsible authority	Ministry of Social Welfare, Relief and Resettlement, with technical and financial support from HelpAge International.
Financing Expenditure	The scheme is co-funded by the general government budget and HelpAge. Consolidated data is not yet available.
Population covered	In 2013-14, the scheme covered 5,197 beneficiaries at 110 Village Development Committees. This accounts for approximately 0.11 per cent of the population 60 years old and over. ⁴⁶

Village Development Committee

 ⁴⁴ Based on UN DESA population projections, 2014.
 ⁴⁵ Based on UN DESA population projections, 2014.
 ⁴⁶ Based on UN DESA population projections, 2014.

Home care programmes

Legal framework	This programme is not embedded within law.								
Target group Benefits Responsible authority	The programme covers dependent elderly in need of care. Long-term care services at home. Supervised by Ministry of Social Welfare, Relief and Resettlement.								
Financing	The scheme is co-funded by the general government budget and HelpAge International, World Vision, Global Vision, Young Men's Christian Association, Young Women's Christian Association, and Myanmar Maternal and Child Welfare Association. The Ministry of Social Welfare, Relief and Resettlement will soon start to implement programmes.								
Expenditure	Consolidated data is not yet available as there are six implementing organizations.								
Population covered	Consolidated data is not yet available as there are six implementing organizations.								

Social Security Old-age Pension Scheme

Legal framework Target group	The scheme is established by the Social Security Law and Rules, 2012. It is not yet active (September, 2014). The scheme covers employees at companies with five or more workers. All company workers are covered, including unpaid apprentices, permanent employees, and temporary staff. This scheme excludes government personnel, international organization employees, seasonal workers in farming and fishing, non-profit organization employees, and domestic workers.
Eligibility	The scheme will cover workers who have reached pensionable age of 60 years of age. In addition, the worker must have contributed for at least 12 months and be registered to the SSB.
Benefits	 The benefit can be received in instalments or lump sum: Beneficiaries receive 15 months of the average wage calculated from the total period of contribution if contributions were paid for 180 months. Beneficiaries receive 40 per cent of the amount of collected contributions (employer and worker) if contributions were paid for at least 12 months and less than 180 months. Beneficiaries have the right to receive a lump sum of the amount of workers' contributions collected by the SSB if contributions were paid for less than 12 months. The employer has the right to claim back 25 per cent of collected contributions plus interest when the worker is granted the superannuation benefit and has contributed
Responsible authority	for more than 12 months. Social Security Board, Ministry of Labour, Employment and Social Security.
Financing	The employer and worker each contribute three per cent of the worker's salary into the "disability benefit, superannuation (old age) benefit, and survivor's benefit fund".

Expenditure	Consolidated data is not available as the scheme is not yet active.
Population	Consolidated data is not available as the scheme is not yet active.
covered	

Table 22. Recap of the coverage for the elderly in 2013-14⁴⁷

Scheme	Coverage			
Civil Servant Pension Scheme, Military Pension Scheme, and Political Personnel Pension Scheme				
Voluntary homes for the elderly	2,282 elderly or 0.05% of the population 60 years old and over.			
Older People's Self-Help Groups	5,123 elderly or 0.10% of the population 60 years old and over.			
Village Development Committee	5,197 elderly or 0.11% of the population 60 years old and over.			
Home Care Programme	Consolidated data is not yet available as there are six implementing organizations.			
Social Security Old-age Superannuation Scheme	The scheme is not yet active.			

Policy gaps and implementation issues

Policy gaps

Legal Currently, the legal framework for social protection for the elderly is limited. The Civil Service Law, 2013, Political Pension Law and amendments, 1994, 2000, and 2001, and the Families of Disabled or Deceased Soldiers Supporting Act, 2012, cover retired government employees or their spouses (in case of death). The Social Security Law, 2012, covers formal public and private company workers in companies of five or more workers, with a superannuation scheme that is not yet active.

Other assistance programmes directed at the elderly are not yet embedded within law and do not have national coverage. This is the case for the Home Care Programme, Village Development Committees, Voluntary Homes for the Elderly, and Older People's Self-Help Groups.

⁴⁷ Based on UN DESA population projections, 2014.

⁴⁸ There may be double counting between military personnel pensions and civil servants' pensions.

Target groups The only active pension scheme only covers retired civil servants, military personnel, and political personnel.

The contributory Social Security Old-age Superannuation Scheme is not yet active.

The Social Security Old-age Superannuation Scheme, which has not yet been implemented, can be accessed by informal economy workers through voluntary registration. Still, this voluntary affiliation may be expensive for workers in small businesses and the informal economy because they pay both their contributions and the employers' contributions.

There are no specific old-age pension schemes for older people living in poverty.

- **Portability** Solutions for persons moving between public and private sectors or informal and formal economy during their working life are not yet available.
- **Benefit level** Provisions for regular updates to the benefit levels are not available for the pension schemes (in relation to the evolution of wages, inflation, among other economic indicators), which jeopardizes the income security of beneficiaries in the long run. Additionally, there is no guaranteed minimum level of benefit in the existing programme.

For the Social Security Old-age Superannuation Pension Scheme, the possibility to get a lump sum instead of a periodic cash benefit, as well as the possibility to retrieve contributions in the course of the working life, do not guarantee income security for the beneficiaries in the long run.

Financing For the social security schemes, guidelines for financial management provided by the Law do not guarantee the sustainability of the system (i.e. regular actuarial valuation, investment policy, among other issues).

Implementation issues

- **Effective** For some programmes, availability is very limited in hard-to-reach areas, which carries a risk of geographical inequity.
 - There is also limited consolidated monitoring of programmes.
- ServiceIn regards to long-term care needs, few programmes address this issue andqualityinfrastructure required cater to the needs of dependent persons in old age is
missing.

One attempt to close that gap is the Home Care Programme. The care is not delivered by professionals, which may hinder the quality of service for difficult cases.

Conclusions and recommendations

The objective is that all residents in old age who are vulnerable in terms of income security, health, disaster risk, and social care enjoy dignity and secure lives.

The recommendations that emerged from the national dialogue process are summarized in the table below. Items marked with an asterisk (*) indicate a recommendation to provide new social protection provisions or increase of coverage of existing provisions. The cost of these additional provisions or coverage is calculated using the ILO costing tool (RAP protocol). The items marked with a delta (Δ) indicate a recommendation that requires further in-depth feasibility studies.

Table 23. Recommendations on the elderly

No. Main recommendations

TYPE 1 – Additional or extended SPF provisions

- * O1: Put in place a social pension scheme.
- * O6: Establish a mechanism for long-term care.

TYPE 2 – Structural reforms

- Δ O4: Envisage a common system or, at a minimum, a compatible system between the civil servant pension scheme and the Social Security Board's future pension scheme.
- △ O5: Establish a coordination mechanism on social protection for older persons in order to coordinate the various pension schemes and long-term care schemes (if any) in the country, monitor the progression of the coverage of elderly people in Myanmar, and address the issue of ageing.

TYPE 3 – Improved operations

- Δ O2: Enforce the existing social security provisions for private formal sector workers.
- Δ O3: Ensure the sustainability of funding for existing schemes (including actuarial valuations for the contributory benefits and financial projections based on demographic evolutions for non-contributory schemes).



5. Step 2: Costing methodology, description of the policy options ("scenarios") to complete the SPF, and cost projections

a. Costing methodology using the RAP protocol

The Rapid Assessment Protocol (RAP), a new costing tool developed by the ILO on the basis of an earlier ILO/UNICEF costing tool, was used for this costing exercise.

The outcomes of the costing exercise include:

- policy options (additional or extended social protection provisions) that could be introduced to complete the social protection floor in Myanmar, in line with the recommendations of the assessment; and
- projected costs of these policy options in Myanmar kyats, projected costs as a percentage of GDP and government expenditures, and estimated costs in reference to government budget projections in order to provide preliminary indications of the affordability of the proposed social protection provisions.

The results of this costing exercise can be used to support discussions with different government agencies on social protection policy priorities, fiscal space, and budget reallocations. The main challenge faced for the adaptation of the RAP model for Myanmar was the shortage of available data. As more data becomes available in Myanmar in 2015 with the forthcoming full release of the census results as well as the execution of a number of surveys (Labour Force Survey, Demographic and Health Survey, among others), the RAP model and cost calculations can be updated.

The RAP uses a simple methodology that builds on single age population projections along with a relatively crude economic scenario determined by assumptions about overall GDP growth, inflation, and interest rates. The model uses these variables as drivers of expenditures and revenues starting from initial statistical values given by the most recent observations. The main assumptions and background calculations are listed below.

Historical population data and projections

At the beginning of the costing exercise using the RAP protocol, it was necessary to identify which source of population data to use as a national census had not been undertaken since 1983. The United Nations Department of Economic and Social Affairs (UN DESA) produces low, medium, and high population projections for 5-year age groups from 1950 to 2100.

The medium population growth projections were initially used. The 2014 Census provided provisional results on the total population by sex and region on 30 August 2014, but the released data does not include the age composition and thus could not be used in the RAP. The total population according to the 2014 census primary results is 51,419,420. As a consequence of the official count, the low UN DESA projection was used as this came closest to the real population. The RAP model was adjusted accordingly to reflect the ratio between men and women, the populations of states and regions, and the rural population as a proportion of the total population.

Single year projections were created based on UN DESA's 5-year population projections.

Poverty

Since there is no official national poverty line at the moment, the most recent Integrated Household Living Conditions Survey (IHLCS-II) based its measure of poverty on food consumption with an additional allowance for non-food expenditure. It represents a minimum of food and non-food expenditures based on the consumption patterns of the second quartile of the consumption distribution (Ministry of National Planning and Economic Development, 2011). According to the IHLCS-II, 25.6 per cent of the population lives in poverty. Disaggregation by age group is based on an analysis of the data set of the last IHLCS as follows:

Age Groups	Adjusted poverty headcount rate
0-5	28.26
6-14	31.75
15-19	30.05
20-24	26.90
25-29	24.39
30-34	23.02
35-39	23.02
40-44	23.11
45-49	23.80
50-54	21.66
54-59	20.57
60-64	20.41
65+	18.86
Total	25.6

Table 24: Poverty headcount rate disaggregated by age group

The survey also provides the poverty incidence for the states and regions of Myanmar. As this is the only recent nationwide survey which allows for analysis of poverty dynamics, the poverty rate has been kept constant throughout the projected period and for each age group.

Nominal and real GDP and GDP deflator

The 2009-19 data was published by the International Monetary Fund (IMF). From 2020-24, nominal and real GDP was projected based on a constant 2019 GDP growth rate. GDP growth rates have been kept conservative by the IMF since rapid growth in some sectors makes forecasting challenging.

Inflation

For the 2009-19 inflation rates, average consumer prices from the IMF were used. The IMF projected 2011-19 inflation rates. The inflation rate for 2020-24 was kept constant at the 2019 rate. Across all the scenarios, benefits were indexed on inflation.

Government total revenues and expenditures

Total government revenues and expenditures used in the costing exercise are based on historical data and projections from the IMF (IMF, 2014a). The IMF projected the data from 2011-19 and the figures for 2020-24 were kept constant based on 2019 figures. In the RAP protocol the cost of introducing new SPF benefits is expressed as a percentage of projected government expenditures.

Fertility rate

For all women of reproductive age (15-49) the fertility rate was kept constant. The latest available total fertility rate (births per woman) of 1.96 was used for the 2014-24 period. The figure was found to be consistent across development partners (WHO, UNFPA, and WB) and the Government.

The yearly birth rates were applied to the total female population to obtain projections of the number of newborns.

Disability

The national disability prevalence in Myanmar is estimated to be 2.32 per cent according to the most recent available survey (Bawi, 2012). This figure is not available by age group so it is used in a uniform manner in scenarios for children, active age, and old age. Although certain groups such as the poor are likely to have a higher prevalence of disabilities, it was not possible to cost multiple scenarios due to the difficulty of making realistic assumptions in absence of reliable data.

Informal economy

In the absence of a recent nationwide labour force survey and reliable records for business registration, it was not possible to estimate the size of the population in formal and informal employment in Myanmar.

Still, a number of scenarios envisage benefits directed at persons in the informal economy, i.e. not already covered by the formal social security system. For those scenarios, the target population was estimated in the following way: total population of the age group minus population of that age group already covered by formal social security schemes. The latter was estimated as follows:

- workers affiliated to the Social Security Board (710,000 workers in January 2014 with an annual increase of 13 per cent until 2017 based on available trends; 9 per cent increase from 2018-21; and 5 per cent increase from 2022-24 in the model);⁴⁹
- active government employees (997,000 in January 2014; estimated to remain constant over the period covered by the model); and
- retired government personnel receiving a pension (643,414 in January 2014; assumed to remain constant as actuarial valuations are not yet available).

Administrative costs

Little data is available on the administrative costs of social protection programmes which would be run nationwide. Among the programmes currently run by the Government, administrative costs range between 20 per cent and 40 per cent.

For the consistency of this exercise, administrative costs were calculated, unless stated otherwise, based on the following assumptions:

- 20 per cent if categorical/universal;

⁴⁹ Based on the evolution over the past two years (Social Security Board data, 2012-2013).

- additional ten per cent for additional certification (e.g. disability);
- additional ten per cent for means-testing; and
- additional ten per cent if conditional.

For example, a pension scheme for individuals with disabilities aged 65 years old and over of 20,000 kyats per month, would have 30 per cent administrative costs as the scheme is categorical and requires additional certification.

Take-up rate

With the exception of health scenarios 8 and 9 for which programmes are already running, the takeup rate for programmes was set at an additional ten per cent of the target population each year until reaching 100 per cent by the end of the ten-year period. This choice was made considering the limited existing infrastructure and institutional capacities to implement large-scale social protection programmes. This assumption may be reviewed when the social protection strategy of the Government of Myanmar designates priorities and the sequencing of programmes.

b. Health care

"all residents have access to a nationally defined set of essential health-care services, including maternity care, that meets the criteria of availability, accessibility, acceptability, and quality"

Myanmar is at the beginning of a process that will structure health financing mechanisms in a coherent way. In particular, the Ministry of Health's vision paper on Universal Health Coverage mentions the formulation of an essential health package as one of the first elements to be developed in the coming years. When this package is formulated, it can be costed and integrated into the proposal given below. In the meantime, participants of the national dialogue focused on three types of interventions corresponding to their initial recommendations:

- health system strengthening as a prerequisite for establishing any type of social health protection scheme (scenario 1);
- financial accessibility of care for all through the enforcement of the existing Social Security Medical Care Scheme to the whole formal economy and the establishment of a social health protection mechanism for the informal economy (scenarios 2, 3, 4, 5, and 6). Specific instruments (such as universal health insurance, vouchers, free service at the point of contact, among others) were not defined since discussions on health financing in Myanmar are in an early stage. Hence, the scenarios ; and
- scale-up of existing programmes for special vulnerable groups (pregnant mothers, young children, and people living with HIV/AIDS) (scenarios 7, 8, and 9).

Scenario 1: Ensure supply side readiness through health system strengthening by progressively increasing public spending on health infrastructure, facilities, and human resources to four per cent of GDP.

Scenario 1, which aims at ensuring supply side readiness through health system strengthening by progressively increasing public spending on health infrastructure, facilities, and human resources (increases assumed to be linear) to four per cent of GDP. This scenario is seen as a prerequisite to

implement additional health programmes. With this in mind, health programmes have been projected to start in 2017 in order to allow for supply-side improvements first.

Table 25 Becults of the e	acting health system	strongthoning (h	oalth coopario 1)
Table 25. Results of the c	Usting – nearth system	i su enguiening (i	lealth scenario I)

Year	2016	2018	2020	2022	2024
Scenario H1: Ensure health system strengthening b health infrastructure, facilities, and human resources		-		oublic spe	ending on
Cost of scenario 1 (kyats million)	1 360	2 411	3 710	5 584	8 053
Cost as % of GDP	1.64	2.24	2.84	3.44	4.04
Cost as % of government expenditures	5.88	7.94	9.56	11.26	12.72

Scenario 2: Enforcing coverage of the Social Security Medical Care Scheme (introduction of family-based coverage and extension to government personnel).

In regards to scenario 2, which aims at enforcing the Social Security Medical Care Scheme to the whole formal economy on a family basis, the evaluation of its cost would require further studies as it could be totally or partially contributory.

Scenario 3: Social health protection mechanism financing a package worth 30,000 kyats per person per year for the entire population not covered by the SSB medical care scheme (assuming SSB covers workers only as is presently the case).

Assumptions

- The benefit targets the entire population not covered by the Social Security Board (SSB) medical care scheme.
- The cost per head is 30,000 kyats annually. Since no nation-wide data on utilization or cost of health care is available yet for Myanmar, this level of benefit is based on per capita out-of-pocket payments on health in 2010 (Ministry of National Planning and Economic Development, 2011). It is indexed on inflation.
- The programme would start implementation from 2017 onwards to give time for HSS (scenario 1).
- Administrative costs are 20 per cent.

<u>Results</u>

The introduction of a social health protection mechanism to limit OOP by providing a package worth 30,000 kyats per year to the entire population not covered by the Social Security Board medical care scheme would entail an additional cost of 1.29 per cent of GDP and 4.06 per cent of government expenditures by 2024.

Scenario 4: Social health protection mechanism financing a package worth 30,000 kyats per person per year for the poor and 15,000 kyats per person per year for the rest of the population not covered by SSB medical care scheme.

Assumptions

- Same as scenario 3 except the full benefit is targeted to 30 per cent of the population (i.e. the poor) and subsidized for 50 per cent of the population.
- The cost per head is 30,000 kyats annually for the poor and 15,000 kyats for another 50 per cent of the population. It is indexed on inflation.
- Administrative costs are 30 per cent as it is means-tested.

<u>Results</u>

The introduction of a social health protection mechanism to limit OOP by providing a package worth 30,000 kyats per year for the poor and 15,000 kyats for the rest of the uncovered population would entail an additional cost of 0.88 per cent of GDP and 2.78 per cent of government expenditures by 2024.

Scenario 5: Social health protection mechanism financing a package worth 54,000 kyats per person per year for the entire population not covered by the SSB (assuming SSB covers workers only as is presently the case).

Assumptions

- Same as scenario 3, except the cost per head is 54,000 kyats per year.
- The 54,000 kyats estimate was developed based on a recent study conducted by the World Health Organization (WHO) on 49 low income countries (World Health Organization, 2010). It is estimated that such amount would cover the following package:

Programme and disease			Health system building block				
-	management of childhood illness	-	governance (including drug regulation)				
-	immunization	-	infrastructure, equipment and vehicles				
-	maternal health	-	human resources for health				
-	family planning	-	health information system				
-	tuberculosis	-	health financing				
-	malaria						
-	HIV/AIDS						
-	essential drugs						

<u>Results</u>

The introduction of a social health protection mechanism financing a package of 54,000 kyats per capita yearly to the entire population not covered by SSB would entail an additional cost of 2.25 per cent of GDP and 7.08 per cent of government expenditures by 2024.

Table 26. Results of the costing – social health protection mechanism (health scenarios 3-5)

		•		· · · · ·				-
Year				2016	2018	2020	2022	2024
Take-up rate				0%	20%	40%	60%	80%
Scenario H3: Social health protection mechanism financing a package worth 30,000 kyats per person per year for the entire population not covered by the SSB medical care scheme (assuming SSB covers workers only as is presently the case).								
Target group	covered	by	scenario	0	10 610	21 337	31 943	12 621

(thousands)	0	10 610	21 337	31 943	42 621
Cost of scenario 3 (kyats million)	0	485 833	1 070 558	1 756 105	2 567 392
Cost as % of GDP	0	0.45	0.82	1.08	1.29
Cost as % of government expenditures	0	1.60	2.76	3.54	4.06

Scenario H4: Social health protection mechanism financing a package worth 30,000 kyats per person per year for the poor and 15,000 kyats per person per year for the rest of the population not covered by SSB medical care scheme.

Target group covered by scenario					
(thousands)	0	10 610	21 337	31 943	42 621
Cost of scenario 4 (kyats million)	0	331 946	732 028	1 201 682	1 757 869
Cost as % of GDP	0	0.31	0.56	0.74	0.88
Cost as % of government expenditures	0	1.09	1.89	2.42	2.78

Scenario H5: Social health protection mechanism financing a package worth 54,000 kyats per person per year for the entire population not covered by the SSB (assuming SSB covers workers only as is presently the case).

Target group covered by scenario					
(thousands)	0	10 610	21 337	31 943	42 621
Cost of scenario 5 (kyats million)	0	848 264	1 869 194	3 066 159	4 482 667
Cost as % of GDP	0	0.79	1.43	1.89	2.25
Cost as % of government expenditures	0	2.79	4.81	6.19	7.08

Scenario 6: Coverage of transportation costs for referrals of delivery and care for children under five years old.

Assumptions

• Transportation costs for referrals are on average 20,000 kyats for delivery and on average 17,000 kyats for care of children under five years old. This is based on data collected by

Merlin's emergency referral system in Laputta Township (Merlin, 2012). The rate of referrals was estimated at 15 per cent of deliveries and 10 per cent of children under five years old (based on both the data from the Merlin scheme and a review of a number of publications on the prevalence of referral cases among children under five years old). Costs are indexed on inflation.

- The programme would start implementation from 2017 onwards in order to give time for supply-side readiness (scenario 1).
- Administrative costs are 20 per cent as the benefit is categorical.

<u>Results</u>

The introduction of coverage for transportation costs of referral for delivery and children under five years old would entail an additional cost of 0.001 per cent of GDP and 0.004 per cent of government expenditures by 2024.

Scenario 7: Scaling up the existing HIV/AIDS comprehensive care and treatment programme.

Assumptions

- The comprehensive care and treatment programme includes anti-retroviral treatment (ART) for adults and children, tuberculosis-HIV (TB-HIV) activities, community-based care, and prevention of mother-to-child transmission (PMTCT).
- The scenario is based on the current work of the technical and strategic group on AIDS and would cover all people affected by HIV/AIDS who need treatment.⁵⁰
- Administrative costs are included in the benefit on the basis of the national populationbased survey (NPS) data provided by UNAIDS and the Ministry of Health.

<u>Results</u>

The scaling up the existing HIV/AIDS comprehensive care and treatment programme would entail an additional cost of 0.04 per cent of GDP and 0.12 per cent of government expenditures by 2024.

Scenario 8: Scaling up the existing HIV/AIDS comprehensive care and treatment programme as well as HIV testing and counselling.

<u>Assumptions</u>

- Same as scenario 8 except this scheme includes an HIV testing and counselling component.
- This testing and counselling component is targeted to individuals 15 to 45 years of age.

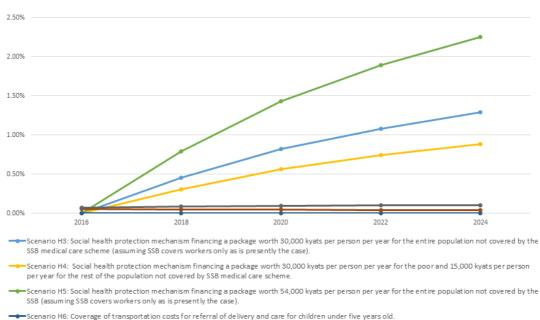
⁵⁰ Technical and Strategy Group on AIDS: HIV estimates and projections: Asian epidemiological model, Myanmar 2010-2015 (2012).

<u>Results</u>

The scaling up the existing HIV/AIDS comprehensive care and treatment programme with an HIV testing and counselling component would entail an additional cost of 0.10 per cent of GDP and 0.32 per cent of government expenditures by 2024.

Table 27. Results of the costing – health programmes for special vulnerable groups (health scenarios 6-8)

Year	2016	2018	2020	2022	2024				
Take-up rate	0%	20%	40%	60%	80%				
Scenario H6: Coverage of transportation costs for referrals of delivery and care for children under 5 years old.									
Cost of scenario 6 (kyats million)	1 945	2 095	2 214	2 338	2 471				
Cost as % of GDP	0.002	0.002	0.002	0.001	0.001				
Cost as % of government expenditures	0.008	0.007	0.006	0.005	0.004				
Scenario H7: Scaling up the existing HIV/AIDS comprehensive care and treatment programme.									
Cost of scenario 7 (kyats million)	43 414	52 451	61 271	67 945	75 486				
Cost as % of GDP	0.05	0.05	0.05	0.04	0.04				
Cost as % of government expenditures	0.19	0.17	0.16	0.14	0.12				
Scenario H8: Scaling up the existing HIV/AIDS comprehensive care and treatment programme as well as HIV testing and counselling.									
Cost of scenario 8 (kyats million)	61 012	91 856	126 175	162 294	204 113				
Cost as % of GDP	0.07	0.09	0.10	0.10	0.10				
Cost as % of government expenditures	0.26	0.30	0.33	0.33	0.32				

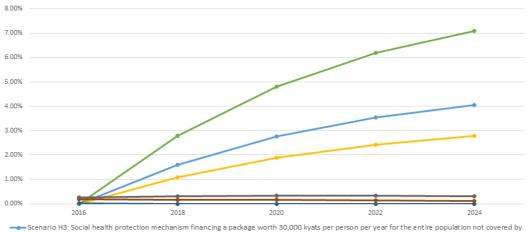




Scenario H7: Scaling up the existing HIV/AIDS comprehensive care and treatment programme.

-----Scenario H8: Scaling up the existing HIV/AIDS comprehensive care and treatment programme as well as HIV testing and counselling.





Scenario H3: Social nearth protection mechanism financing a package worth 30,000 kyats per person per year for the entire population not covered by the SSB medical care scheme (assuming SSB covers workers only as is presently the case).

Scenario H5: Social health protection mechanism financing a package worth 54,000 kyats per person per year for the entire population not covered by the SSB (assuming SSB covers workers only as is presently the case).

---- Scenario H6: Coverage of transportation costs for referral of delivery and care for children under five years old.

---- Scenario H7: Scaling up the existing HIV/AIDS comprehensive care and treatment programme.

----- Scenario H8: Scaling up the existing HIV/AIDS comprehensive care and treatment programme as well as HIV testing and counselling.

⁻⁻⁻⁻ Scenario H4: Social health protection mechanism financing a package worth 30,000 kyats per person per year for the poor and 15,000 kyats per person per year for the rest of the population not covered by SSB medical care scheme.

c. Children

"all children enjoy basic income security, ensuring access to nutrition, education, care, and any other necessary goods and services"

To complete the social protection floor for children, several types of recommendations were made. The following recommendations allowed for the development of costing scenarios:

- a recommendation to establish a social protection scheme that would help to support the proper nutrition of the child during the first 1,000 days (scenarios 1 and 2; linked with the active age recommendation on maternity protection);
- the need to create a cash benefit to support families with children and address poverty and vulnerability which are factors of school drop-out and child labour (scenarios 3 to 8); and
- a recommendation to give special attention to families with children living with disabilities (scenario 9).

Scenario 1: Conditional cash transfer of 15,000 kyats per month to all pregnant women in the last six months of pregnancy and to children until one year old.

Assumptions

- Early intervention in child development is crucial. Failing to provide the human body with the nutrition it needs during its first 1,000 days of life causes irreversible damage to the brain and other vital organs (Joint declaration, 2009). This is why we recommend that a child allowance should be delivered to children as well as cover mothers in the last six months of their pregnancies.
- The benefit level is 15,000 kyats per month indexed on inflation.
- Administrative costs are 30 per cent since the scheme is conditional. Planned conditions include prenatal and postnatal medical visits as well as nutrition education.

<u>Results</u>

The introduction of a conditional cash transfer to all pregnant women in the last six months of pregnancy and for children until one year old of 15,000 kyats per month would entail an additional cost of 0.20 per cent of GDP and 0.64 per cent of government expenditures by 2024.

Scenario 2: Conditional cash transfer of 15,000 kyats per month to all pregnant women in the last six months of pregnancy and to children until two years old.

Assumptions

• Same as scenario 1 except that the scheme is extended until two years of age.

<u>Results</u>

The introduction of a conditional cash transfer to all pregnant women in the last six months of pregnancy and to children until two years old of 15,000 kyats per month would entail an additional cost of 0.32 per cent of GDP and 1.00 per cent of government expenditures by 2024.

Table 28. Results of the costing - early childhood (child scenarios 1 and 2)

Maar	2010	2010	2020	2022	2024					
Year	2016	2018	2020	2022	2024					
Take-up rate (%)	20%	40%	60%	80%	100%					
Scenario C1: Conditional cash transfer of 15,000 kyats per month to all pregnant women in the last six months of pregnancy and to children until one year old.										
Cost of scenario 1 (kyats million)	62 783	135 789	216 151	305 412	404 949					
Cost as % of GDP	0.08	0.13	0.17	0.19	0.20					
Cost as % of government expenditures	0.27	0.45	0.56	0.62	0.64					
Scenario C2: Conditional cash transfer of 15,000 kyats per month to all pregnant women in the last six months of pregnancy and to children until two years old.										
Cost of scenario 2 (kyats million)	102 019	218 711	344 985	483 408	635 496					
Cost as % of GDP	0.12	0.20	0.26	0.30	0.32					
Cost as % of government expenditures	0.44	0.72	0.89	0.98	1.00					

Scenario 3: Universal child allowance of 8,000 kyats per child per month for all children aged 0-5 years.

Assumptions

- The target group is all children aged 0-5 years.
- The benefit amount is 8,000 kyats per child per month and is indexed on inflation.
- Administrative costs are 20 per cent since the scheme is categorical.

<u>Results</u>

The introduction of a universal child allowance of 8,000 kyats per month for children aged 0-5 years would entail an additional cost of 0.35 per cent of GDP and 1.10 per cent of government expenditures by 2024.

Scenario 4: Universal child allowance of 8,000 kyats per child per month for all children aged 0-15 years.

<u>Assumptions</u>

- Same as Scenario 3 except the target group is all children aged 0-15 years.
- Scenario 4 has a linear take-up rate of 10 per cent per year. Scenario 4a is implemented progressively in whole country. Scenario 4b starts with the poorest states and regions first and then progressively throughout the rest of the country. The benefit would be progressively implemented to 1) Chin and Rakhin; 2) Tanintharyi, Shan, and Ayeyarwady; 3)

Kachin, Magway, and Mandalay; 4) Bago, Kayin, and Mon; and 5) Yangon, Sagaing, Nay Pyi Taw, and Kayah (Ministry of National Planning and Economic Development, 2011).

<u>Results</u>

The introduction of a universal child allowance of 8,000 kyats per month for children aged 0-15 years would entail an additional cost of 0.98 per cent of GDP and 3.09 per cent of government expenditures by 2024.

Scenario 5: Scale-up of the National School Stipends Programme to all poor children in school.

Assumptions

- The target group is all children attending school aged 6-16 years.
- The poverty prevalence for children aged 6-14 was 31.75 per cent and 30.05 per cent for children aged 15-16 (data analysis on the basis of IHLCS, Ministry of National Planning and Economic Development, 2010).
- The benefit amount is 5,000 kyats for primary school students, 6,000 kyats for middle school students, and 8,000 kyats for high school students. Benefits are administered on a monthly basis, 10 months per year (school year), and indexed on inflation.
- Administrative costs are 30 per cent as the scheme is means-tested.

<u>Results</u>

The scale-up of the school stipends programme to all children in school from poor households aged 6-16 years would entail an additional cost of 0.15 per cent of GDP and 0.46 per cent of government expenditures by 2024.

Scenario 6: Scale-up of the National School Stipends Programme to all children in school.

Assumptions

- Same as Scenario 5 except the target group is all children in school aged 6-16 years.
- Administrative costs are 20 per cent as the scheme is categorical.
- Scenario 6 would have a take-up rate of 10 per cent a year. Scenario 6a would be implemented progressively nationwide. Scenarios 6b would start in the poorest states and regions first and then throughout the rest of the country. The programme would be progressively implemented to 1) Chin and Rakhine; 2) Tanintharyi, Shan, and Ayeyarwady; 3) Kachin, Magway, and Mandalay; 4) Bago, Kayin, and Mon; and 5) Yangon, Sagaing, Nay Pyi Taw, and Kayah (Ministry of National Planning and Economic Development, 2011).⁵¹

⁵¹ Nay Pyi Taw was added after the 2014 census results.

<u>Results</u>

The scale-up of the school stipends programme for all children in school aged 6-16 years would entail an additional cost of 0.43 per cent of GDP and 1.35 per cent of government expenditures by 2024.

Scenario 7: School feeding in all schools.

Assumptions

- The target group is all children attending school aged 6-16 years.
- The cost is 350 kyats per meal per child per day for 180 school days.
- The benefit is administered 10 months per year and indexed on inflation.
- Administrative costs are 40 per cent as the scheme requires additional staff to administer the programme and undertake the required cooking.

<u>Results</u>

The school feeding programme for all children in school aged 6-16 years would entail an additional cost of 0.55 per cent of GDP and 1.72 per cent of government expenditures by 2024.

Table 29. Results of the costing - support to families with children (child scenarios 3-7)

Year	2016	2018	2020	2022	2024				
Take-up rate (%)	20%	40%	60%	80%	100%				
Scenario C3: Universal child allowance of 8,000 kyats per child per month for all children aged 0-5 years.									
Target group covered by this scenario (thousands)	906	1 711	2 425	3 057	3 614				
Cost of scenario 3 (kyats million)	118 742	250 754	389 286	537 832	696 619				
Cost as % of GDP	0.14	0.23	0.30	0.33	0.35				
Cost as % of government expenditures	0.51	0.83	1.00	1.08	1.10				
Scenario C4a: Universal child allowance of 8,000 kyats per child per month for all children aged 0-15 years.									
Target group covered by this scenario (thousands)	2 459	4 729	6 823	8 589	10 135				
Cost of scenario 4a (kyats million)	322 373	692 883	1 095 510	1 510 958	1 953 716				
Cost as % of GDP	0.39	0.64	0.84	0.93	0.98				
Cost as % of government expenditures	1.39	2.28	2.82	3.05	3.09				
Scenario C4b: Child allowance of 8,000 kya poorest regions/states first and progressive	•	•		aged 0-15 y	years in the				
Target group covered by this scenario	4 081	8 575	11 373	10 737	10 137				

(thousands)

		1 256	1 826	1 888	1 953			
Cost of scenario 4b (kyats million)	534 978	544	033	886	912			
Cost as % of GDP	0.65	1.17	1.40	1.16	0.98			
Cost as % of government expenditures	2.31	4.14	4.70	3.81	3.09			
Scenario C5: Scale-up of the National Schoo	l Stipends I	Programme	to all poor c	hildren in sc	hool.			
Primary school children (aged 6-10 years)								
Target group covered by this scenario (thousands)	270	515	736	927	1 095			
Middle school children (aged 11-14 years)								
Target group covered by this scenario (thousands)	223	443	661	829	976			
High school children (aged 15-16 years)								
Target group covered by this scenario (thousands)	55	108	158	209	260			
Cost of scenario 5 (kyats million)	46 321	100 788	161 316	223 958	291 596			
Cost as % of GDP	0.06	0.09	0.12	0.14	0.15			
Cost as % of government expenditures	0.20	0.33	0.33 0.42		0.46			
Scenario C6a: Scale-up of the National School Stipends Programme to all children in school.								
Primary school children (aged 6-10 years)								
Target group covered by this scenario	851 654	1 621 921	2 317 800	2 919 603	3 447 819			
Middle school children (aged 11-14 years)								
		1 395	2 080	2 611	3 073			
Target group covered by this scenario	701 780	356	800	944	750			
High school children (aged 15-16 years)								
Target group covered by this scenario	184 186	358 905	524 520	695 375	864 266			
Cost of scenario 6a (kyats million)	135 761	295 400	472 805	656 645	855 286			
Cost as % of GDP	0.16	0.27	0.36	0.40	0.43			
Cost as % of government expenditures	0.59	0.97	1.22	1.32	1.35			
Scenario C6b: Scale-up of the National Sch poorest regions/states first and progressive	•	•		iildren in sc	hool in the			
Cost of scenario 6b (kyats million)	48 399	245 108	441 521	595 413	855 372			
Cost as % of GDP	0.06	0.23	0.34	0.37	0.43			
Cost as % of government expenditures	0.21	0.81	1.14	1.20	1.35			
Scenario C7: School feeding in all schools.								

Target group covered by this scenario (thousands)	1 738	3 376	4 923	6 227	7 386
					1 090
Cost of scenario 7 (kyats million)	174 391	378 770	605 180	838 710	015
Cost as % of GDP	0.21	0.35	0.46	0.52	0.55
Cost as % of government expenditures	0.75	1.25	1.56	1.69	1.72

Scenario 8: Unconditional cash transfer of 16,000 kyats per child per month for all families with children with disabilities aged 0-18 years.

Assumptions

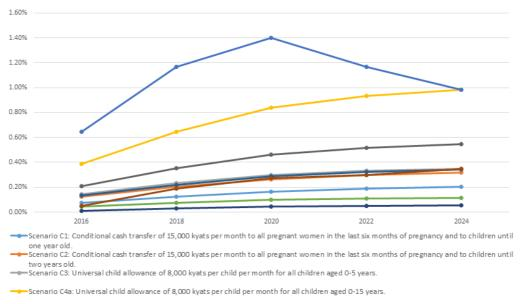
- The target group is all Myanmar children with a disability aged 0-18 years.
- Myanmar has a 2.32 per cent national disability prevalence (Bawi, 2012).
- The benefit level is 16,000 kyats per month indexed on inflation.
- The implementation of the benefit would begin in 2016 as the establishment of a mechanism to identify and assess disability is a prerequisite.
- Administrative costs are 30 per cent as the benefit requires disability certification.

<u>Results</u>

The unconditional transfer to children with disabilities until 18 years of age would entail an additional cost of 0.06 per cent of GDP and 0.18 per cent of government expenditures by 2024.

Table 30. Results of the costing - disability benefit for children (child scenario 8)

Year	2016	2018	2020	2022	2024				
Take-up rate (%)	20%	40%	60%	80%	100%				
Scenario C8: Unconditional cash transfer of 16,000 kyats per child per month for all families with children with disabilities aged 0-18 years.									
Target group covered by this scenario (thousands)	35	101	162	217	266				
Cost of scenario 8 (kyats million)	9 923	32 070	56 473	82 599	110 997				
Cost as % of GDP	0.01	0.03	0.04	0.05	0.06				
Cost as % of government expenditures	0.04	0.11	0.15	0.17	0.18				





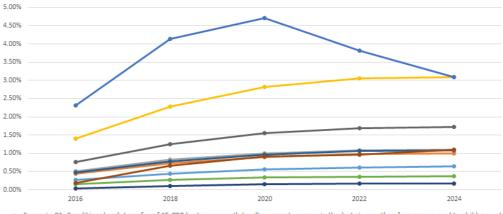
Scenario C4b: Child allowance of 8,000 kyats per child per month for children aged 0-15 years in the poorest regions/states first and progressively throughout the country. •Scenario C5: Scale-up of the National School Stipends Programme to all poor children in school.

Scenario C6a: Scale-up of the National School Stipends Programme to all children in school.

Scenario C6b: Scale-up of the National School Stipends Programme to all children in school in the poorest regions/states first and progressively throughout the whole country. Scenario C7: School feeding in all schools.

-Scenario C8: Unconditional cash transfer of 16,000 kyats per child per month for all families with children with disabilities aged 0-18 years.

Figure 8. Cost projections of the child scenarios implemented over 10 years (percentage of government expenditures)



= Scenario C1: Conditional cash transfer of 15,000 kyats per month to all pregnant women in the last six months of pregnancy and to children until

one year old. •Scenario C2: Conditional cash transfer of 15,000 kyats per month to all pregnant women in the last six months of pregnancy and to children until two years old Scenario C3: Universal child allowance of 8,000 kyats per child per month for all children aged 0-5 years.

Scenario C4a: Universal child allowance of 8,000 kyats per child per month for all children aged 0-15 years.

Scenario C4b: Child allowance of 8,000 kyats per child per month for children aged 0-15 years in the poorest regions/states first and

progressively throughout the country Scenario C5: Scale-up of the National School Stipends Programme to all poor children in school.

Scenario C6a: Scale-up of the National School Stipends Programme to all children in school.

•Scenario C6b: Scale-up of the National School Stipends Programme to all children in school in the poorest regions/states first and progressively throughout the whole country. - Scenario C7: School feeding in all schools.

Scenario C8: Unconditional cash transfer of 16,000 kyats per child per month for all families with children with disabilities aged 0-18 years.

d. Working age

"all those in active age groups who are unable to earn sufficient income, in particular in cases of sickness, unemployment, underemployment, maternity, and disability, enjoy basic income security"

To complete the social protection floor for the working age population, the main recommendations translated into specific policy options for the creation of new social protection programmes are the following:

- a recommendation to respond to the needs of the active age population living in rural areas and often affected by seasonal unemployment, under-employment, and low access to skills development through public employment programmes (scenarios 1 to 6);
- the need to extend maternity protection and, in particular, the creation of a universal maternity allowance (children scenarios 1 and 2 and active age scenarios 7 and 8); and
- a recommendation to address the special needs of people living with disabilities who are unable to earn a sufficient income and who are not already benefitting from a disability pension from one of the existing formal social security schemes (scenarios 9 to 12).

Scenario 1: A public employment programme with 100 days of work at 3,000 kyats per day in all rural areas for the population aged 16-64 years.

Assumptions

- The programme targets the rural population aged 16-64 years. It is assumed that 15 per cent of the target population will volunteer for the scheme.
- The programme guarantees 100 days of paid work at 3,000 kyats per day. However, once a minimum wage has been implemented, the benefit will be 70 per cent of the minimum wage. Benefits are indexed on inflation.
- Administrative costs are 20 per cent.

<u>Results</u>

The public employment programme with 100 days of work at 3,000 kyats per day in rural areas for the population aged 16-64 years would entail an additional cost of 1.18 per cent of GDP and 3.70 per cent of government expenditures by 2024.

Scenario 2: A public employment programme with 60 days of work at 3,000 kyats per day in all rural areas for the population aged 16-64 years.

<u>Assumptions</u>

• Same as scenario 1 except this programme guarantees 60 days of work.

<u>Results</u>

A public employment programme with 60 days of work at 3,000 kyats per day in rural areas for the population aged 16-64 years would entail an additional cost of 0.71 per cent of GDP and 2.22 per cent of government expenditures by 2024.

Scenario 3: A public employment programme with 60 days of work at 3,000 kyats per day in the dry zone for the population aged 16-64 years.

Assumptions

• Same as scenario 2 except this programme targets people in the dry zone (Mandalay and Magway regions).

<u>Results</u>

A public employment programme with 60 days of work at 3,000 kyats per day in the dry zone for the population aged 16-64 years would entail an additional cost of 0.33 per cent of GDP and 1.05 per cent of government expenditures by 2024.

Scenario 4: A public employment programme with 60 days of work at 3,000 kyats per day in all rural areas for the population aged 16-64 years with Technical Vocational Educational Training (TVET) every year for five days.

Assumptions

- Same as scenario 2 except this programme has a Technical Vocation Education Training (TVET) component. The duration of the training is 5 days every year. It is assumed that the cost of training for five days is 72,750 kyats (US\$ 75) based on similar ILO calculations made for Indonesia (International Labour Organization, 2012c).
- The cost of training is indexed on inflation.

<u>Results</u>

A public employment programme with 60 days of work at 3,000 kyats per day in rural areas for the population aged 16-64 years with a 5 day annual TVET component would entail an additional cost of 1.06 per cent of GDP and 3.32 per cent of government expenditures by 2024.

Scenario 5: A public employment programme with 40 days of work at 3,000 kyats per day in all rural areas for the population aged 16-64 years.

Assumptions

• Same as scenario 1 except this programme guarantees 40 days of work.

<u>Results</u>

The public employment programme with 40 days of work at 3,000 kyats per day in rural areas for the population aged 16-64 years would entail an additional cost of 0.47 per cent of GDP and 1.48 per cent of government expenditures by 2024.

Scenario 6: A public employment programme with 40 days of work at 3,000 kyats per day in the dry zone for the population aged 16-64 years.

Assumptions

• Same as scenario 5 except this programme is targeted to the dry zone (Mandalay and Magway regions).

<u>Results</u>

A public employment programme with 40 days of work at 3,000 kyats per day in the dry zone for the population aged 16-64 years would entail an additional cost of 0.23 per cent of GDP and 0.74 per cent of government expenditures by 2024.

Table 31. Results of the costing - public employment programmes (working age scenarios 1-6)

0 1				•	· · · · · · · · · · · · · · · · · · ·					
Year	2016	2018	2020	2022	2024					
Take-up rate (%)	5%	10%	10%	15%	15%					
Special take-up rate for dry zone scenarios	5%	10%	15%	20%	25%					
Scenario A1: A public employment programme with 100 days of work at 3,000 kyats per day in all rural areas for the population aged 16-64 years (70 per cent of minimum wage when implemented).										
Target group covered (thousands)	1 301	2 606	2 612	3 902	3 889					
Cost of scenario 1 (kyats million)	532 812	1 193 244	1 310 547	2 145 229	2 342 368					
Cost as % of GDP	0.64	1.11	1.00	1.32	1.18					
Cost as % of government expenditures	2.30	3.93	3.38	4.33	3.70					
Scenario A2: A public employment programme with 60 days of work at 3,000 kyats per day in all rural areas for the population aged 16-64 years.										
Target group covered (thousands)	1 301	2 606	2 612	3 902	3 889					
Cost of scenario 2 (kyats million)	319 687	715 946	786 328	1 287 137	1 405 421					
Cost as % of GDP	0.39	0.67	0.60	0.79	0.71					
Cost as % of government expenditures	1.38	2.36	2.03	2.60	2.22					
Scenario A3: A public employment prog zone for the population aged 16-64 year		th 60 days o	f work at 3,0	000 kyats pe	r day in dry					
Target group covered (thousands)	351	712	1 085	1 459	1 842					
Cost of scenario 3 (kyats million)	86 260	195 655	326 519	481 326	665 694					
Cost as % of GDP	0.10	0.18	0.25	0.30	0.33					
Cost as % of government expenditures	0.37	0.64	0.84	0.97	1.05					
Sconaria A4: A public amployment proc	ramma wi	th 60 days a	f work at 2	000 kupta na	r day in all					

Scenario A4: A public employment programme with 60 days of work at 3,000 kyats per day in all rural areas for the population aged 16-64 years with Technical Vocational Educational Training

(TVET) every year for five days.

Target group covered (thousands)	1 301	2 606	2 612	3 902	3 889
Cost of scenario 4 (kyats million)	475 742	1 069 304	1 176 833	1 926 354	2 103 379
Cost as % of GDP	0.57	0.99	0.90	1.19	1.06
Cost as % of government expenditures	2.06	3.52	3.03	3.89	3.32

Scenario A5: A public employment programme with 40 days of work at 3,000 kyats per day in all rural areas for the population aged 16-64 years.

Target group covered (thousands)	1 301	2 606	2 612	3 902	3 889
Cost of scenario 5 (kyats million)	213 125	477 297	524 219	858 092	936 947
Cost as % of GDP	0.26	0.44	0.40	0.53	0.47
Cost as % of government expenditures	0.92	1.57	1.35	1.73	1.48

Scenario A6: A public employment programme with 40 days of work at 3,000 kyats per day in dry zone for the population aged 16-64 years.

Target group covered (thousands)	367	745	1 137	1 533	1938
Cost of scenario 6 (kyats million)	60 068	136 490	228 198	337 034	467 041
Cost as % of GDP	0.07	0.13	0.17	0.21	0.23
Cost as % of government expenditures	0.26	0.45	0.59	0.68	0.74

Scenario 7: Maternity allowance of 1,000 kyats per day for three months for women in the informal economy.

Assumptions

- The target group is all pregnant women not otherwise covered by the Social Security Board maternity scheme.
- The benefit amount is 1,000 kyats per day for 12 weeks and indexed on inflation.
- Administrative costs are 20 per cent as the scheme is categorical.

<u>Results</u>

The introduction of a maternity allowance of 1,000 kyats per day for 12 weeks for women in the informal economy would entail an additional cost of 0.08 per cent of GDP and 0.24 per cent of government expenditures by 2024.

Scenario 8: Maternity allowance of 2,000 kyats per day for three months for women in the informal economy.

Assumptions

• Same as scenario 7 except the benefit level is 2,000 kyats per day.

<u>Results</u>

The introduction of a maternity allowance of 2,000 kyats per day for 12 weeks for women in the informal economy would entail an additional cost of 0.15 per cent of GDP and 0.48 per cent of government expenditures by 2024.

Table 32. Results of the costing - maternity benefit (working age scenarios 7 and 8)

Year	2016	2018	2020	2022	2024				
Take-up rate (%)	20%	40%	60%	80%	100%				
Scenario A7: Maternity allowance of 1,000 kyats per day for three months for women in the informal economy (90,000 kyats total).									
Target group covered (thousands)	169	338	507	673	839				
Cost of scenario 7 (kyats million)	20 750	46 406	76 357	111 018	151 533				
Cost as % of GDP	0.03	0.04	0.06	0.07	0.08				
Cost as % of government expenditures	0.09	0.15	0.20	0.22	0.24				
Scenario A8: Maternity allowance of 2,0 informal economy (180,000 kyats total).	00 kyats p	er day for	three mor	nths for wo	men in the				
Target group covered (thousands)	169	338	507	673	839				
Cost of scenario 8 (kyats million)	41 501	92 811	152 714	222 036	303 067				
Cost as % of GDP	0.05	0.09	0.12	0.14	0.15				
Cost as % of government expenditures	0.18	0.31	0.39	0.45	0.48				

Scenario 9: Universal allowance for people living with disabilities of 40,000 kyats per month (aged 18-64 years).

Assumptions

- The target group is all people living with disabilities aged 18-64 years.
- Myanmar has a 2.32 per cent national disability prevalence (Bawi, 2012).
- The benefit amount is 40,000 kyats per month and indexed on inflation.
- The implementation of the benefit would begin in 2016 as the establishment of a mechanism to identify and assess disability is a prerequisite.
- Administrative costs are 30 per cent as the benefit requires disability certification.

<u>Results</u>

The introduction of a universal allowance of 40,000 kyats per month for people living with disabilities aged 18-64 years would entail an additional cost of 0.39 per cent of GDP and 1.23 per cent of government expenditures by 2024.

Scenario 10: Allowance for poor people living with disabilities of 40,000 kyats per month (aged 18-64 years).

The scenario was not costed because of the lack of data. The prevalence of disabilities is likely to be higher amongst the poor than the general population. Similarly, the poverty prevalence amongst individuals with disabilities is also likely to be higher. Further studies are necessary to cost this scenario.

Scenario 11: Universal allowance for people living with disabilities of 30,000 kyats per month (aged 18-64 years).

Assumptions

• Same as scenario 9 except the benefit is 30,000 kyats per month.

<u>Results</u>

The introduction of a universal allowance of 30,000 kyats per month for people living with disabilities aged 18-64 years would entail an additional cost of 0.29 per cent of GDP and 0.92 per cent of government expenditures by 2024.

Scenario 12: Allowance for poor people living with disabilities of 30,000 kyats per month (aged 18-64 years).

Same as scenario 10.

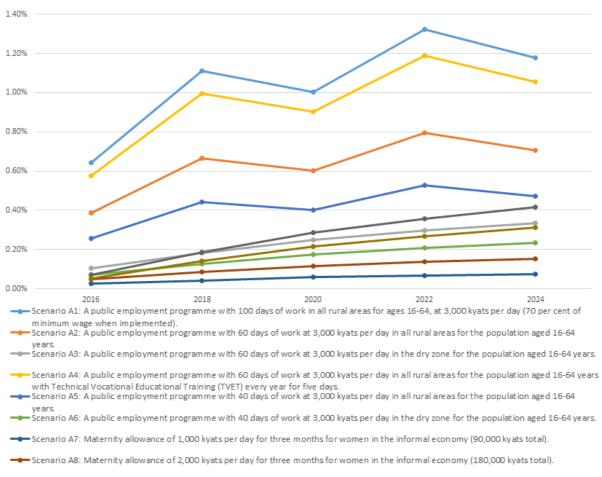
Table 33. Results of the costing - disability allowance (working age scenarios 9 and 11)

Year	2016	2018	2020	2022	2024		
Take-up rate (%)	20%	40%	60%	80%	100%		
Scenario A9: Universal allowance for people living with disabilities of 40,000 kyats per month (aged 18-64 years).							
Target group covered by this scenario (thousands)	83	253 200	429 373	608 579	792		
Cost of scenario 9 (kyats million)	58 713	200 544	322	390	826 485		
Cost as % of GDP	0.07	0.19	0.29	0.36	0.41		
Cost as % of government expenditures	0.25	0.66	0.96	1.17	1.31		

Scenario A11: Universal allowance for people living with disabilities of 30,000 kyats per month (aged 18-64 years).

Target group covered by this scenario					
(thousands)	83	253	429	608	792
		150	279	434	
Cost of scenario 11 (kyats million)	44 035	408	991	542	619 864
Cost as % of GDP	0.05	0.14	0.21	0.27	031
Cost as % of government expenditures	0.19	0.50	0.72	0.88	0.98

Figure 9. Cost projections of the active age scenarios implemented over a 10-year period (percentage of GDP)



---- Scenario A9: Universal allowance for people living with disabilities of 40,000 kyats per month (aged 18-64 years).

---- Scenario A11: Universal allowance for people living with disabilities of 30,000 kyats per month (aged 18-64 years).

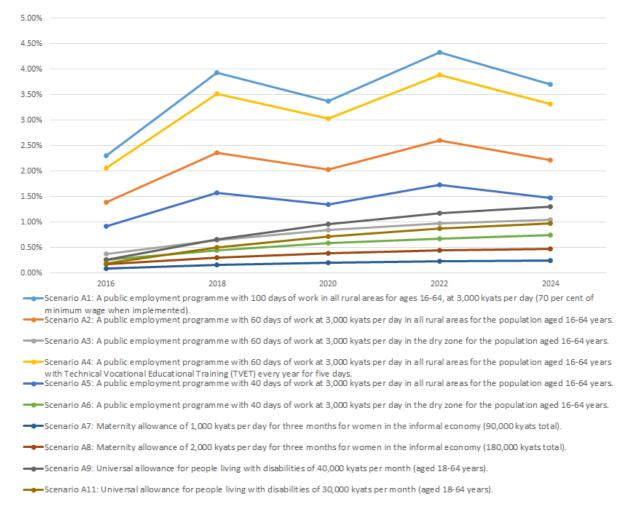


Figure 10. Cost projections of the active age scenarios implemented over a 10-year period (percentage of government expenditures)

e. Elderly

"all residents in old age enjoy basic income security"

To complete the social protection floor for the elderly, the recommendations transformed into scenarios representing concrete policy options were the following:

- the creation of a non-contributory social pension for those who do not currently receive a pension and are too old to work and earn a sufficient income (scenarios 1-6); and
- a recommendation to address the special needs of older people with disabilities or who have become dependent, including the need for long-term care (scenarios 7-9).

Scenario 1: Universal social pension of 30,000 kyats per month for people 70 years old and over.

Assumptions

- The target group is all people 70 years of age and over not otherwise covered by a pension scheme.
- The benefit amount is 30,000 kyats per month and indexed on inflation.
- Administrative costs are 20 per cent as the scheme is categorical.

<u>Results</u>

The introduction of a universal social pension of 30,000 kyats per month for individuals 70 years of age and over would entail an additional cost of 0.82 per cent of GDP and 2.57 per cent of government expenditures by 2024.

Scenario 2: Universal social pension of 25,000 kyats per month for people 65 years old and over.

Assumptions

• Same as scenario 1 except the programme targets individuals from 65 years of age and over and the benefit level is 25,000 kyats per month.

<u>Results</u>

The introduction of a universal social pension of 25,000 kyats per month for individuals 65 years of age and over would entail an additional cost of 1.22 per cent of GDP and 3.85 per cent of government expenditures by 2024.

Scenario 3: Universal social pension of 30,000 kyats per month for people 65 years old and over.

Assumptions

• Same as scenario 1 except the programme targets individuals from 65 years of age and over.

<u>Results</u>

The introduction of a universal social pension of 30,000 kyats per month for individuals 65 years of age and over would entail an additional cost of 1.47 per cent of GDP and 4.62 per cent of government expenditures by 2024.

Scenario 4: Social pension of 25,000 kyats per month for people 70 years old and over who are poor.

Assumptions

- Same as scenario 1 except the benefit level is 25,000 kyats per month and it targets poor people.
- The national poverty prevalence is 18.86 per cent for the population aged 65 and above. (analysis based on IHLCS data set, Ministry of National Planning and Economic Development, 2011).

<u>Results</u>

The introduction of a social pension of 25,000 kyats per month for poor individuals 70 years old and over would entail an additional cost of 0.14 per cent of GDP and 0.44 per cent of government expenditures by 2024.

Scenario 5: Social pension of 25,000 kyats per month for people 65 years old and over who are poor.

Assumptions

• Same as scenario 4 except it targets poor people over 65 years old.

<u>Results</u>

The introduction of a social pension of 25,000 kyats per month for poor individuals 65 years of age and over would entail an additional cost of 0.25 per cent of GDP and 0.79 per cent of government expenditures by 2024.

Scenario 6: Universal social pension scheme for people 65 years old and over with benefit level depending on age.

Assumptions

• Same as scenario 2 except that the benefit level increases with age: 20,000 kyats for 65-69 years of age; 25,000 kyats for 70-74 years of age; 30,000 kyats for 75-79 years of age; 35,000 kyats for 80-84 years of age; and 40,000 kyats for 85 years of age and older.

<u>Results</u>

The introduction of a universal social pension for individuals 65 years old and over with a benefit level dependent on age would entail an additional cost of 1.32 per cent of GDP and 4.14 per cent of government expenditures by 2024.

Year	2016	2018	2020	2022	2024		
Take-up rate (%)	20%	40%	60% 80%		100%		
Scenario O1: Universal social pension of 30,000 kyats per month for people 70 years old and over.							
Target group covered by scenario (thousands)	328	690	1 088 1 614		2 251		
	161	379		1 065	1 627		
Cost of scenario 1 (kyats million)	407	148	654 872	093	036		
Cost as % of GDP	0.20	0.35	0.50	0.66	0.82 2.57		
Cost as % of government expenditures	0.70	1.25		1.69 2.15			
Scenario O2: Universal social pension of 25,000 kyats per month for people 65 years old and over.							
Target group covered by scenario (thousands)	561	1 235	2 044	2 969	4 050		
Cost of scenario 2 (kyats million)	229 739	565 494	1 025 557	1 632 376	2 439 465		
Cost as % of GDP	0.28	0.53	0.79	1.01	1.22		
Cost as % of government expenditures	0.99	1.86	2.64	3.29	3.85		
Scenario O3: Universal social pension of 30,000) kyats per	month for	people 65	years old an	d over.		
Target group covered by scenario (thousands)	561	1 235	2 044	2 969	4 050		
Cost of scenario 3 (kyats million)	275 687	678 593	1 230 668	1 958 851	2 927 358		
Cost as % of GDP	0.33	0.63	0.94	1.21	1.47		
Cost as % of government expenditures	1.19	2.23	3.17	3.95	4.62		
Scenario O4: Social pension of 25,000 kyats per month for people 70 years old and over who are poor.							
Target group covered by scenario (thousands)	62	130	205	305	425		
Cost of scenario 4 (kyats million)	27 483	64 559	111 507	181 357	277 040		
Cost as % of GDP	0.03	0.06	0.09	0.11	0.14		
Cost as % of government expenditures	0.12	0.21	0.29	0.37	0.44		
Scenario O5: Social pension of 25,000 kyats per month for people 65 years old and over who are poor.							
Target group covered by scenario (thousands)	106	233	386	560	764		
Cost of scenario 5 (kyats million)	46 942	115 546	209 549	333 539	498 450		
Cost as % of GDP	0.06	0.11	0.16	0.21	0.25		
Cost as % of government expenditures	0.20	0.38	0.54	0.67	0.79		
Scenario O6: Universal social pension scheme for people 65 years old and over with benefit levels depending on age.							
Ared CE CO							

Table 34. Results of the costing – old-age social pension (old-age scenarios 1-6)

Aged 65-69

Target group covered by scenario (thousands)	232	545	956	1 355	1 799
Aged 70-74					
Target group covered by scenario (thousands)	152	327	526	822	1 204
Aged 75-79					
Target group covered by scenario (thousands)	98	203	314	450	604
Aged 80-84					
Target group covered by scenario (thousands)	53	108	166	229	297
Aged 85+					
Target group covered by scenario (thousands)	25	53	82	113	146
Cost of scenario 6 (kyats million)	253 000	615 695	1 104 058	1 755 638	2 621 442
Cost as % of GDP	0.31	0.57	0.85	1.08	1.32
Cost as % of government expenditures	1.09	2.03	2.84	3.54	4.14

Scenario 7: Scale-up of the home care programme.

Assumptions

- The target group is composed of all dependent older persons who live in villages (rural and peri-urban areas). The current programme is built on a village basis and thus the present scenario is based on the existing model. An additional model which could be implemented in urban areas may be envisaged in the future. There are currently 70,560 villages in Myanmar.
- The benefit is a long-term care service at home provided by volunteers.
- Costs are indexed on inflation and administrative costs are integrated into the cost of the benefit.

<u>Results</u>

The scale-up of the home care programme for dependent elderly would entail an additional cost of 0.04 per cent of GDP and 0.14 per cent of government expenditures by 2024.

Scenario 8: Additional pension for older persons living with disabilities (65 years old and over) and all dependent older persons (80 years old and over) of 20,000 kyats per month.

Assumptions

- The benefit targets individuals with disabilities 65 years old and over and older people who are dependent (the latest studies in Myanmar suggest that older people aged 80 years old and over encounter difficulties accomplishing basic tasks on their own in their daily life) (Knodel, 2013).
- The benefit level is 20,000 kyats per month indexed on inflation.

• Administrative costs are 30 per cent as the benefit requires additional disability certification.

<u>Results</u>

The introduction of an additional pension of 20,000 kyats per month for people living with disabilities 65 years of age and older and dependent older persons would entail an additional cost of 0.13 per cent of GDP and 0.40 per cent of government expenditures by 2024.

Scenario 9: Additional pension for older persons living with disabilities (65 years old and over) and all dependent older persons (80 years old and over) of 30,000 kyats per month.

Assumptions

• Same as scenario 8 except the benefit level is 30,000 kyats per month.

<u>Results</u>

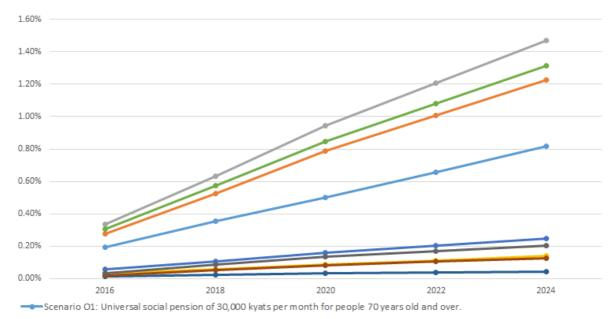
The introduction of an additional pension of 30,000 kyats per month for people living with disabilities 65 years of age and older and dependent older persons would entail an additional cost of 0.21 per cent of GDP and 0.65 per cent of government expenditures by 2024.

Table 35. Results of the costing - benefits for disabled and dependent elderly (old-age scenarios 7-9)

Year	2016	2018	2020	2022	2024			
Take-up rate (%)	20%	40%	60%	80%	100%			
Scenario O7: Scale-up of the home care programme.								
Villages covered by scenario (thousands)	14	28	42	56	71			
	12							
Cost of scenario 7 (kyats million)	027	26 889	44 194	64 565	88 431			
Cost as % of GDP	0.01	0.03	0.03	0.04	0.04			
Cost as % of government expenditures	0.05	0.09	0.11	0.13	0.14			
Scenario O8: Additional pension for older persons living with disabilities (65 years old and over) and all dependent older persons (80 years old and over) of 20,000 kyats per month.								
Disabled aged 65+								
Target group covered by scenario (thousands)	7	23	43	65	90			
Older dependent people								
Target group covered by scenario (thousands)	39	121	211	303	400			
Cost of scenario 8 (kyats million)	16 205	57 189	110 041	175 051	255 981			
Cost as % of GDP	0.02	0.05	0.08	0.11	0.13			
Cost as % of government expenditures	0.07	0.19	0.28	0.35	0.40			
Scenario O9: Additional pension for older persons living with disabilities (65 years old and over)								

and all dependent older persons (80 years old and over) of 30,000 kyats per month.							
Disabled aged 65+							
Target group covered by scenario (thousands)	7	23	43	65	90		
Older dependent people							
Target group covered by scenario (thousands)	43	132	226	326	432		
	26			278	409		
Cost of scenario 9 (kyats million)	516	92 217	174 845	969	046		
Cost as % of GDP	0.03	0.09	0.13	0.17	0.21		
Cost as % of government expenditures	0.11	0.30	0.45	0.56	0.65		

Figure 11. Cost projections of the old-age scenarios implemented over a 10-year period (percentage of GDP)



-----Scenario O2: Universal social pension of 25,000 kyats per month for people 65 years old and over.

- Scenario O3: Universal social pension of 30,000 kyats per month for people 65 years old and over.
- ----Scenario O4: Social pension of 25,000 kyats per month for people 70 years old and over who are poor.

Scenario O5: Social pension of 25,000 kyats per month for people 65 years old and over who are poor.

-----Scenario O6: Universal social pension scheme for people 65 years old and over with benefit level depending on age.

- Scenario O7: Scale-up of the home care programme.
- Scenario O8: Additional pension for older persons living with disabilities (65 years old and over) and all dependent older persons (80 years old and over) of 20,000 kyats per month.

Scenario O9: Additional pension for older persons living with disabilities (65 years old and over) and all dependent older persons (80 years old and over) of 30,000 kyats per month.

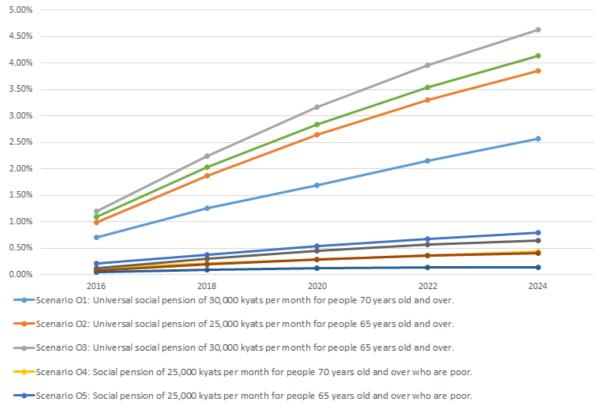


Figure 12. Cost projections of the old-age scenarios implemented over a 10-year period (percentage of government expenditures)

- ------Scenario O6: Universal social pension scheme for people 65 years old and over with benefit level depending on age.
- Scenario O7: Scale-up of the home care programme.
- Scenario O8: Additional pension for older persons living with disabilities (65 years old and over) and all dependent older persons (80 years old and over) of 20,000 kyats per month.
- Scenario O9: Additional pension for older persons living with disabilities (65 years old and over) and all dependent older persons (80 years old and over) of 30,000 kyats per month.

f. Consolidated packages to establish a social protection floor in Myanmar and poverty impact

To establish a social protection floor in Myanmar, the national dialogue on social protection recommends expanding Myanmar's existing social protection provisions in the following dimensions:

- extend public spending on health to 4 per cent of GDP in order to build supply-side readiness through health system strengthening;
- expand social health protection;
- cover transportation costs of referrals for delivery and children under five years old;
- scale up the existing HIV/AIDS comprehensive care and treatment programme;
- implement a maternity and early-childhood benefit to ensure cognitive and physical development of the child;

- encourage children to attend school and increase retention rates through a school feeding programme, scaling up the stipend programme, and/or creating a universal child support grant;
- introduce an allowance for children, as well as individuals in active age and old age who live with disabilities;
- provide a guaranteed number of work days in rural areas and/or dry areas through the introduction of a public employment programme;
- ensure well-being in old age through a non-contributory social pension; and
- assist dependent elderly.

As a result of the assessment-based national dialogue, the participants propose three possible combinations of schemes. The first is the "low package", which focuses mainly on the scaling-up of existing interventions. The second is the "medium package", which focuses on introducing a few new programmes in order to fill in some important coverage gaps along the life cycle. The third is the "high package" and focuses on a rather comprehensive social protection package with additional attention paid to some vulnerable groups. Health Scenarios 1 and 2 are included in all packages since they are seen as prerequisites to implementing other health programmes. **Based on these three combinations, completing the SPF would entail an additional cost of 2.24, 4.47, and 7.21 per cent of GDP by 2024.**

Table 36. Proposed low, medium, and high packages

		Low	Medium	High
	Scenario 1: Ensure supply side readiness through health system strengthening, progressively increasing public spending to four per cent of GDP on health infrastructure, facilities, human resources, etc.	~	~	✓
	Scenario 2: Enforcing coverage of the Social Security Medical Care Scheme (introduction of family–based coverage and extension to government personnel).	✓	~	✓
	Scenario 3: Social health protection mechanism financing a package worth 30,000 kyats per person per year for the entire population not covered by the SSB medical care scheme (assuming SSB covers workers only as is presently the case).		~	
Health	Scenario 4: Social health protection mechanism financing a package worth 30,000 kyats per person per year for the poor and 15,000 kyats per person per year for the rest of the population not covered by SSB medical care scheme.	√		
	Scenario 5: Social health protection mechanism financing a package worth 54,000 kyats per person per year for the entire population not covered by the SSB (assuming SSB covers workers only as is presently the case).			~
	Scenario 6: Coverage of transportation costs for referrals of delivery and care for children under five years old.		~	~
	Scenario 8: Scaling up the existing HIV/AIDS comprehensive care and treatment programme as well as HIV testing and counselling.	\checkmark	~	~

	Scenario 2: Conditional cash transfer of 15,000 kyats per month to all pregnant women in the last six months of pregnancy and to children until two years old.		✓	~
Children	Scenario 4: Universal child allowance of 8,000 kyats per child per month for all children (adjusted to age 2-15 years, in continuity with scenario 2).		~	~
Chilo	Scenario 5: Scale-up of the National School Stipends Programme to all poor children in school.	\checkmark	~	
	Scenario 7: School feeding in all schools.			~
	Scenario 8: Unconditional cash transfer of 16,000 kyats per child per month for all families with children with disabilities aged 0-18 years.			~
	Scenario 2: A public employment programme with 60 days of work at 3,000 kyats per day in all rural areas for the population aged 16-64 years.	✓	~	
Working age	Scenario 4: A public employment programme with 60 days of work at 3,000 kyats per day in all rural areas for the population aged 16-64 years with Technical Vocational Educational Training (TVET) every year for five days.			~
8	Scenario 9: Universal allowance for people living with disabilities of 40,000 kyats per month (aged 18-64 years).			~
	Scenario 11: Universal allowance for people living with disabilities of 30,000 kyats per month (aged 18-64 years).		~	
	Scenario 1: Universal social pension of 30,000 kyats per month for people 70 years old and over.		~	
	Scenario 2: Universal social pension of 30,000 kyats per month for people 65 years old and over.			~
Old age	Scenario 5: Social pension of 25,000 kyats per month for people 65 years old and over who are poor.	\checkmark		
	Scenario 7: Scale up the home care programme.		~	✓
	Scenario 9: Additional pension for older persons living with disabilities (65 years old and over) and all dependent older persons (80 years old and over) of 30,000 kyats per month.			~

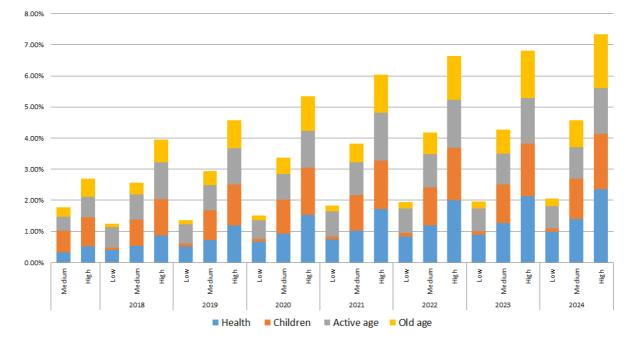


Figure 13. Cost estimates for the low, medium, and high packages implemented over a 10-year period (percentage of GDP)

Poverty impact

According to the last IHLCA survey conducted in 2009-2010, poverty in Myanmar affects 25.6 per cent of the population. Since there was no official poverty line expressed in monetary terms at the time, this poverty rate was calculated based on and ad hoc poverty line. This poverty line "represents a minimum of food and non-food expenditure based on the consumption patterns of the second quartile of the consumption distribution" of the sample (Ministry of National Planning and Economic Development, 2010). For the sake of the present exercise, international monetary poverty lines were used (i.e. 2 USD per day and 1.25 USD per day⁵²) as at the moment this report is produced there is not yet an official national poverty line in Myanmar. Poverty is predominant in rural and hard-to-reach areas and poverty tends to be higher in households with many children (see the below figure).

⁵² Current Dollars (IMF inflation rate, 2015) because the quality of data did not allow to compare with 2009 current dollars - which is the most common practice. However, the simulations take into account regional price differences, hence it expresses "real expenditure in 2015 USD".

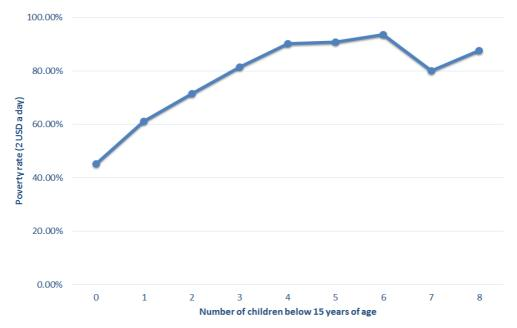


Figure 14. Poverty rates according to the number of children in the household

Source: graph by the author, based on data from the IHLCA, 2009-2010.

Based on the household characteristics collected during the IHLCA survey in 2009-2010, the potential impact of some of the scenarios on monetary poverty was simulated. Those simulations give a primary indication of the possible impact of the introduction of large-scale social protection benefits on monetary poverty. This provides additional ground to argue in favour of the extension of social protection, seen as an investment contributing to the country's development, rather than a cost.

The methodology used for the simulations is straightforward and static. International poverty lines were used (2 USD a day and 1.25 USD a day, adjusted geographically for differences in price levels) to measure poverty at status quo. The income of households with eligible members was increased by the yearly amount of the benefit, and poverty was measured against this new situation. This simulation was run for each of the selected scenarios as well as for a package of all the selected scenarios. The poverty line of 1.25 USD per day was chosen for the display of the results as it is closest to the IHLCA poverty line. Indeed, with a poverty line at 2 USD a day, the poverty rate is over 60 per cent, which indicates that a majority of the population gravitate around the poverty line, making vulnerability to poverty high. In addition, this means that by not targeting only the very poor, two objectives can be achieved: reducing poverty and making the population more resilient to shocks that could throw them back under the poverty line.

A number of scenarios were selected for the simulation as an example of the possible impact of the implementation of extended social protection benefits on poverty, based on availability of data and adaptability of the simulation model (i.e. only non means tested schemes were selected so as to avoid making assumptions on the possible targeting exclusion errors). The scenarios for which simulations were run are:

• Health - Scenario 3: Social health protection mechanism financing a package worth 30,000 kyats per person per year for the entire population not covered by the SSB medical care scheme (assuming SSB covers workers only as is presently the case).

- Children Scenarios 2 and 7: Conditional cash transfer of 15,000 Kyat per month for all pregnant women in the last six months of pregnancy and children until two years old and scale-up of the school stipends programme to all children in school (the benefit amount is 5,000 Kyats for primary school students, 6,000 Kyats for middle school students and 8,000 Kyats for high school students. Benefits are administered on a monthly basis, 10 months per year).
- Active Age Scenario 2: A Public Employment Programme with 60 days of work in all rural areas for ages 16-64, at 3,000 kyats per day.
- Old Age Scenario 1: Universal social pension of 30,000 kyats per month for people 65 years old and over.
- Package along the life cycle Health scenario 3, Children scenarios 1 and 7, Active Age scenario 2 and Old Age scenario 1.

Simulations suggest that the introduction of some of the social protection schemes proposed in this report have the potential to contribute significantly to the reduction of poverty in Myanmar. As illustrated by the below figure, the introduction of single benefits could reduce monetary poverty by 2.5 to 4.3 percentage points, with universal social health protection having the highest impact. Hence, as this universal benefit relieves all the household members of some of the financial burden of care - including relieving households of interest payments related to loans contracted to pay for medical interventions - the impact is more important on the overall population than benefits targeting specific age categories.

The introduction of a comprehensive package could have a greater impact on poverty reduction, up to over 10 percentage points. Indeed, as the social protection floor is a concept that advocates for a coordinated set of social protection benefits at household level. The below simulations illustrate how poverty can be addressed through a life cycle approach impacting the various members of the household in order to effectively prevent the fall into poverty and provide opportunities to graduate from poverty.

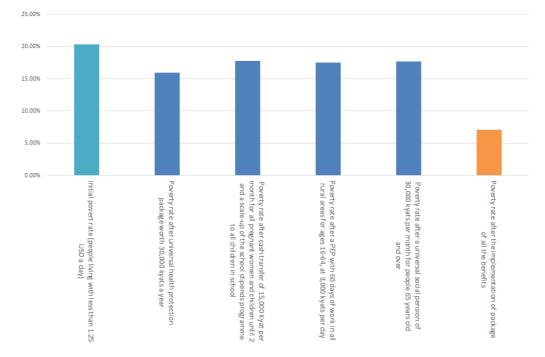


Figure 15. Simulated impact of selected benefits on poverty rates

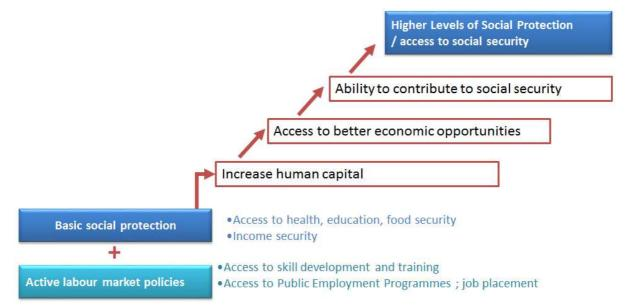
Source: graph by the author, based on an analysis of the data from the IHLCA, 2009-2010.

g. Beyond the social protection floor: Towards a staircase approach and coordination of policies

Towards a staircase approach

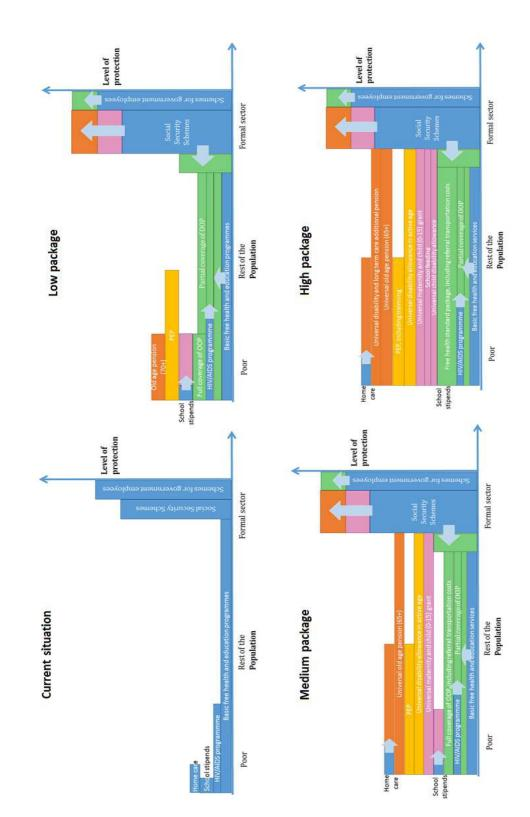
The recommendations formulated through the ABND process in Myanmar offer an opportunity to build a social protection floor and progressively strengthen the formal social security system as more people are able to graduate out of poverty and access decent jobs.

Figure 16. Towards higher levels of social protection



If the present social protection ABND recommendations are adopted in combination with the ongoing reforms on social protection for the formal economy (implementation of the new Social Security Law, 2012, and pension reform under the Ministry of Finance), the social protection system in Myanmar will be extended, progressively cover more people, and provide higher levels of benefits.





Legend

Existing programmes

New or scaled up programmes on health

New or scaled up programmes for children and maternity

New or scaled up programmes for active age

New or scaled up programmes for old age

Coordination of policies

Considering the multi-sector nature of social protection, a number of recommendations of the ABND highlight the necessity to coordinate across ministries as well as between the central Government and the states and regions. Coordination may take the form of sustainable formal bodies to guarantee regular monitoring and coherence among social protection policies. Coordination can be developed in the following domains (Schwarzer, Tessier, and Gammage, 2014):

- Articulation of the various components of a comprehensive social protection system: in the long run, contributory and non-contributory social protection mechanisms need to be developed in a coherent manner so as to limit overlaps and ensure the financial sustainability of the overall system.
- Coordination of the implementation, monitoring, and evaluation of social protection provisions: formal institutional coordination bodies in charge of ensuring the coordinated implementation, monitoring, and evaluation of the social protection system as a whole is necessary in order to develop a comprehensive view of the sector and identify possible adjustments or improvements.
- Integrated delivery: collaboration in the management of social protection provisions, information sharing across institutions, as well as the integration of some delivery mechanisms for the identification, registration, and benefit delivery should be developed with a view to facilitate access to the beneficiaries, especially the hard-to-reach population in the informal economy.

Integrated delivery

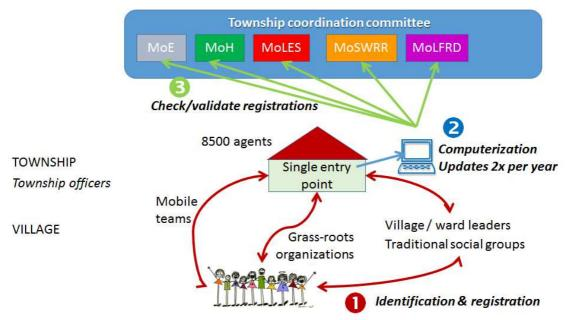
During the ABND exercise, a session was dedicated to the mapping of government presence on the ground in order to anticipate possible channels for the delivery of social protection benefits in the future. The following table illustrates the presence of various ministries at the township level.

Ministry or social protection institution	Township presence			
Ministry of Social Welfare, Relief and Resettlement	Presence at the state and region level as well as in some districts.			
	Additionally, social welfare officers are assigned as Secretary of Township Child Rights Committees in some Townships.			
Social Security Board	77 township offices covering 110 townships			
Ministry of Finance, Pension Department	Presence at the state and region level through "local offices" (about 230 staff).			
Ministry of Fisheries, Livestock and Rural Development	Presence in all 330 townships			
Ministry of Health	Presence in all 330 townships			
Ministry of Education	Presence in all 330 townships			
Ministry of Home Affairs	Presence in all 330 townships			

Table 37. Presence of ministries or social protection institutions

Considering presence on the ground may be limited in some areas and accessibility of administrative personnel can be low, the delivery of the above packages should be done by institutions that have an outreach capacity to the informal sector, the poor, and the vulnerable in both urban and rural areas. These institutions would act as a "single window service" and would provide information to potential beneficiaries on guarantees and services, facilitate registration processes, update beneficiary databases, and facilitate access to appeals mechanisms.

Figure 18. Delivery of social protection benefits through a single entry point



Source: National Dialogue Workshop on the social protection assessment matrix, 24-26 March, 2014.

Social protection in the context of sustainable peace building

In Myanmar, applying the bi-dimensional strategy for the extension of social protection (i.e. more people are covered with higher levels of protection) towards a social protection floor has the potential to address some of the triggers for conflict (for example, poverty, inequality, and income insecurity) (ILO, Social Protection Floor Recommendation).

Both the participatory process to determine the national social protection floor and its effective implementation are key components of enhanced social cohesion and inclusive growth—a combination leading towards sustainable peace building.

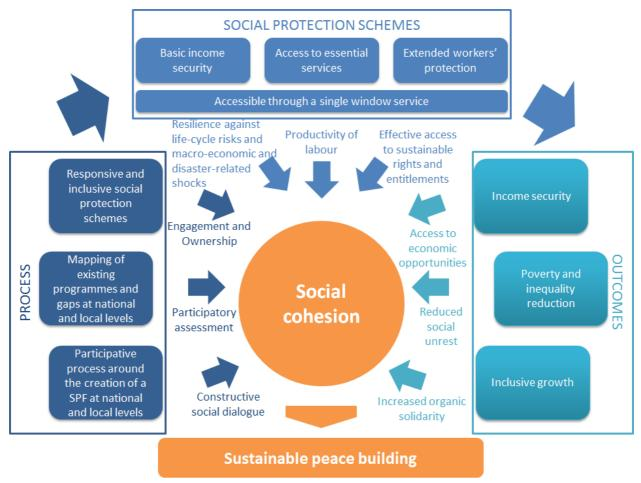


Figure 19. Social protection and sustainable peace building

Source: L. Tessier, Extending social protection in Myanmar: An opportunity for social cohesion and inclusive growth, social protection brown bag lunch, Geneva, 14 July 2014.

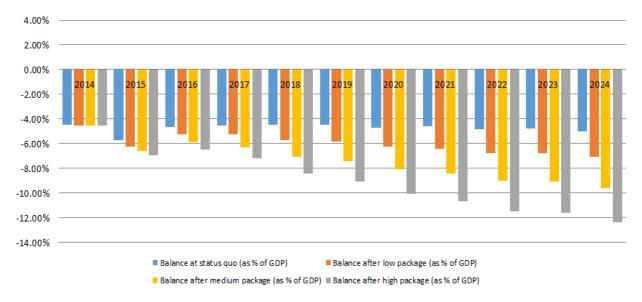
6. Estimated fiscal effects and tentative fiscal space considerations

Estimated fiscal effects

The estimated costs of the low, medium, and high packages were added to government budget projections (IMF, 2014b). The budget balance (revenues and grants minus expenditures) was then expressed in Myanmar kyats and as a percentage of GDP for the status quo, the low package, the medium package, and the high package. This provides an initial indication of the necessary fiscal space in case the proposed social protection provisions are financed entirely from government budget.

Table 38. Fiscal balance under status quo, low, medium, and high packages implemented over a10-year period financed through government budget

Year	2016	2018	2020	2022	2024
Budget surplus or deficit at status quo (kyats billion)	-3 860	-4 803	-6 146	-7 847	-10 020
Budget surplus or deficit with low package (kyats billion)	-4 335	-6 124	-8 092	-10 950	-14 042
Budget surplus or deficit with medium package (kyats billion)	-4 880	-7 547	-10 511	-14 528	-18 967
Budget surplus or deficit with high package (kyats billion)	-5 334	-9 024	-13 048	-18 487	-24 371
Balance at status quo (as % of GDP)	-4.67	-4.47	-4.71	-4.84	-5.03
Balance after low package (as % of GDP)	-5.24	-5.70	-6.20	-6.75	-7.05
Balance after medium package (as % of GDP)	-5.90	-7.02	-8.05	-8.96	-9.52
Balance after high package (as % of GDP)	-6.45	-8.40	-10.00	-11.40	-12.23



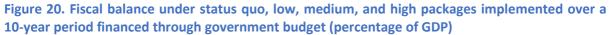
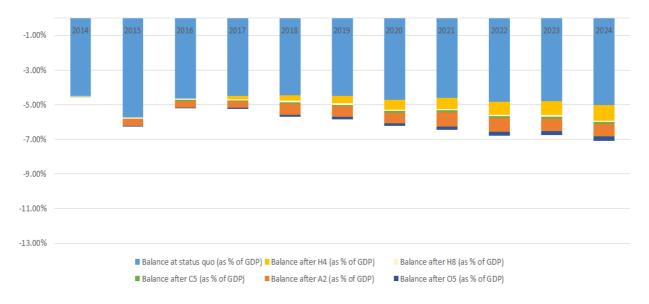


Figure 21. Fiscal balance under low package implemented over a 10-year period financed through government budget (percentage of GDP)



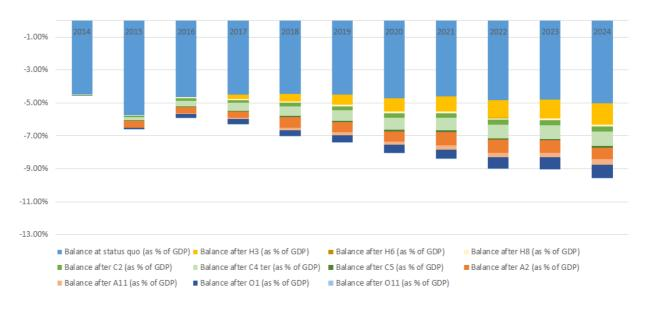
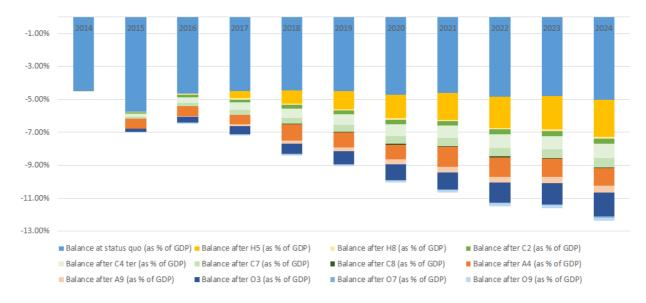


Figure 22. Fiscal balance under medium package implemented over a 10-year period financed through government budget (percentage of GDP)

Figure 23. Fiscal balance under high package implemented over a 10-year period financed through government budget (percentage of GDP)



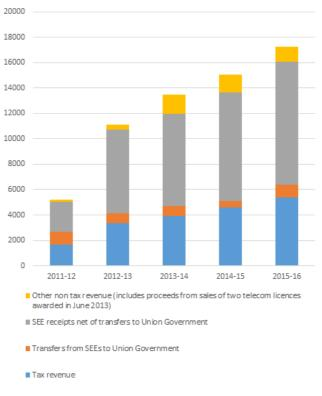
The model shows that overall government expenditures under the status quo, which includes existing social protection policies, has a negative fiscal balance of around 5.74 per cent of GDP in

2015. The balance at the status quo is projected by the IMF to remain negative but almost constant throughout the projected period (IMF, 2014b).

The additional cost of new social protection provisions from the low, medium, and high packages would require additional fiscal space of 0.57 per cent of GDP⁵³, 1.23 per cent of GDP, and 1.78 per cent of GDP in 2016 and 2.06 per cent, 4.57 per cent, and 7.33 per cent of GDP in 2024 respectively, if the schemes were to be implemented over ten years. The introduction of the low, medium, and high packages would entail further deficit in the government's budget for the entire projected period unless additional fiscal space is created through increased revenues or budget reallocation.

Stability of funding sources for social protection

Tax revenue in Myanmar currently represents 7.2 per cent of GDP and 29 per cent of government revenues. The unusual difference between total revenues and tax income is explained by high income from State-owned enterprises and other sale of public companies and extraction rights. In terms of social protection financing, it is a concern as sustainable revenue streams are needed to maintain social protection entitlements over time. Budget reallocation or changes in the tax structure and revenue would be needed in the long run to ensure the sustainable financing of additional social protection measures from the Government's budget.





Source: graph by author, data from IMF, 2014b.

⁵³ It should be noted that the Government's GDP figures are conservative and do not include high growth in some sectors as they are difficult to forecast with the recent opening of the Myanmar economy.

At the moment, government revenues rely heavily on State-owned enterprises (see the above figure). Another source of revenue which has been growing recently is the proceeds from the sales of licences to international companies entering the Myanmar market. Both the State-owned enterprises and the sales of licences are uncertain revenue streams because: a) the Government of Myanmar is conducting a privatization policy that may increase revenues in the short run (with the sale of some companies) but, if the tax system is not adapted in parallel, may reduce future revenues by the amount that so far were obtained from these companies, and b) sales of licences constitute a one-time income rather than a sustainable source of revenue unless licences have to be renewed regularly. As social protection benefits have to be predictable to fully meet their potential to reduce poverty and inequality, it is important that they be financed by stable and regular sources of revenue over time. Hence the creation of additional, sustainable, revenue streams would be desirable (IMF, 2014b, UNICEF, 2014).

Tentative options to increase fiscal space

The IMF mentions in its last Article IV consultation staff report that "tax revenues are very low and the tax base remains narrow, in part due to widespread exemptions, while social spending need to rise" (IMF, 2014b). In comparison to the other countries of the ASEAN community, tax revenue in Myanmar is still low.

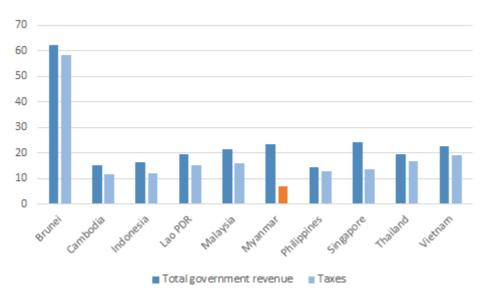


Figure 25. Government revenues as a percentage of GDP in the ASEAN, including tax revenues, 2012

Source: graph from the author, data from the Article IV consultations in each ASEAN country, IMF, 2013.

Myanmar has a total government revenue⁵⁴ that is in the upper range of total government revenues as a percentage of GDP in low income countries (see table below). However, its tax revenues are lower than the mean +/- one standard deviation range of low income developing countries. In

⁵⁴ 24.8% of GDP for fiscal year 2013-2014, IMF 2014b.

particular the revenue from taxes on income and property appear to be an estimated 2.3 % of GDP, which is low compared to other low income countries.

This indicates that there should be space for increasing taxes. However, a more detailed analysis of potential additional fiscal space created through an increase of tax rates or an extension of the present tax base is required to establish a detailed future taxation and social protection financing strategies in Myanmar. Since this has to be undertaken in conjunction and compatibly with the scenario of the privatization of SSEs that is pursued by the government, an overall review of the structure of government revenues is necessary and should be integrated in the current tax and revenue reform. That does not mean, however, that crucial coverage gaps cannot be closed at this stage.

International experience shows that countries have successfully financed the extension of social protection through the creation of additional taxes (i.e. taxes on tobacco and alcohol created in Thailand to finance social health protection) or the increase of existing taxes (i.e. the increase of taxes on the extraction of natural resources increased in Bolivia to finance the universalization of a social pension) (Duran-Valverde and Pacheco, 2012).

Variable	Obs	Mean	Std. Dev.	Min	Max
Low income [N=37]					
Government revenue, %GDP	1023	18.4	8.0	3.1	60.1
Government revenue excluding grants, %GDP	996	15.2	7.0	0.1	52.8
Government taxes, %GDP	1008	13.0	5.5	0.0	36.5
Income Tax, %GDP	619	3.5	2.5	0.4	15.4
ncome Tax - corporate, %GDP	283	2.2	2.2	0.1	13.9
Income Tax - individuals, %GDP	304	1.6	1.4	0.1	7.8
Taxon goods and services, %GDP	577	5.0	3.0	0.0	32.2
/AT revenue, %GDP	224	4.9	2.1	0.0	11.1
Trade Tax, %GDP	957	3.7	2.6	0.1	22.0
Resource wealth dummy	1147	0.0	0.2	0.0	1.0
Corporate income tax rate	302	39.0	8.3	20.0	60.0
/AT rate, 2010	837	16.2	2.7	10.0	20.0

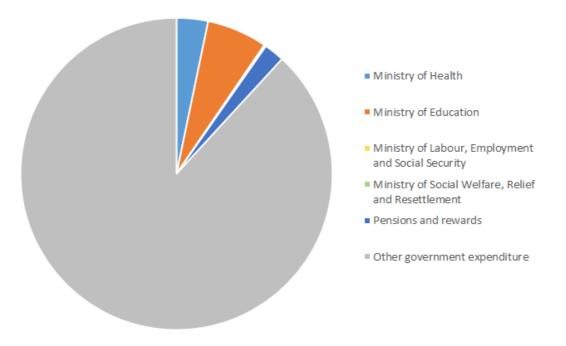
Source: IMF (2011).

There might be also additional fiscal space for the financing of social protection through expenditure reallocation within the current expenditure envelope. There are some indications of possible expenditure imbalances compared to international standards of expenditure distribution. As illustrated by the below figure, in 2012 the Government of Myanmar allocated 12 per cent of its budget to social ministries and (largely public sector) pension awards, representing over three per cent of GDP. In OECD countries, the average social spending amounts 22 per cent of GDP in 2014

⁵⁵ Note: Low income countries included are (highlighted countries are resource rich countries): Bangladesh, Benin, Burkina Faso, Burundi, Cambodia, Central African Republic, Chad, Comoros, Republic Democratic of the Congo, Eritrea, Ethiopia, Gambia, Ghana, Guinea, Guinea-Bissau, Haiti, Kenya, Kyrgyz Republic, Lao People's Democratic Republic, Liberia, Madagascar, Malawi, Mali, Mauritania, Mozambique, Myanmar, Nepal, Niger, Rwanda, Sierra Leone, Solomon Islands, Tajikistan, Tanzania, Togo, Uganda, Zambia, Zimbabwe.

(OECD, 2014). International experience offers a number of successful examples of budget reallocation for social protection. For instance, South Africa reduced its defence budget from 15 per cent in 1983 to 5 per cent in 2010 which allowed the country to exponentially increase its social spending and create new social protection programmes such as a social pension and a non-contributory child benefit (Duran-Valverde and Pacheco, 2012). Thailand went through a similar process between 1970 and 2000, which help extending health coverage (Duran-Valverde and Pacheco, 2012). Such progressive reallocation could happen over time in Myanmar where social protection may benefit from the dividends of the peace process the country has engaged in. As mentioned earlier the IMF conclusions from its budget analyses culminate in the statement: "increases in social spending need to resume", which means that options to create fiscal space for social spending through budget reallocations may exist. Budgetary reallocations should be pursued after a thorough overall public expenditure review.

Figure 26. Social ministries and pension spending, 2012-2013



Source: graph from the author, data from the Ministry of Finance, Myanmar, 2014.

This opportunity to reduce poverty and inequality through the extension of social protection could be financed at least in part through a combination of budgetary reallocations and modest tax increases, which would entail a public expenditure and revenue review.

7. The way ahead

In order to take the recommendations of the national dialogue forward, the Government of Myanmar may consider the following steps:

- Use the present report as a background document in policy-making processes on social protection and particularly when discussing the national social protection strategy.
- Conduct an internal discussion on priority setting for the introduction of new or scaled-up social protection programmes. Criteria to prioritize interventions may include: political support, administrative capacity, existing systems and procedures, presence on the ground, social demand, and budget availability.
- Use the present report and the RAP costing tool to help phase in the implementation of priority policy options. In particular, once priority interventions are identified and endorsed at the highest level of government, further analysis can help in making decisions regarding the progressivity of implementation, so as to align with available fiscal space.
- Draw on the present report for internal and external advocacy on fiscal space mobilization as well as to undertake a comprehensive public expenditure and revenue review to establish the potential size of the fiscal space that can be devoted to the reduction of poverty and inequality through the financing of improved social protection benefits.



Bibliography

- Asian Development Bank. 2014. *Myanmar: Economy*. Available at: http://www.adb.org/countries/myanmar/economy. [18 Sep. 2014].
- Bawi, S.V. 2012. Understanding the challenges of disability in Myanmar. 2014. Available at: http://www.burmalibrary.org/docs13/Understanding_the_Challenges_of_Disability_in_Myanmar -red.pdf. [18 Sep. 2014].
- Duran-Valverde, F., Pacheco, J. F. 2012. *Fiscal space and the extension of social protection: Lessons learnt from developing countries*. Extension of Social Security Working Paper no. 33 (ILO, Geneva). Available at: http://www.social-protection.org/gimi/gess/RessourcePDF.action?ressource.ressourceId=34168. [25 Sep. 2014].
- International Monetary Fund (IMF). 2014a. *World economic and financial surveys: World economic outlook database.* Available at: http://www.imf.org/external/pubs/ft/weo/2014/01/weodata/index.aspx. [25 Sep. 2014].

-. 2014b. Myanmar 2014 Article IV consultation – Staff report; press release; and statement by the executive director for Myanmar, Washington D.C., 2014 (Washington D.C.).

-. 2011. Revenue Mobilization in Developing Countries, Washington D.C., 2011(Washington D.C.).

- Knodel, J. 2013. *The situation of older persons in Myanmar: Results from the 2012 survey of older persons* (HelpAge International). Available at: http://www.helpage.org/resources/publications/?ssearch=situation+of+older+persons+in+myan mar&adv=0&topic=0®ion=0&language=0&type=0. [18 Sep. 2014].
- International Labour Organization (ILO). 2012a. Social Protection Floors Recommendation, 2012 (No. 202), International Labour Conference, 101st Session, Geneva, 2012 (Geneva). Available at: http://www.ilo.org/dyn/normlex/en/f?p=NORMLEXPUB:12100:0::NO:12100:P12100_INSTRUME NT_ID:3065524:NO. [20 September 2014].

-. 2012b. *Resolution concerning efforts to make social protection floors a national reality worldwide*, Provisional Record No.14, International Labour Conference, 101st Session, Geneva, 2012 (Geneva).

-. 2012c. Social Protection assessment based national dialogue: Towards a nationally defined social protection floor in Indonesia. (Jakarta).

- Joint Declaration from DFID, HelpAge International, Hope & Homes for Children, Institute of Development Studies, International Labour Organization, Overseas Development Institute, Save the Children UK, UNDP, UNICEP and the World Bank. 2009. *Advancing child-sensitive social protection*. (UNICEF).
- Merlin. 2012. Addressing maternal and child morbidity and mortality supporting emergency referrals evidence form Merlin's programme in Laputta.
- Ministry of Education. 2013. *Education system in Myanmar: Self-evaluation and future plans.* Available at: http://www.myanmar-education.edu.mm/dhel-2/education-system-inmyanmar/education-structure/. [25 Sep. 2014].
- Ministry of Health. 2013. *Health in Myanmar 2012*. Available at: http://www.searo.who.int/myanmar/documents/healthinmyanmar2012/en/. [18 Sep. 2014].

Ministry of Health. 2014. Strategic directions for universal health coverage Myanmar.

- Ministry of Labour, Employment and Social Security, Department of Labour. 2013. *Handbook on human resources development indicators 2010*. (Nay Pyi Taw).
- Ministry of National Planning and Economic Development with the support from Sida, UNICEF, and UNDP. 2011. Integrated household living conditions survey in Myanmar (IHLCS) (2009-2010: Poverty Profile). (Yangon, UNDP). Available at: www.mm.undp.org/content/dam/myanmar/docs/FA1MMRPovertyProfile_Eng.pdf. [18 Sep. 2014].
- Ministry of Social Welfare, Relief and Resettlement. 2009. Myanmar action plan on disaster risk
reduction (MAPDRR) 2009-2015. Available at:
http://www.preventionweb.net/files/18657_myanmaractionplanondisasterriskredu.pdf. [29 Oct.
2014].
- Nu, Khin May for Department of Social Welfare. 2014. *Early childhood care and development services*. Workshop on Social Protection and Youth Development. 24 25 July 2014. (Nay Pyi Taw, Ministry of Social Welfare, Relief and Resettlement).
- Organization of Economic Co-operation and Development (OECD). 2014. Social spending is falling in some countries, but in many others it remains at historically high levels. Social Expenditure Update (OECD, Paris). Available at: http://www.oecd.org/els/soc/OECD2014-Social-Expenditure-Update-Nov2014-8pages.pdf. [18 Sep. 2014].
- Schwarzer, H.; Tessier, L.; Gammage, S. 2014. Coordination institutionnelle et socles de protection sociale: Expériences en Amérique latine (Argentine, Brésil, Chili, Mexique, Uruguay), ESS Working Paper No. 040 (Geneva, ILO). Available at: http://stepdev.ilo.org/gimi/gess/RessourcePDF.action?ressource.ressourceId=43137. [18 Sep. 2014].
- Sphor, A.C. for Asian Development Bank (ADB). 2014. *The who, what, where, and why of education access in Myanmar: Answers from household survey data,* CESR Inter-team Sharing Session (Yangon).
- Teerawatthanon, Y.; Tritasavit, N. 2014. *Maternal and child health voucher scheme in Myanmar: Findings from mid-term review on behalf of MoH, WHO and HITAP team.* (Yangon, WHO).
- The World Bank. 2014. *Myanmar overview*. Available at: http://www.worldbank.org/en/country/myanmar/overview. [18 Sep. 2014].
- Tessier, L. et al. 2013. Social Protection Floors and gender equality: A brief overview, ESS Working
Paper no. 37 (Geneva, ILO). Available at: http://www.social-
protection.org/gimi/gess/RessourcePDF.action?ressource.ressourceId=39137 [18 Sep. 2014].
- United Nations Programme on HIV/AIDS (UNAIDS). 2014. Gender assessment of the national HIV response in Myanmar: Working towards a gender HIV sensitive response. (Yangon).
- -. Global AIDS response progress report Myanmar, National AIDS Programme. Available at: http://www.unaids.org/en/dataanalysis/knowyourresponse/countryprogressreports/2014countri es/MMR_narrative_report_2014.pdf [29 Oct. 2014].
- United Nations Department of Economic and Social Affairs (UN DESA). 2014. World population
prospects:The2012revision.Availableat:http://esa.un.org/unpd/wpp/unpp/panel_indicators.htm[18 Sep. 2014].
- United Nations Development Programme (UNDP), United Nations Programme on HIV/AIDS (UNAIDS), and Pyoe Pin Programme. 2014. *National HIV legal review report: Review of Myanmar's legal framework and its effectiveness on access to health and HIV services for people*

living with HIV and key affected people. Available at: http://www.mm.undp.org/content/dam/myanmar/docs/Publications/DemoGov/UNDP_MM_Nat ional_HIV_Review_report_web_2MB.pdf [29 Oct. 2014].

- United Nations Children's Fund (UNICEF). 2014. *Towards more child-focused social investments Snapshot of Social Sector Public Budget Allocations and Spending in Myanmar*. Available at: http://www.unicef.org/myanmar/Final_Budget_Allocations_and_Spending_in_Myanmar.pdf. [25 Sep. 2014].
- The World Bank. Forthcoming. *Myanmar social protection assessment*. Social Protection and Labor Global Practice. East Asia and the Pacific Region.
- World Health Organization (WHO). 2010. *Constraints to scaling up the health millennium development goals: Costing and financial gap analysis,* Background Document for the Taskforce on Innovative International Financing for Health Systems (Geneva). Available at: http://www.who.int/choice/publications/d_ScalingUp_MDGs_WHO_finalreport.pdf [18 Sep. 2014].
- World Health Organization. 2014. Global health observatory data repository: Myanmar statistics
summary
(2002-present).Available
at:
http://apps.who.int/gho/data/?theme=country&vid=14300 [18 Sep. 2014].
- Yi Ya, Swan for Department of Social Welfare. 2014. *Rehabilitation services for persons with disabilities,* Workshop on Social Protection and Youth Development, 24 25 July 2014. (Nay Pyi Taw).
- Technical and Strategy Group on AIDS. 2012. HIV estimates and projections: Asian epidemiological model, Myanmar 2010-2015.

Other consulted documents

Central Statistical Organization. 2012. Statistical yearbook 2011. (Nay Pyi Taw).

- Koehler, G.; Rabi, A. 2014. Upgrading social protection in Myanmar: A discussion piece. Available at: http://gabrielekoehler.net/Data/Sites/1/userfiles/myanmarsystemandcostingpaper4september2 014.pdf. [25 Sep. 2014].
- Technical and Strategy Group on AIDS. 2012. *HIV estimates and projections: Asian epidemiological model, Myanmar 2010-2015* (National AIDS Programme).

Appendix - Social protection floor (SPF) assessment matrix summary

The complete version of the matrix is available at:

http://www.social-protection.org/gimi/gess/ShowProject.action?id=2487 [20 October 2014].

				Heal	th			
Scheme	Legal framework	Overview	Operating actors	Coverage	Policy gaps	Implementa- tion issues	Recommendations	Scenarios
Social	Social	Contributory service, in-	Social	About 1.4% of	Legal	Inequity of	Objective: Reach universal	Scenario 1:
Security	Security	kind transfer, and cash	Security	the population	framework:	access: There	health coverage by 2030	Ensure supply
Medical	Act, 1954.	transfer. Social insurance.	Board,	(census data,	The	is inequity of		side readiness
Care	Social	Target population:	Ministry	2014).	Constitution of	quality of	H1: Ensure the improvement	through health
Scheme	Security	Organized private sector	of		the Union of	service	of medical facilities through	system
	Law and	workers and some groups	Labour,		Myanmar,	providers	health system strengthening	strengthening by
	Rules,	of civil servants (Ministry	Employm		2008, articles	across	(HSS) in line with the	progressively
	2012.	of Labour, Ministry of	ent and		22, 28, and	sectors	Strategic Direction for UHC	increasing public
		Industry, Ministry of	Social		367, and Public	(public/privat	(Ministry of Health, April	spending on
		Railways, among others).	Security.		Health Law,	e) and	2014):	health
		Planned developments:			1972,	geographical	- Reinforce human resources	infrastructure,
		Introduction of a			established the	locations.	for health and rethink their	facilities, human
		contributory voluntary			right to health	The unequal	allocation (between primary	resources to 4%
		scheme for informal			of the people	distribution	and secondary care).	of GDP.
		workers.			of Myanmar.	of health-	- Improve the procurement	
		Financing: Bipartite			The Social	care facilities	system to ensure availability	Scenario 2:
		contributions (employers			Security Law,	among rural	of drugs and medical supplies	Enforcing
		and workers).			2012,	and urban	and equitable distribution.	coverage of the
		Coverage: Over 710,000			established the	areas and	- Coordinate the public	Social Security
		workers in January 2014.			Social Security	across	facilities through enhanced	Medical Care
					Medical Care	regions	sector policy and planning	Scheme
					Scheme which	affects	(Ministry of Health facilities	(introduction of
Medical		Non-contributory service		About 1.2% of	covers public	people's	as well as SSB facilities, and	family-based
care for		and in-kind benefit.		the population	and private	access to	other ministries' facilities)	coverage and
military		Free medical care in all		(census data,	company	care.	with a view towards making	extension to
personnel		Ministry of Defence		2014).	workers in	Essential	available a comprehensive	government
and their		medical facilities for all			formal	health-care	and equitable range of	personnel).
families		military personnel and			employment.	services are	services.	
		their families.			This general	not available	-Define an essential health	Scenario 3: Social
Free health i	nterventions a	nd programmes under the N	linistry of He	alth	framework is	in some	package and size service	health protection
Note: A polic	y framework fo	or UHC and its various compo	nents is in de	velopment within	not yet	hard-to-	provision accordingly.	mechanism

				Heal	th			
Scheme	Legal framework	Overview	Operating actors	Coverage	Policy gaps	Implementa- tion issues	Recommendations	Scenarios
the Ministry o	of Health. Coor	dination mechanisms across	programmes	and ministries are	accompanied	reach areas.	- Enhance coordination	financing a
currently beir	ng strengthene	d (and could be more inclusiv	e of Ministrie	es which have	by a more	Information	across ministries and with	package worth
their own hea	alth facilities) a	nd focused on the supply side	e.		detailed legal	issues: There	CSOs.	30,000 kyats per
The existing p	olicy framewo	rk (Constitution of the Union	of Myanmar,	2008, articles 22,	corpus	is limited	- Reinforce the supervision of	person per year
28, and 367, a	and Public Hea	lth Law, 1972) established th	e right to hea	lth. Still, it	articulating	awareness	private facilities, which will	for the entire
remains quite	e generic and d	oes not yet provide details or	n clear entitle	ments in terms of	specific	on the	be necessary if the	population not
which popula	tion is entitled	to which package of service	by which heal	lth-care provider	entitlements to	various	government of Myanmar	covered by the
and with which	ch level of co-p	ayment, if any.			a package of	schemes.	wishes to include them in a	SSB medical care
Free		Non-contributory in-kind	Ministry		health-care	Currently	single pool of providers.	scheme
Medicine		benefit.	of Health.		services (which	there is a lack		(assuming SSB
Pro-		Target population: The			population is	of statistical	H2: Develop a health	covers workers
gramme;		entire population.			entitled to	evidence on	financing strategy, including	only as is
Free		Financing: General			which package	the exact	coordination mechanisms on	presently the
Institutional		government budget.			of service	scope of	both supply and demand	case). This would
Delivery;					offered by	potential	sides and financial protection	entail an
Free Care to					which health-	beneficiaries'	mechanisms for the	additional cost of
Children					care provider	lack of	progressive coverage of the	1.29% of GDP
under Five;					and with which	awareness.	whole population of	and 4.06% of
Free					level of co-	Affordability:	Myanmar.	government
Emergency					payment, if	In some		expenditures by
Operation					any).	schemes the	H3: Ensure that people are	2024.
(Hospital)		Non-contributory service	Supervise		Programmes	beneficiaries	protected against health	Scenario 4: Social
Trust Fund		and in-kind transfer.	d by the		under the	need to	expenditure outlays	health protection
		Target population: The	Ministry		Ministry of	advance the	(especially catastrophic	mechanism
		poor.	of Health.		Health are	funds. This	ones). The following steps	financing a
		Financing: When a new	Partly		scattered with	may lead to	could be developed: define	package worth
		facility is created, the	donor		an overall	situations	the package and population	30,000 kyats per
		Government contributes	and		focus is on	where one	that will be covered in line	person per year
		10,000 kyats per bed to a	communi		maternal and	may choose	with international standards;	for the poor and
		fund which is placed in an	ty		child health.	not to get	determine who will provide	15,000 kyats per
		account. The interest is	financed.		Target groups:	treatment	the services taking into	person per year

	Health										
Scheme	Legal framework	Overview	Operating actors	Coverage	Policy gaps	Implementa- tion issues	Recommendations	Scenarios			
		used to pay for some			The Social	since they	account the issue of inequity	for the rest of			
		procedures for the poor			Security	are unable to	of access (jointly by all	the population			
		and for maintenance of			Medical Care	afford it	ministries which run health	not covered by			
		the facility. Hospital			Scheme covers	upfront.	care facilities) and how the	SSB medical care			
		management committees			only formal	Monitoring	quality of the services will be	scheme. This			
		have to maintain this fund			sector workers	and	assured; define a purchaser -	would entail an			
		out of community			working in	evaluation:	provider framework; and	additional cost of			
		donations or other			companies	For many	provide a financing plan and	0.88% of GDP			
		donors.			with five	programmes,	decide on the level of	and 2.78% of			
Hospital		Non-contributory service,	Ministry		workers or	the number	financial protection.	government			
Equity Fund		cash transfer, and in-kind	of Health.		more and does	of actual	Define how the overall UHC	expenditures by			
		transfer.	Co-		not cover	beneficiaries	will integrate / be based on	2024.			
		Geographic targeting:	funded by		dependents.	is not yet	the current listed schemes on				
		Pilot in 20 townships for	GAVI		The military	monitored.	health, based on impact	Scenario 5: Social			
		the first 9 months and in	Alliance		and their	Enforcement	evaluations and financial	health protection			
		60 townships as of May	and		families benefit	: For the	feasibility for those	mechanism			
		2014. The target is to	MMCWA.		from free	Social	programmes. Special	financing a			
		reach 120 townships by			medical care in	Security	attention should be paid to	package worth			
		the end of 2014.			all Ministry of	Medical Care	eliminate overlap, ensure	54,000 kyats per			
		Financing: General			Defence	Scheme, not	geographical equity, and	person per year			
		government budget and			facilities. For	all formal	combine some elements in a	for the entire			
		GAVI.			the rest of the	companies	comprehensive manner (for	population not			
Maternal		Non-contributory in-cash	Ministry	0.015 % of the	population,	register their	example, the various	covered by the			
and Child		transfer.	of Health,	female	there is no	workers and	schemes related to maternal	SSB (assuming			
Health		Target population: Poor	with	population 15-45	consolidated	the ones that	and child health).	SSB covers			
Voucher		households. Pilot started	support	(UN DESA	package yet.	register them		workers only as			
Pilot		in 2013 in one township.	from	population	Service	tend to	H4: Detail the design of the	is presently the			
Scheme		Financing: General	WHO/GA	projections,	provision: For	under-	SSB Medical Care Scheme	case). This would			
		government budget and	VI	2014).	many	register.	with consideration given to	entail an			
		GAVI.	Alliance.		programmes,	Targeting: In	international standards	additional cost of			
Free	Myanmar	Non-contributory in-kind	Ministry	51% of the	the service or	cases where	(especially ILO Convention	2.25% of GDP			

				Heal	th			
Scheme	Legal framework	Overview	Operating actors	Coverage	Policy gaps	Implementa- tion issues	Recommendations	Scenarios
Medicine	National	transfer and service.	of Health.	target group is	benefit can	the	no. 102), including the same	and 7.08% of
Pro-gramme	Strategic	Target population:	Financed	covered.	only be	programmes	elements noted in	government
for	Plan and	People living with	by the		received in	are only	recommendation H3 and the	expenditures by
HIV/AIDS	Operation	HIV/AIDS eligible for ARV	Global		public health-	accessible to	possibility to include families	2024.
Patients	al Plan on	treatment.	Fund.		care facilities	the poor, it	in the coverage.	
	HIV and	Financing: General	Linked		managed by	was reported		Scenario 6:
	AIDS 2011-	government budget.	with		the Ministry of	challenging	H5: Ensure Ministry of	Coverage of
	2015		NGOs/CB		Health	to identify	Finance, Ministry of Labour,	transportation
			Os.		nationwide.	them.	Employment and Social	costs for referrals
Free	National	Non-contributory in-kind	Ministry		Currently for		Security, and Ministry of	of delivery and
National	Plan of	transfer and service.	of Health,		the Social		Health convene and develop	care for children
Nutrition	Action for	Target population:	National		Security		a system that will ensure	under 5 years old
Pro-	Food and	Children under 5 years old	Nutrition		Medical Care		financial protection for all	would entail an
grammes	Nutrition	and pregnant/lactating	Centre.		Scheme,		and be fiscally sustainable,	additional cost of
	(under	women.			service is only		including lessons learnt from	0.001% of GDP
	formulatio	Financing: General			available in		other countries.	and 0.004% of
	n)	government budget.			Social Security			government
Expanded		Non-contributory in-kind	Ministry	62% of	Board facilities		H6: Use the same essential	expenditures by
Pro-gramme		benefit.	of Health	newborns	or secondary		drugs list among MoH, SSB,	2024.
on Immuni-		Target Population:	with	received the	care public		and all other providers (at	
zation		Newborns. Pregnant	support	immunizations	facilities run by		least public ones), based on a	Scenario 7:
		women are immunized	from	through this	the Ministry of		cost analysis.	Scaling up the
		against tetanus.	GAVI,	programme (UN	Health upon			existing HIV/AIDS
		Financing: General	other	DESA Population	referral.		H7: Extend social health	comprehensive
		government budget.	donors,	Projections).	As yet,		protection to civil servants,	care and
		Immunization in	and CSOs.		agreements		which have been identified as	treatment
		Myanmar is also provided			with other		an easy population to register	programme
		by some non-government			health-care		and finance quickly.	would entail an
		programmes not listed			providers do			additional cost of
		here.			not exist.		H8: Apply more broadly the	0.04% of GDP
National		Non-contributory in-kind	Ministry	47% of malaria	Financing		existing policy framework for	and 0.12% of

				Heal	th			
Scheme	Legal framework	Overview	Operating actors	Coverage	Policy gaps	Implementa- tion issues	Recommendations	Scenarios
Malaria		benefit.	of Health	cases received	mechanism:		sexual and reproductive	government
Control Pro-		Target population:	with	treatment	Sustainability		health (under the strategic	expenditures by
gramme		Individuals diagnosed	support	(Myanmar	of funding for		plan on HIV/AIDS) and	2024.
		with malaria. Health	from	External	programmes is		address some gender-specific	
		centres at all levels are	donors.	evaluation of the	sometimes		issues (sex education	Scenario 8:
		able to test for malaria.		National Malaria	dependent on		programmes at school,	Scaling up the
		Financing: General		Control	external		legalisation and registration	existing HIV/AIDS
		government budget.		Programme,	sources, such		of sex workers, connection	comprehensive
				2012).	as the interest		with legislation on rape,	care and
National		Non-contributory in-kind	Ministry	77% of people	rate for the		among others).	treatment
Tubercu-		benefit.	of Health,	living with	(Hospital) Trust			programme as
losis Pro-		Target population:	financed	tuberculosis	Fund or on		H9: Ensure the enforcement	well as HIV
gramme		Individuals diagnosed	by Global	were assisted	donor funding		of the Myanmar National	testing and
		with tuberculosis.	Drug	through the	for the		Strategic Plan for HIV and	counselling
		Financing: General	Facility,	National	Hospital Equity		AIDS 2011-16 (NPS II) in	would entail an
		government budget.	Global	Tubercu-losis	Fund, which		connection with other	additional cost of
			Fund, and	Programme in	means that the		necessary anti-discrimination	0.10% of GDP
			donors.	2012 (Health in	benefit may		policies and ensure the	and 0.32% of
				Myanmar,	not be		availability of effective and	government
				Ministry of	sustainable.		affordable access to ARV	expenditures by
				Health, 2013).			drugs and regular health	2024.
							checks.	
							H10: Raise awareness on	
							existing programmes and	
							entitlements so that intended	
							beneficiaries can actually	
							claim and benefit from the	
							programmes.	

	Children										
Scheme	Legal framework	Overview	Operating actors	Coverage	Policy gaps	Implementa- tion issues	Recommendations	Scenarios			
Free Pre-	Early	Non-contributory	Ministry of	0.25% of	Legal framework	Effective	C1: Put in place a non-	Scenario 1:			
School and	Childhood	service.	Social	children aged	and entitlement:	coverage:	contributory cash	Conditional cash			
Day Care	Care and	Target population:	Welfare,	0 to 4 years	The right to social	For most	benefit or extend	transfer of 15,000			
Centres	Development	All children of	Relief and	covered	protection is not	programmes,	existing mechanisms	kyats per month to all			
	(ECCD) Law	preschool age.	Resettleme	(4,346,000	embedded in the	the coverage	(i.e. school stipend)	pregnant women in			
	was enacted	Financing: General	nt.	children, UN	Child Law, 1993.	is low and	directed to families	the last six months of			
	on 6	government		DESA	There is no specific	the	with children, with	pregnancy and to			
	February	budget		population	policy framework	necessary	special attention to	children until one year			
	2014. The			projections,	yet on alternative	human	poor and/or	old would entail an			
	ECCD Law is			2014).	care services as	resources are	vulnerable families	additional cost of			
	currently				part of the child	not available	(such as female-	0.20% of GDP and			
	being				protection policy.	to reach the	headed households,	0.64% of government			
	developed.				There is no	target	families with many	expenditures by 2024.			
Institutions for	Ministry of	Non-contributory	Ministry of	Consolidated	comprehensive	population.	children, among				
Orphans	Social	service.	Social	data on the	policy framework	Training	others).	Scenario 2:			
	Welfare,	Target population:	Welfare,	total number	for the protection	centres are		Conditional cash			
	Relief and	Orphans.	Relief and	of orphans in	of people living	not sufficient	C2: Ensure the	transfer of 15,000			
	Resettlement	Financing: General	Resettleme	Myanmar is	with disabilities	to respond to	deployment of an	kyats per month to all			
		government	nt.	not yet	yet in Myanmar	the needs of	integrated social	pregnant women in			
		budget.		available.	(under	children with	services system	the last six months of			
		Coverage: 1,420			formulation) and	disabilities.	composed of trained	pregnancy and to			
		orphans in 2013-			limited social	Negative	social workers acting	children until two			
		14.			protection	impacts:	in centres at the	years old would entail			
Free Training	"Developing	Non-contributory	Ministry of	0.18% of	provisions to	Evidence	township level,	an additional cost of			
Institutions for	Rights of	service.	Social	disabled	respond in a	shows that	allowing for effective	0.32% of GDP and			
People with	Persons with	Target population:	Welfare,	children (0-	comprehensive	residential	awareness raising,	1.00% of government			
Disabilities	Disabilities"	Children with	Relief and	14) attend	way to their	care can have	identification, needs	expenditures by 2024.			
	Law currently	physical	Resettleme	institutions/	needs.	some	assessment, and				
	being	disabilities,	nt.	centres. This	Primary education	negative	referral of families.	Scenario 3: Universal			
	drafted.	hearing		is based on a	is not compulsory,	impacts (e.g.		child allowance of			
		disabilities, and		2.32%	hence there are	7 times more	C3: Establish an				

				Ch	ildren			
Scheme	Legal framework	Overview	Operating actors	Coverage	Policy gaps	Implementa- tion issues	Recommendations	Scenarios
		visually impaired. Financing: General government budget.		national disability prevalence (Bawi, 2012).	many dropouts and the benefit does not reach households with children who do	exposure to violence) and may not be recommende d from a	unconditional grant/cash transfer for all families of children with disabilities and ensure their free	8,000 kyats per child per month for all children aged 0-5 years would entail an additional cost of
Support to Compul-sory Primary Education	Basic Education Law under formulation.	Non-contributory cash benefit. Target population: All primary school pupils. Financing: General government budget	Ministry of Education.	100% of primary school students are covered (5,214,150 primary school students, Ministry of Education website, 2014).	not attend school. The current benefit level of support to compulsory education is low compared to school-related costs (uniforms, for example). Currently, the Social Security Family Benefit	social protection perspective. Identification and referral: Currently there is an absence of integrated social services allowing for effective	access to related health and rehabilitation services. C4 : Enforce free primary education while addressing education-related costs and opportunity costs. C5 : Ensure access to appropriate social	0.35% of GDP and 1.10% of government expenditures by 2024. Scenario 4 : Universal child allowance of 8,000 kyats per child per month for all children aged 0-15 years would entail an additional cost of 0.98% of GDP and 3.09% of government
National School Stipends Pro- gramme		Non-contributory cash benefit. Target population: Primary, middle, and high school students with priority given to orphans or students from single-headed households. Financing: General government	Ministry of Education, with technical and loan support from the World Bank.	0.13% of the primary, middle, and high school students covered (8,517,648 student's total, Ministry of Education website, 2014).	Scheme is limited to poor families of workers working in a company with five or more workers. Scope: The training institutions for children with disabilities are not sufficient to respond in a	awareness raising, identification , needs assessments, and referral of families. Risk : For the National School Stipends Programme there is a risk	protection in the framework of the reduction of child labour (in line with the Government of Myanmar's ratification of the ILO C182 in December 2013) and the rehabilitation of child soldiers. C6 : Reinforce the linkages between child	expenditures by 2024. Scenario 5 Scale-up of the National School Stipends Programme to all poor children in school would entail an additional cost of 0.15% of GDP and 0.46% of government expenditures by 2024. Scenario 6: Scale-up of

				Cł	ildren			
Scheme	Legal framework	Overview	Operating actors	Coverage	Policy gaps	Implementa- tion issues	Recommendations	Scenarios
Social Security Family Benefit Scheme	Social Security Law and Rules, 2012.	budget with loan support from the World Bank. Contributory cash transfer. Target population: Low- income families with children (when earning less than a defined threshold), where a member is working in a company with 5 or more workers affiliated to social security. Financing:	Social Security Board, Ministry of Labour, Employmen t and Social Security.		comprehensive way to the needs of children with disabilities (i.e. access to health care, rehabilitation services, and livelihood of the household). The National School Stipends Programme primarily covers only orphans and single-headed household students effectively attending school. Benefit level :	for exclusion errors linked to targeting. The Social Security Family Benefit Scheme is not yet implemented	protection and social protection measures directed at children/families with children. C7 : Identify transitional measures from residential to alternative care. C8 : Enforce the National Action Plan for Food and Nutrition and ensure its integration and coordination with an Early Childhood Care and Development (ECCD) policy	the National School Stipends Programme to all children in school would entail an additional cost of 0.43% of GDP and 1.35% of government expenditures by 2024. Scenario 7 : School feeding in all schools would entail an additional cost of 0.55% of GDP and 1.72% of government expenditures by 2024. Scenario 8 : Unconditional cash transfer of 16,000
Infrastructure under Ministry of Education	Middle School Total number (Ministry of Ec	Bipartite contributions (employers and workers). of schools: 40,992: 35, s, and 2,351 High Scho of teachers: 273,516 in fucation, 2013). every 29.98 students in	ols in 2011-12. n 2011-12.		There are many induced costs and opportunity costs even though primary education is free, which negatively affects school dropout rates and child labour.		framework and other social protection programmes directed at families. C9 : Put in place a nutrition sensitive social protection programme (stand alone or not) to prevent malnutrition	kyats per child per month for all families with children with disabilities aged 0-18 years would entail an additional cost of 0.06% of GDP and 0.18% of government expenditures by 2024.

				Chi	ldren			
Scheme	Legal framework	Overview	Operating actors	Coverage	Policy gaps	Implementa- tion issues	Recommendations	Scenarios
	School attenda	nce rates (ADB, CESR,	2014):				in the first 1,000 days	
	88.8% in prima	ry school.					of the newborn.	
	82.1% in middle	e school.						
	57.1% in high s	chool.						
Infrastructure	Establishments	in 2009-10 (Departm	ent of Labour,	2013):				
under the	Training Schoo	I for Boys: 7 schools w	vith 1,049 boys					
Ministry of	Training Schoo	I for Girls: 2 schools w	ith 366 girls.					
Social Welfare,	0.015% of prim	ary and middle schoo	l aged children	attended				
Relief and	training schools	s in 2010 (based on UI	N DESA popula	tion				
Resettlement	projections, 20	14).						

					Active Age			
Scheme	Legal framework	Overview	Operating actors	Coverage	Policy gaps	Implement ation issues	Recommendations	Scenarios
Govern- ment employe es Invalidity and work injury	Constitution of the Union of Myanmar, 2008, Article 26b; Civil Service Law (chapter	Non- contributory cash transfer. Target population: Civil servants, military	Pension Departmen t, Ministry of Finance.	2.65% of the active age population (aged 15- 59 years) is covered by	Beneficiaries: The programmes for Government employees are limited to civil servants, military personnel, and political personnel.	Implement ation: The old age, disability, survivor's, unemploy ment, and	A1: Address the needs of rural economy workers (underemployment, seasonal unemployment, lack of access to credit, subsidies, among other needs) who are excluded	Scenario 1: A public employment programme with 100 days of work in all rural areas for ages 16-64, at 3,000 kyats per day (70 per cent of minimum
pension, survivor' s pension, compen- sation pension, and old- age pension	12, section7) and Rules, 2013; Political Pension Law (amending the Political Pension Law, 09/94, 07/00 and 02/01) and Rules.	personnel, and defence personnel. Financing: General government budget.		the scheme (population data from UN DESA population projections , 2014).	Benefit level: For most programmes, provision for regular updates of the benefit levels are not yet included (in relation to the evolution of wages, inflation, and other economic conditions) which jeopardizes the income security of beneficiaries	housing schemes are not yet implement ed. Enforceme nt: Not all formal companies register their	from other schemes. Make sure that this is coordinated with free access to basic social services (especially health and education). A2: Formulate a coherent policy framework in regards to professional and vocational training	wage when implemented) would entail an additional cost of 1.18% of GDP and 3.70% of government expenditures by 2024. Scenario 2: A public employment programme with 60
Govern- ment employe es Medical care, disability and survivor'	Families of Disabled or Deceased Soldiers Supporting Act, 2012.	Non- contributory cash transfers. Target population : Disabled soldiers and families of deceased	Ministry of Defence.		in the long run. There are no minimum levels of benefit guaranteed and the benefits can be quite low (i.e. in percentage of the wage while no minimum wage is currently enforced).	workers and the ones that register them tend to under- register. For Workmen's	(scattered programmes). Extend the provision of vocational training; link vocational training with grants/endowments to ensure access; and extend free vocational training for all disabled persons.	days of work at 3,000 kyats per day in all rural areas for the population aged 16-64 years would entail an additional cost of 0.71% of GDP and 2.22% of government expenditures by 2024.
s pension,		soldiers. Financing:			Coverage : The new Social Security Law,	Compensat ion, there is	A3 : Extend maternity protection (legislation on	Scenario 3: A public

					Active Age			
Scheme	Legal framework	Overview	Operating actors	Coverage	Policy gaps	Implement ation issues	Recommendations	Scenarios
and old-		General			2012, opens the	little	maternity leave,	employment
age		government			affiliation to the informal	awareness	enforcement of the law)	programme with 60
pension		budget.			economy on a voluntary	among	and address the needs of	days of work at 3,000
<u>Workers</u>	Social	Contributory	Social		basis and only formal	workers on	informal sector workers	kyats per day in the dry
<u>of public</u>	Security Act,	in-cash	Security		workers in companies of	their	on maternity (i.e.	zone for the population
<u>and</u>	1954;	transfers.	Board,		five or more workers are	entitlement	maternity allowance for	aged 16-64 years would
<u>private</u>	Social	Target	Ministry of		legally covered by the	to	all).	entail an additional cost
<u>formal</u>	Security Law	population:	Labour,		law.	compensati		of 0.33% of GDP and
<u>enterpris</u>	and rules,	Formal	Employme		There is an absence of	on.	A4: Extend social	1.05% of government
<u>es</u> medic	2012.	workers in	nt and		policy framework for	Enforceme	protection to all disabled	expenditures by 2024.
al care,		companies	Social		people moving back and	nt can be	persons in the active age	
sickness,		with 5 workers	Security.		forth between formal	difficult	group and not only to the	Scenario 4: A public
maternit		or more.			and informal sectors or	and	people covered under the	employment
у,		Financing:			public and private	cumberso	Social Security Law, 2012.	programme with 60
paternity		Bipartite			sectors.	me for the	Think about a universal	days of work at 3,000
, work		contributions			Provisions for social	workers.	allowance for people living	kyats per day in all rural
injury,		(employers			security and portability	Awareness:	with disabilities and	areas for the population
and		and workers).			of benefits are not	Informatio	include corresponding	aged 16-64 years with
funeral		<u>For work</u>			included in the law	n on	entitlements in the	Technical Vocational
grant		<u>injury:</u>			relating to overseas	workers'	national policy framework	Educational Training
		Employer's			employment (scope:	entitlement	on disability that is being	(TVET) every year for
		liability.			documented	s is low.	drafted.	five days would entail
Workers	The	Financial	Employers		international migrant	Benefit		an additional cost of
in the	Workmen's	compensation	and		workers).	delivery:	A5: Formulate a policy	1.06% of GDP and
Informal	Compensatio	in case of	Ministry of		Benefits: The fact that	Some cases	framework for existing	3.32% of government
Economy	n Act, 1923,	occupational	Labour,		workers and employers	go through	public employment	expenditures by 2024.
Populati	and Rules,	disease or	Employme		can retrieve their	the central	programmes run by	expenditures by 2024.
on	1924.	work injury	nt and		contributions at any	administrat	development partners and	Scenario 5: A public
Work	Amendment	resulting in	Social		time and in lump sum	ion in Nay	NGOs and envisage a	employment
injury	to the	disability or	Security.		under the new Social	Pyi Taw,	national public works	programme with 40
benefits	Workmen's	death of the			Security Law, 2012, does	which can	programme as a tool	

					Active Age			
Scheme	Legal framework	Overview	Operating actors	Coverage	Policy gaps	Implement ation issues	Recommendations	Scenarios
	Compensatio	worker.			not guarantee income	cause long	against	days of work at 3,000
	n Act, 2005.	Target			security in case of old	delays in	underemployment,	kyats per day in all rural
		population:			age, disability, or	the receipt	especially in rural and	areas for the population
		Wage workers			unemployment.	of benefits	isolated areas.	aged 16-64 years would
		(companies			Compensation: The	(under		entail an additional cost
		not covered by			lump sum workmen's	reform).	A6: Develop	of 0.47% of GDP and
		SSB) with the			compensation cannot	Compensat	unemployment protection	1.48% of government
		exception of			guarantee income	ion level:	and extend employment	expenditures by 2024.
		the			security of	Workmen's	placement services to	
		agricultural			disabled/deceased	Compensat	make them accessible to	Scenario 6: A public
		sector.			workers and their	ion benefits	all jobseekers (both in the	employment
		Financing:			household in the long	are low	formal and informal	programme with 40
		Paid entirely			run.	since	economy).	days of work at 3,000
		by the			Financial management:	wages are		kyats per day in the dry
		employer			Guidelines for financial	quite low.	A7: Review the level of	zone for the population
		(employer's			management provided	Effective	compensation for work	aged 16-64 years would
		liability).			by the Social Security	Coverage:	injury under the	entail an additional cost
Workers		Non-	Ministry of		Law and rules, 2012,	The	Workmen's Compensation	of 0.23% of GDP and
in the		contributory	Social		does not guarantee	Disabled	Act because it is too low;	0.74% of government
Informal		in-kind	Welfare,		sustainability of the	and	enforce the new Social	expenditures by 2024.
Economy		transfer.	Relief and		system (regular actuarial	Deceased	Security Law work injury	
Populati		Target	Resettleme		valuation, investment	Soldiers	scheme in all concerned	Scenario 7: Maternity
on		population:	nt.		policy, among other	Benefits	companies.	allowance of 1,000
Welfare		People living			issues).	and		kyats per day for three
		with leprosy.			Legal framework and	Employee	A8: Apply the same social	months for women in
		Financing:			entitlement:	Skill	security scheme for civil	the informal economy
		General			Many programmes are	Developme	servants and formal	(90,000 kyats total)
		government			not embedded within	nt Fund	private sector workers.	would entail an
		budget.			law as an individual	have not		additional cost of 0.08%
		Coverage: 76			entitlement.	yet been	A9: Raise awareness on	of GDP and 0.24% of
		beneficiaries in			Families of Disabled or	implement	workers' rights to social	government

					Active Age			
Scheme	Legal framework	Overview	Operating actors	Coverage	Policy gaps	Implement ation issues	Recommendations	Scenarios
		budget year 2013-14.			Deceased Soldiers Supporting Act, 2012,	ed. TVET	security schemes.	expenditures by 2024.
Workers in the Informal Economy Populati on Free training institu- tions		Non- contributory service. Target population : People with hearing disabilities. Financing: General government budget. Coverage: 141	Ministry of Social Welfare, Relief and Resettleme nt.		specifies that only soldiers with good behaviour can benefit in case of disability or death. The Amendment to the Workmen's Compensation Act, 2005, changed the maximum compensation amount but the new amounts are unclear. Compensation levels are	centres are limited compared to demand in Myanmar, and many are accessible only to people with degrees (e.g. high	A10: Raise awareness on the existence of the voluntary social security scheme for informal workers. Make this scheme effective by putting in place an easy registration mechanism and discussing further the financing for workers who cannot pay both worker and employer contributions themselves.	Scenario 8: Maternity allowance of 2,000 kyats per day for three months for women in the informal economy (180,000 kyats total) would entail an additional cost of 0.15% of GDP and 0.48% of government expenditures by 2024.
		adults in 2009- 10.			low. The articulations with	school exam)	A11: Review the labour	Scenario 9: Universal allowance for people
Rural Develop- ment Strategic Frame- work, 2014.	Rural Developmen t Strategic Framework, 2014.	Different tactics include conditional cash transfers or seasonal jobs for food or wages. The Department of Rural Development	Ministry of Fisheries, Livestock and Rural Developme nt.		Social Security Law, 2012, and the new Organizational Health and Safety at work law are unclear at the moment. For the framework for creating rural works for poverty reduction, the ideas for conditional cash transfers and	which limits their scope.	laws and ensure a coherent legal framework (some laws are outdated and others overlap). Enforce legislation on minimum wage and non- discrimination (in particular, persons with disabilities, persons living with HIV/AIDS, internal migrant workers, among	living with disabilities of 40,000 kyats per month (aged 18-64 years) would entail an additional cost of 0.39% of GDP and 1.23% of government expenditures by 2024. Scenario 10: Universal
		is currently implementing the village			seasonal job opportunities need to be further designed to		others). The labour laws need to be reviewed and amended for more	allowance for people living with disabilities of 40,000 kyats per month

				Active Age			
Scheme Legal framewo	Overview	Operating actors	Coverage	Policy gaps	Implement ation issues	Recommendations	Scenarios
Employe e Skill and S Develop- Developm ment t Law, 201 Fund	kill contributory en service.	Employers Ministry of Labour, Employme nt and Social security.		become proper programmes with specific entitlements. An employment guarantee scheme for public works is also mentioned in the Framework for Economic and Social Reforms, policy priorities 2012- 2015. There is a lack of clear scope of the entitled workers (access for informal economy workers or young people with little work experience is not guaranteed) for the Employee Skill Development Fund. Access to training for jobseekers is not guaranteed. Procedure : The procedure for the Workmen's compensation can be complex for the worker.		 coherence. There is a need to align legislation and the definition of "employer" in order to have a clear understanding of who is covered by which law. This could be developed through a consultative process. A12: Articulate all the policies at the state and regional level in line with the decentralization process. A13: Include social protection issues in the policy framework on overseas migrants (such as the Law Relating to Overseas Employment, 1999), addressing in particular portability of benefits and repatriation. 	(aged 18-64 years) who are poor is not costed. Scenario 11: Universal allowance for people living with disabilities of 30,000 kyats per month (aged 18-64 years) would entail an additional cost of 0.29% of GDP and 0.92% of government expenditures by 2024. Scenario 12: Universal allowance for people living with disabilities of 30,000 kyats per month (aged 18-64 years) who are poor is not costed.

					Old Age			
Scheme	Legal framework	Overview	Operating actors	Coverage	Policy gaps	Implemen- tation issues	Recommendations	Scenarios
Civil Servant Pension Scheme, Political Pension Scheme	Constitution of the Union of Myanmar, 2008, article 26b; Civil Service Law (chapter 12, section7) and Rules, 2013; Political Pension Law (amending the Political Pension Law, 09/94, 07/00 and 02/01) and Rules.	Non-contributory cash transfer. Target population: Civil servants, military personnel, and defence personnel. Financing: General government budget.	Pension Departmen t, Ministry of Finance.	9.5% of the population 55 years old and over (based on UN DESA population projections, 2014) with possible double counting for some civil servants who were also military	Legal framework and entitlement: Most programmes are not yet embedded within law and do not constitute an entitlement to this type of service. Medical care is not provided in the Home Care Programme. Financing/target population: The Social Security Old-Age Pension	coverage : There is limited availability of services in some	Objective: All residents in old age who are vulnerable in terms of income security, health, DRR, social care, among other areas enjoy a secure life with dignity. Main recommendation: Put in place a social pension scheme in order to guarantee a minimum set of transfers to older	Scenario 1: Universal social pension of 30,000 kyats per month for people 70 years old and over would entail an additional cost of 0.82% of GDP and 2.57% of government expenditures by 2024. Scenario 2: Universal social pension of 25,000 kyats per month for people 65 years old and over would entail an additional cost of 1.22% of GDP and 3.58% of government expenditure by 2024. Scenario 3: Universal social pension of 30,000 kyats per
Voluntar		Non-contributory	Ministry of	personnel in their working lives. 0.05% of	Scheme voluntary scheme seems truly expensive for workers in	governance mechanism than a specific social	people who are not covered by other schemes. O 1: Put in place a	month for people 65 years old and over, would entail an additional cost of 1.47% of GDF and 4.62% of government expenditures by 2024.
y Homes for the Elderly		service. Target population: The elderly.	Social Welfare, Relief and	the population 60 years	small businesses and the informal economy (who	protection benefit. Service	social pension scheme.	Scenario 4: Social pension of

					Old Age			
Scheme	Legal framework	Overview	Operating actors	Coverage	Policy gaps	Implemen- tation issues	Recommendations	Scenarios
Older People's Self-Help Groups (OPSHG)- led social protectio n		Financing: General government budget. Non-contributory cash and in-kind community transfers Geographical targeting: 93 OPSHGs in Ayeyarwaddy, Mon, Kayin, Yangon, and Mandalay. Financing: Co- funded by the government budget and HelpAge International.	Resettleme nt. Supervised by Ministry of Social Welfare, Relief and Resettleme nt, with technical and financial support from HelpAge Internation al.	old and over covered (4,880,000 elderly, based on UN DESA, population projections, 2014). 0.10% of the population 60 years old and over covered (4,880,000 elderly, based on UN DESA population projections, 2014).	pay both their contribution and the employers' contribution). Beneficiaries : The Civil Servant Pension Scheme, Military pension scheme, and Political Pension Scheme are limited to the respective populations. Benefit package : For the Social Security Old-age Pension Scheme, the possibility to get a lump sum instead of a periodic cash benefit does not guarantee income security	quality: Home care is not delivered by professiona Is, which may hinder the quality of service if proper training is not provided or dependenc y necessitate s higher levels of care. The Social Security Old-age Pension Scheme is	 O2: Enforce the existing social security provisions for private formal sector workers. O3: Ensure the sustainability of funding for existing schemes (including actuarial valuations for the contributory benefits and financial projections based on demographic evolutions for non-contributory schemes). O4: Envisage a common system or, at a minimum, a compatible 	25,000 kyats per month for people 70 years old and over who are poor would entail an additional cost of 0.14% of GDP and 0.44% of government expenditures by 2024. Scenario 5 : Social pension of 25,000 kyats per month for poor people 65 years old and over would entail an additional cost of 0.25% of GDP and 0.79% of government expenditures by 2024. Scenario 6 : Universal social pension scheme for people 65 years old and over with benefit levels depending on age: 20,000 kyats per month for aged 65-69 years, 25,000 kyats per month for aged 70-74 years, 30,000 kyats per month for aged 75-79 years, 35,000 kyats per month for aged 80-84 years, and 40,000 kyats per month for aged 85 years and
Village Develop- ment Committ		Non-contributory community transfer (cash and in-kind). Target population:	Supervised by Ministry of Social Welfare,	0.11% of the population 60 years	for the beneficiaries in the long run. For both pension	not yet implement ed.	system between the civil servant pension scheme and the SSB future	above. This scheme would entail an additional cost of 1.32% of GDP and 4.14% of government expenditures by

					Old Age			
Scheme	Legal framework	Overview	Operating actors	Coverage	Policy gaps	Implemen- tation issues	Recommendations	Scenarios
ee		all individuals in the village with particular interest in the vulnerable. Financing: Co- funded by the general government budget and HelpAge International.	Relief and Resettleme nt with technical and financial support from HelpAge Internation al.	old and over covered (4,880,000 elderly, based on UN DESA population projections, 2014).	schemes, there is no clear provision for regular adjustments of the benefit level in relation to the evolution of wages, inflation, or other economic		pension scheme. O5 : Establish a coordination mechanism on social protection for older persons in order to coordinate the various pension schemes and long-	2024. Scenario 5: Social pension of 25,000 kyats per month for poor people 65 years old and over would entail an additional cost of 0.25% of GDP and 0.79% of government expenditures by 2024. Scenario 6: Universal social
Home Care Pro- gramme		Non-contributory service. Target population: Dependent older people. Financing: The scheme is co-funded by the general government budget and HelpAge International, World Vision, Global Vision, Young Women's Christian Association, Young Men's Christian Association, and MMCWA.	Supervised by Ministry of Social Welfare, Relief and Resettleme nt, with technical and financial support from NGOs.		benchmarks, which jeopardizes the income security of beneficiaries in the long run. There is no guaranteed minimum level of benefit or clear target replacement rate as yet. Portability: For both pension schemes, there is no portability of benefits for		term care schemes (if any) in the country, monitor the progression of the coverage of elderly people in Myanmar, and address the issue of ageing. O6 : Establish a mechanism for long-term care.	pension scheme for people 65 years old and over with benefit levels depending on age: 20,000 kyats per month for aged 65-69 years, 25,000 kyats per month for aged 70-74 years, 30,000 kyats per month for aged 75-79 years, 35,000 kyats per month for aged 80-84 years, and 40,000 kyats per month for aged 85 years and above. This scheme would entail an additional cost of 1.32% of GDP and 4.14% of government expenditures by 2024. Scenario 7 : Scale-up of the

					Old Age			
Scheme	Legal framework	Overview	Operating actors	Coverage	Policy gaps	Implemen- tation issues	Recommendations	Scenarios
Social Security Old Age Pension Scheme	Social Security Law and rules, 2012.	Contributory in-cash transfer. Target population: Workers of companies with 5 or more workers. The scheme will cover workers who have reached pensionable age of 60 years old, have contributed for at least 12 months, and were registered. Financing: Bipartite contributions (employers and workers).	Social Security Board, Ministry of Labour, Employme nt and Social Security.	Not yet implement ed.	workers moving between the private and public sector during their working life and for overseas migrant workers.			home care programme would entail an additional cost of 0.04% of GDP and 0.14% of government expenditures by 2024. Scenario 8: Additional pension for older persons living with disabilities (65 years old and over) and all dependent older persons (80 years old and over) of 20,000 kyats per month would entail an additional cost of 0.13% of GDP and 0.40% of government expenditures by 2024. Scenario 9: Additional pension for older persons living with disabilities (65 years old and over) and all dependent older persons (80 years old and over) of 30,000 kyats per month would entail an additional cost of 0.21% of GDP and 0.65% of government expenditures by 2024.